

Fits the following models: Acer Ed322QR

#### WARNING!

- To avoid danger of suffocation, keep these parts away from babies and children.
- Be aware of the sharp edges of the product.
- Check carefully to make sure that there are no missing or defective parts. Improper installation may cause problems.
- Do not hang something heavy on this product, which may exceed the weight capacity.
- Do not use this product for any other purpose that is not specified in this manual.

## PACKAGE CONTENTS

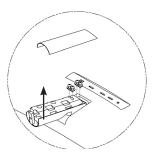


A (x1) Adapter Bracket



B (x4) M4 x12mm Screws

#### ASSEMBLY STEPS

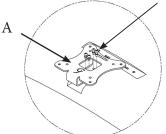


## STEP 1

Open the support stand cover, then use your screwdriver to uninstall the factory screws

## STEP 2

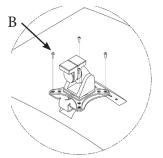
Remove the support stand from the monitor



original stand's screws

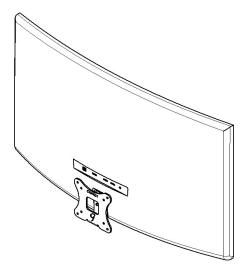
## STEP 3

Then install A with the original stand's screws



# STEP 4

Mount adapter to your arm with B



Please leave us a review if you like our products. Please feel free to contact us if you have any question.



https://gladiatorjoe.com/



US: +1 954 271 6612 CDN & International: +1 514 494 1348



info@gladiatorjoe.com