

Fits the following models: Samsung CF791

### WARNING!

- To avoid danger of suffocation, keep these parts away from babies and children.
- Be aware of the sharp edges of the product.
- Check carefully to make sure that there are no missing or defective parts. Improper installation may cause problems.
- Do not hang something heavy on this product, which may exceed the weight capacity.
- Do not use this product for any other purpose that is not specified in this manual.

## PACKAGE CONTENTS



A (x1) Adapter Bracket



B (x1) GJ142 Plastic



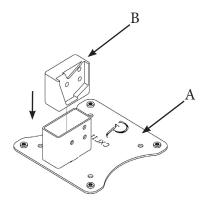
C (x4) M4 x 12mm Panhead Screw

#### ASSEMBLY STEPS



### STEP 1

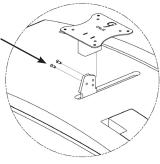
Remove the stand from the monitor, and keep the screws.



# **STEP 2**

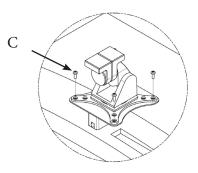
Fit the plastic B to the Adapter Bracket A.



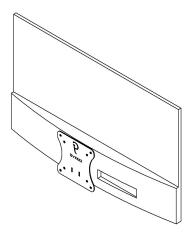


### STEP 3

Use Original Screws to install adapter on the monitor from left side



**STEP 4** Mount adapter to your arm with C



Please leave us a review if you like our products. Please feel free to contact us if you have any question.



https://gladiatorjoe.com/



US: +1 954 271 6612 CDN & International: +1 514 494 1348



info@gladiatorjoe.com