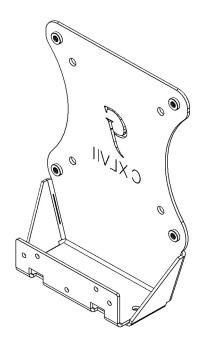
GJ0A0147

VESA MOUNT ADAPTER



GLADIATOR JOE



*Please note: This adapter works for a variety of computer monitors. The images are a representation and may slightly differ from the actual monitor. The assembly process is the same

Fits the following models: Lenovo L27q-20

WARNING!

- To avoid danger of suffocation, keep these parts away from babies and children.
- Be aware of the sharp edges of the product.
- Check carefully to make sure that there are no missing or defective parts. Improper installation may cause problems.
- Do not hang something heavy on this product, which may exceed the weight capacity.
- Do not use this product for any other purpose that is not specified in this manual.

PACKAGE CONTENTS



A (x1) Adapter Bracket



B (x4) M4 x12mm Screws

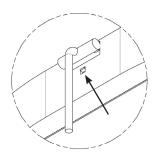


C (x5) M3 x 12mm Screw



D (x5) M3 Hex Nut

REMOVE ORIGINAL STAND



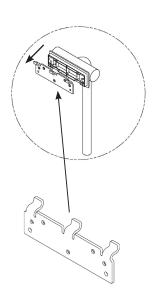
STEP 1

Remove the original base, then push this button to remove the original stand



STEP 2

Use your screwdriver to uninstall all factory screws



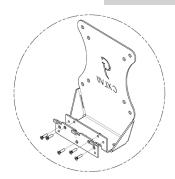
STEP 3

Take off the original metal piece from the stand

Keep this metal for the next step

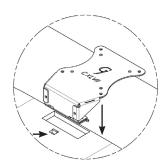
GJ0A0147 Gladiator Joe Inc.

ASSEMBLY STEPS



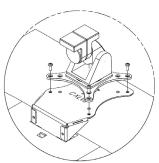
STEP 1

Install original metal piece on your adapter with C(x5) and D(x5)



STEP 2

Push the lock botton to install adapter on your monitor



STEP 3

Mount adapter to your arm with B (x4)



https://gladiatorjoe.com/



US: +1 954 271 6612 CDN & International: +1 514 494 1348



info@gladiatorjoe.com