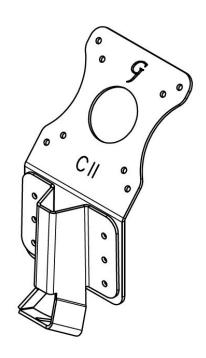
GJ0A0102

VESA MOUNT ADAPTER

Design Patent Pending



GLADIATOR JOE



Fits the following models: Sumsung CF397,

GJ0A0102 Gladiator Joe Inc.

WARNING!

• To avoid danger of suffocation, keep these parts away from babies and children.

- Be aware of the sharp edges of the product.
- Check carefully to make sure that there are no missing or defective parts. Improper installation may cause problems.
- Do not hang something heavy on this product, which may exceed the weight capacity.
- Do not use this product for any other purpose that is not specified in this manual.

PACKAGE CONTENTS



A (x1) Adapter Bracket



B (x1) Adapter Plate



C (x12) M4 Panhead Screw



D (x12) Washer

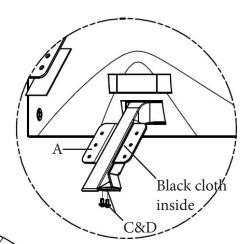
Black cloth x2

ASSEMBLY STEPS

Step 1

Put one black cloth in between the stand and the bracket to reduce friction

Then Screw from the bottom with C (x2) & D (x2)



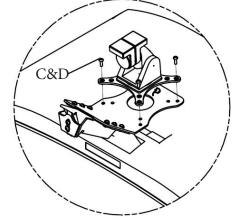
C&D Black cloth

Step 2

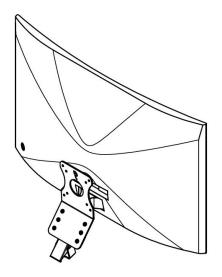
Put the other cloth on the upper side of the stand, Then screw the bracket on to it with C (x6) & D (x6)

Step 3

Mount adapter to the arm with C(x4)& D(x4)



GJ0A0102 Gladiator Joe Inc.



Please leave us a review if you like our products.

Please feel free to contact us if you have any question.



https://gladiatorjoe.com/



US: +1 954 271 6612 CDN & International: +1 514 494 1348



in fo@gladiatorjoe.com