

Fits the following models:

Lenovo IdeaCentre AIO 3 24ALC6

WARNING!

- To avoid danger of suffocation, keep these parts away from babies and children.
- Be aware of the sharp edges of the product.
- Check carefully to make sure that there are no missing or defective parts. Improper installation may cause problems.
- Do not hang something heavy on this product, which may exceed the weight capacity.
- Do not use this product for any other purpose that is not specified in this manual.

PACKAGE CONTENTS



A (x1) Adapter Bracket



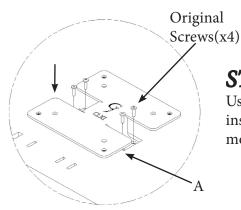
B (x4) M4 x 12mm Panhead Screw

ASSEMBLY STEPS



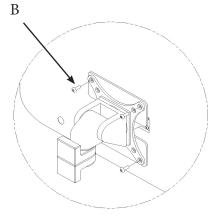
STEP 1

Remove the stand from the monitor, and keep the screws.



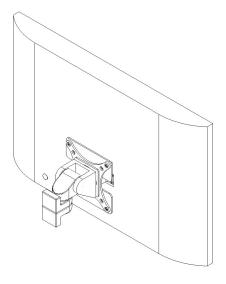
STEP 2

Use Original Screws to install adapter on the monitor



STEP 3

Mount adapter to your arm with B(x4)



Please leave us a review if you like our products. Please feel free to contact us if you have any question.



https://gladiatorjoe.com/



US: +1 888 331 0330 CDN & International: +1 514 494 1348



admin@gladiatorjoe.com

4