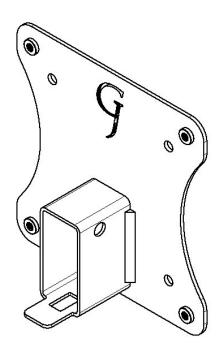
# GJ0A0160

## VESA MOUNT ADAPTER



GLADIATOR JOE



Fits the following models: HP ProOne and EliteOne

#### **WARNING!**

- To avoid danger of suffocation, keep these parts away from babies and children.
- Be aware of the sharp edges of the product.
- Check carefully to make sure that there are no missing or defective parts. Improper installation may cause problems.
- Do not hang something heavy on this product, which may exceed the weight capacity.
- Do not use this product for any other purpose that is not specified in this manual.

#### PACKAGE CONTENTS



A (x1) Adapter Bracket



E (x1) M4 Washer



B (x1) GJ160 Plastic



F (x1) M4 x 30mm Panhead Screw



C (x2) M4 x 25mm Panhead Screw



G (x4) M4 x 12mm Panhead Screw

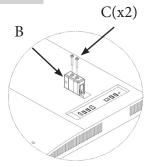


D (x1) M4 Rivet

### ASSEMBLY STEPS



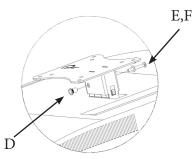
**STEP 1**Remove the original monitor stand



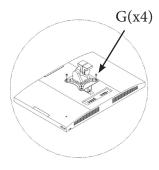
**STEP 2**Fix the plastic B to the monitor with C(x2)



**STEP 3**Install the adapter to the monitor until hear "click"

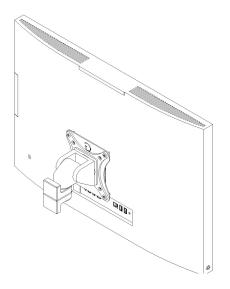


**STEP 4**Use C, F&D to install the adapter on the monitor from both side



**STEP 5**Mount the adapter to your arm with G(x4)

GJ0A0160 Gladiator Joe Inc.



Please leave us a review if you like our products.

Please feel free to contact us if you have any question.



https://gladiatorjoe.com/



US: +1 954 271 6612 CDN & International: +1 514 494 1348



admin@gladiatorjoe.com