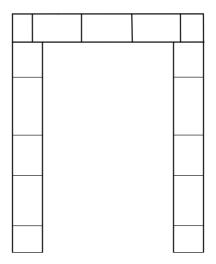
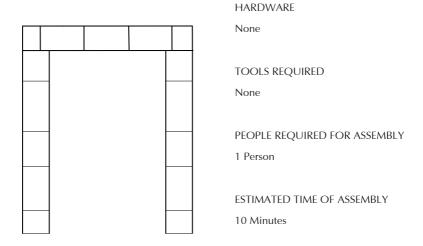
RACHEL DONATH

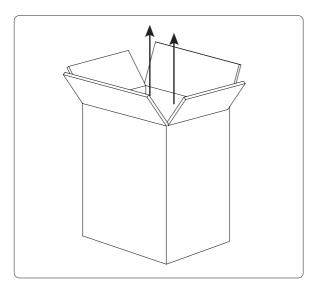


VIVI TIMBER SIDE TABLE

VIVI TIMBER SIDE TABLE

Thank you for purchasing the Rachel Donath Vivi Timber Side Table. This guide outlines the items you'll find in your delivery. It's essential to inspect the hardware and each component of the product carefully as you unbox and get ready for assembly. To prevent any damage, make sure to place the items on a carpeted or padded surface while unpacking.

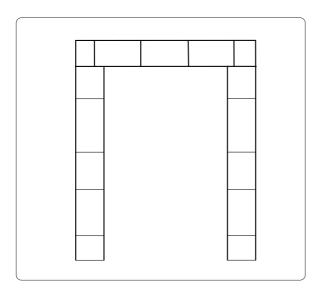




STEP 1:

Open box carefully, ensuring the blade of the knife does not come into contact with the product.

Remove packaging and lift the product up out of box and gently place on ground.



STEP 2:

Position in your room, and don't forget to recycle the packaging where possible

CARE INSTRUCTIONS

Taking a little extra care can significantly extend the lifespan of your furniture.

The information below serves as a general guideline, and is to be used for optimal

durability of your Rachel Donath furniture.

1. Placement Considerations: Be mindful of where you position your furniture.

Extreme conditions, such as prolonged exposure to harsh sunlight, can alter the

finish's colour.

2. Timber Care: Timber is responsive to its surroundings. Heat and moisture can

cause movement, joint cracks, and lacquer damage. Maintain a stable environment

for your timber furniture. We recommend using placemats and trivets to avoid spills

soaking into the timber, and to also protect against heat transfer. The general rule is

if something is too hot to hold, it is too hot to place on timber.

3. Should spills occur, wipe immediately with a damp cloth. Periodically also check

and re-tighten any fasteners, we recommend every six months.

By following these instructions, you can ensure the longevity and beauty of your

Rachel Donath furniture.

CUSTOMER SERVICE

For Australian customer service contact:

info@racheldonath.com

RACHEL DONATH