

## Product spec book 2023

Vehicles · Accessories · Parts & Maintenance Apparel · Play & Licensing Products



### Product spec book 2023

#### Vehicle Specifications

#### 6 Explorer Pro<sup>®</sup> 170

- 8 Spark<sup>®</sup>
- 10 Spark<sup>®</sup> Trixx<sup>™</sup>
- 12 GTI<sup>™</sup> 130
- 14 GTI<sup>™</sup> SE 130 / 170
- 16 Wake<sup>™</sup> 170
- 18 Wake<sup>™</sup> Pro 230
- 20 GTX<sup>™</sup> Pro 130
- 22 GTX<sup>™</sup> 170/230/300
- 24 GTX<sup>™</sup> Limited 300
- 26 FishPro<sup>™</sup> Scout 130
- 28 FishPro<sup>™</sup> Sport 170
- 30 FishPro<sup>™</sup> Trophy 170
- 32 GTR<sup>™</sup> 230
- 34 RXP<sup>®</sup>-X<sup>®</sup> Apex 300
- 36 RXP®-X® 300
- 38 RXT®-X® 300

#### **Accessories**

- 45 Essential Bundles
- 46 Lifestyle Bundles
- 48 LinQ Accessories
- 52 Bags and Storage
- 53 Watersport Accessories
- 54 Steps and Ladder
- 55 Controls and Grips
- 57 Tech Accessories
- 58 Electronics and Electricals
- 62 Body Accessories
- 63 Docking
- 65 Riding Essentials
- 66 Covers

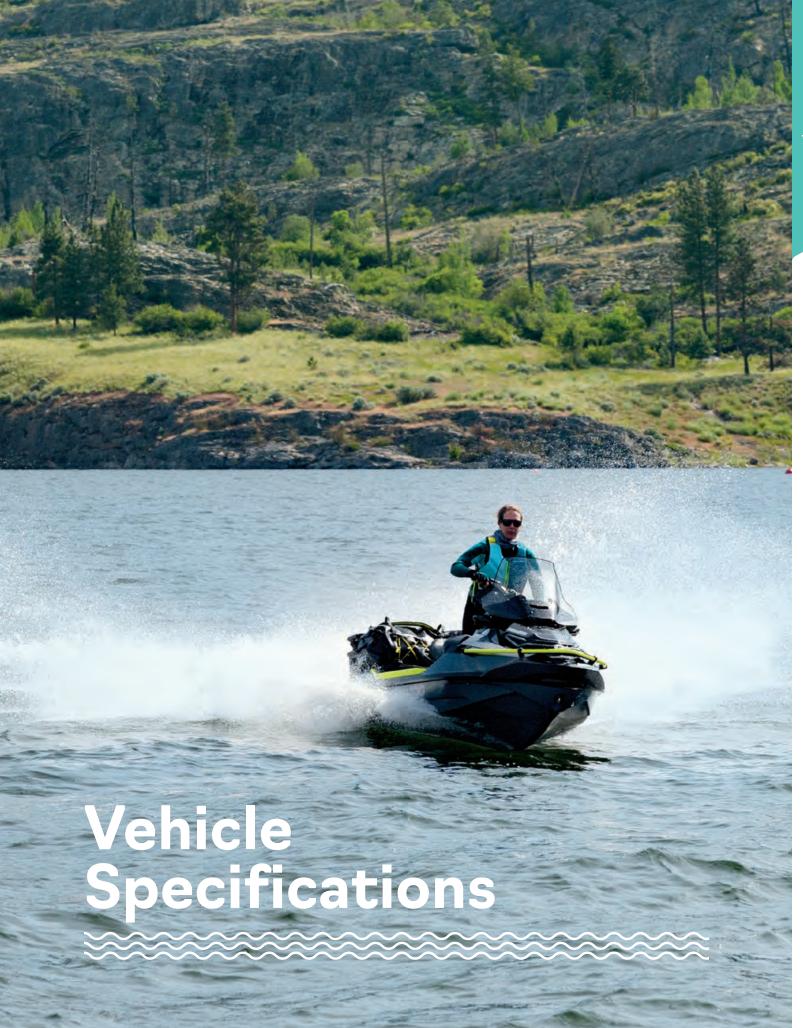
#### Parts & Maintenance

- 71 Replacement Parts
- 73 Performance Accessories
- 74 Maintenance Products
- 75 Engine Oils
- 76 Functional Fluids
- 77 Lubricants
- 78 Cleaning Products

#### Apparel

- 81 PFD Size Chart
- 82 PFD Guide
- 84 Personal Flotation Device
- 88 Neoprene Guide
- 90 Get the Performance look
- 91 Neoprene riding gear
- 94 What to Wear on Your First Ride
- 95 Rashguards
- 97 UV Protection
- 98 Headwear
- 100 Get the Adventure look
- 101 Footwear
- 103 Eyewear
- 104 Handwear
- 105 Fun in the sun
- 106 A Day on the boat
- 107 Sportswear
- 112 Play & Licensing Products
- 116 Sizing Chart

For advertising purposes, some scenes depicted in this catalog include professional riders and operators executing maneuvers under ideal and/or controlled conditions. Do not attempt any of these or any other risky maneuvers if they're beyond your level of riding ability, as well as your understanding and respect for the performance of your Sea-Doo watercraft. RIDE SMART FROM THE START. Always ride responsibly and safely. Follow all instructional and safety materials. BRP recommends a minimum operator age of 16 years for riding a watercraft. RIDE SMART FROM protective clothing for your type of boating use, including a Coast Guard approved life jacket. Always remember that riding and alcohol/drugs don't mix. Operate your watercraft keeping a safe distance between yourself and others. Always observe applicable local laws and regulations. Because of its ongoing commitment to product quality and innovation, Bombardier Recreational Products Inc. (BRP) reserves the right, at any time, to discontinue or change specifications, prices, designs, features, models or equipment without incurring any obligations. Some models depicted herein may include optional equipment. Prices are based on Manufacturer Suggested Retail Prices. Dealers may sell for a different price. For Canada and US, taxes are not included. Depending on location, products are distributed by BRP US Inc., Bombardier Recreational Products Inc., BRP European Distribution SA, BRP Australia Pty Ltd., BRP Finland Oy, BRP Japan Ltd., BRP Comm & Trade (Shanghai) Co Ltd. or Bombardier Recreational Products Motores da Amazonia Ltda. @ are registered trademarks of Velcro Industries. Slowtide is a trademarks of Slowtide LLC. Bluetooth is a registered trademark of VLAS a statemark of Slowtide LLC. Bluetooth is a registered trademark of VLAS as trademark of Slowtide LLC. Bluetooth is a registered trademark of VLAS as registered trademark of Slowtide LLC. Bluetooth are registered trademarks of their respective holders. @ 2022 BRP Inc. All rights reserved.



## Vehicle Specifications

- 6 Explorer Pro<sup>®</sup> 170
- 8 Spark<sup>®</sup>
- 10 Spark<sup>®</sup> Trixx<sup>™</sup>
- 12 GTI<sup>™</sup> 130
- 14 GTI<sup>™</sup> SE 130 / 170
- 16 Wake<sup>™</sup> 170
- 18 Wake<sup>™</sup> Pro 230
- 20 GTX<sup>™</sup> Pro 130
- 22 GTX<sup>™</sup> 170/230/300
- 24 GTX<sup>™</sup> Limited 300
- 26 FishPro<sup>™</sup> Scout 130
- 28 FishPro<sup>™</sup> Sport 170
- 30 FishPro<sup>™</sup> Trophy 170
- 32 GTR<sup>™</sup> 230
- 34 RXP<sup>®</sup>-X<sup>®</sup> Apex 300
- 36 RXP<sup>®</sup>-X<sup>®</sup> 300
- 38 RXT<sup>®</sup>-X<sup>®</sup> 300



### **NEW** Explorer Pro® 170 🚿

The ultimate companion for any adventure.



#### **KEY FEATURES**

- Rotax<sup>®</sup> 1630 ACE<sup>™</sup> 170
- ST3 Hull™
- Tech Package: BRP Audio Premium System, full color 7.8" wide display and USB port (optional)
- iDF Intelligent Debris-Free Pump System
- Garmin<sup>†</sup> 7" touchscreen GPS & fish finder
- Touring windshield
- Heavy duty front bumper
- Adjustable handlebar riser
- Explorer touring seat and knee pads
- Gunwale footrests
- LinQ<sup>®</sup> Multi Cargo Rack
- Rear Deck Extension with second LinQ attachment system
- LinQ Explorer Bag

# SEN-200 NEW Iceland Grey

#### CAPACITY

Weight Capacity600 lb/272 kgRear Platform Capacity (without passenger)221 lb/100 kgFuel Capacity18.5 US gal/70 L	
(without passenger)     221 lb/ 100 kg       Fuel Capacity     18.5 US gal/70 L	
Glove Box 0.8 US gal/2.9 L	
Front Bin 25.3 US gal/96 L	
LinQ Explorer Bag 26.4 US gal/100 L	
Storage Capacity - Total 52.3 US gal/198.9 L	

#### DIMENSIONS

Length (bumper to bumper)	146.8"/373.4 cm
Width	49.4"/125.5 cm
Height	55.5"/140 cm

#### ......

HULL		
Туре	ST3 Hull™	
Material	Fiberglass	

#### **OTHER FEATURES**

• Seat strap	• Handle grips with palm rest
• iBR – Intelligent Brake & Reverse	<ul> <li>Footwell carpets</li> </ul>
• VTS™ (Variable Trim System)	<ul> <li>Large swim platform</li> </ul>
<ul> <li>Boarding ladder</li> </ul>	<ul> <li>Angled gunwale footrests</li> </ul>
<ul> <li>• RF D.E.S.S.<sup>™</sup> key**</li> </ul>	<ul> <li>1 LinQ front support</li> </ul>
<ul> <li>Direct-access front storage</li> </ul>	<ul> <li>Cup holder</li> </ul>
<ul> <li>Watertight phone compartment</li> </ul>	<ul> <li>Tilt steering</li> </ul>
<ul> <li>LinQ attachment system</li> </ul>	<ul> <li>Ski tow eye</li> </ul>
• Knee pads	

- Wide-angle mirrors

<b>ROTAX® ENGINE</b>	1630 ACE™ - 170	
Horsepower	170 hp	
ntake System	Naturally aspirated	
Displacement	1,630 cc	
Cooling	Closed-Loop Cooling System (CLCS)	
Reverse System	Electronic iBR®*	
Fuel Type	87 octane	
Throttle System	iTC™ (Intelligent Throttle Control)	
Exhaust System	D-Sea-Bel™ system	

#### GAUGE

Type of Gauge	Large panoramic 7.8" wide LCD display (w/ audio) 7.6" wide digital display (w/o audio)		
Main Functions	BRP Connect (opt.)     Music (opt.)     Weather (opt.)     Bluetooth     connectability (opt.)     Speedometer     RPM     Clock	• VTS™     • Fuel consumption (opt.)     • Fuel autonomy     • Water temperature     • Speed statistics (opt.)     • Vehicle hours	
iTC System – Mode	• Sport mode • ECO® mode	<ul> <li>Slow mode</li> <li>Speed regulator</li> </ul>	
WEIGHT			
Dry Weight	859 lb/390 kg		

#### WARRANTY

#### Explorer Pro<sup>®</sup> 170





**Touring Windshield** An industry-first that reduces fatigue and noise associated with prolonged wind pressure whilst also protecting against splashing and salt water exposure when riding offshore.



**Extended Riding Comfort** With extended riding duration in mind, the new Explorer Touring seat and knee pads, adjustable riser handlebars and gunwale footrests provide ultimate extended riding comfort.



LinQ Explorer Bag

Keep extra gear dry and easily accessible with this 100L (26.4 gallon) bag. This exclusive LinQ compatible accessory is waterproof, functional and portable. It can be stacked on the LinQ plate/LinQ accessories or carried as a backpack.



Rotax<sup>®</sup> 1630 ACE<sup>™</sup> - 170 Engine The Rotax<sup>®</sup> 1630 ACE<sup>™</sup> - 170 combines plenty of naturally aspirated power and economy, meaning the adventure can be exhilarating and prolonged.



ST3 Hull™

An innovative hull that sets the benchmark for rough water handling, stability, and offshore performance.



Rear Deck Extension with second LinQ attachment system

Adds 11.5 inches to the back of the watercraft to increase stability, space, and storage capability.





#### **KEY FEATURES**

- Rotax<sup>®</sup> 900 ACE<sup>™</sup> 60/90
- Spark<sup>®</sup> hull
- Lightweight and playful platform
- Able to tow with most mid-sized cars
- Up to 3 passengers
- Convenience Plus Package (opt. with 90 hp models only): iBR® – Intelligent Brake & Reverse, BRP Audio – Portable System (opt. w/ 3up only), front storage bin kit, boarding step, RF D.E.S.S.™ key



NEW Manta Green & White

#### CAPACITY

888	8	
lb/160 kg 450 lb/205 kg	o/205 kg	
 0.42 US gal/1.6 L		
gal/27 L (optional)		

#### DIMENSIONS

<b>Length</b> (bumper to bumper)	110″/279 cm	120″/305 cm
Width	46.4"/118 cm	
Height	41.1"/104.5 cm	

#### HULL

Туре	Spark <sup>®</sup> hull
Material	Polytec™

#### **OTHER FEATURES**

• Slim seat	<ul> <li>Wetgrip footboard</li> </ul>
• Seat strap	<ul> <li>Knee pads</li> </ul>
<ul> <li>LinQ<sup>®</sup> attachment system</li> </ul>	<ul> <li>Handle grips with palm rest</li> </ul>
(accessory)	<ul> <li>Tow hook</li> </ul>

ROTAX <sup>®</sup> ENGINE	900 ACE™ - 60	900 ACE™ - 90	)
Model	Spark 2up	Spark 2up	Spark 3up
Horsepower	60 hp	90 hp	
Intake System	Naturally aspirated		
Displacement	899 cc		
Cooling	Closed-Loop Cooling System (CLCS)		
Reverse System	Manual reverse kit (accessory)	Electronic iBR® (optional)	*
Fuel Type	87 octane		
Throttle System	- iTC™ (Intelligent Throttle Control) system		
Exhaust System	D-Sea-Bel™ system		
GAUGE			
Type of Gauge	Compact		
Main Functions	Speedometer · Vehicle hours     RPM		
iTC System – Mode	• Sport mode (90 hp only)		
WEIGHT			

#### WARRANTY



### FEATURE HIGHLIGHTS



**BRP Audio – Portable System** (Optional) High-quality waterproof 50-watt Bluetooth<sup>†</sup> portable sound system.



**Slim Seat** Designed to improve freedom of movement while riding.



**Boarding Step** (Optional) Makes boarding from the water easier and quicker.



**Rotax<sup>®</sup> 900 ACE<sup>™</sup> - 60/90 Engines** Two fuel-efficient, compact and lightweight Rotax engine options.



**Spark® Hull** The Spark hull design provides a lightweight and playful platform. The innovative Polytec<sup>™</sup> material further reduces weight while optimizing performance and efficiency. The color-in molding is more scratch-resistant than fiberglass.



**Front Storage Bin Kit** (Optional) Additional storage space to bring more gear on board.

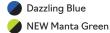
### Spark<sup>®</sup> Trixx<sup>™</sup> Playful trickster.



#### Rotax<sup>®</sup> 900 ACE<sup>™</sup> – 90

- Spark<sup>®</sup> hull
- Lightweight and playful platform
- Able to tow with most mid-sized cars
- Up to 3 passengers
- TRIXX<sup>™</sup> Package: BRP Audio Portable System (optional), handlebar with adjustable riser, iBR<sup>®</sup> – Intelligent Brake & Reverse, Extended Range VTS<sup>™</sup> (Variable Trim System), step wedges, exclusive coloration





#### CAPACITY

Rider Capacity	88	888	
Weight Capacity	352 lb/160 kg	450 lb/205 kg	
Fuel Capacity	7.9 US gal/30 L		
Glove Box	0.42 US gal/1.6 L		
Front Bin	7 US gal/27 L (accessory)		

#### DIMENSIONS

Length (bumper to bumper)	110"/279 cm	120″/305 cm
Width	46.4"/118 cm	
Height	42.1"/107 cm	

#### HULL

Туре	Spark® hull
Material	Polytec <sup>TM</sup>

• Wetgrip footboard

• Handle grips with palm rest

Knee pads

Tow hook

#### **OTHER FEATURES**

• Slim seat

- Seat strap
- RF D.E.S.S.™ key\*\*
- LinQ<sup>®</sup> attachment system
- (accessory)

<b>ROTAX® ENGINE</b>	900 ACE™ - 90	
Model	SPARK TRIXX 2up	SPARK TRIXX 3up
Horsepower	90 hp	
Intake System	Naturally aspirated         899 cc         Closed-Loop Cooling System (CLCS)         Electronic iBR®*         87 octane         iTC™ (Intelligent Throttle Control) system	
Displacement		
Cooling		
Reverse System		
Fuel Type		
Throttle System		
Exhaust System	D-Sea-Bel™ system	
GAUGE		
Type of Gauge	Compact	

Type of Gauge	Compact	
Main Functions	• Speedometer • RPM	• VTS™ • Vehicle hour
iTC System – Mode	• Sport mode	

428 lb/194 kg

#### WEIGHT

Dry Weight

#### \_\_\_\_\_

#### WARRANTY

 $\mathsf{BRP}\xspace$  limited warranty covers the watercraft for one year.

439 lb/199 kg

Spark<sup>®</sup> Trixx<sup>™</sup>





NEW Manta Green





**BRP Audio – Portable System** (Optional) High-quality waterproof 50-watt Bluetooth<sup>‡</sup> portable sound system.



Extended Range VTS<sup>™</sup> (Variable Trim System) Offers double the range of the regular VTS<sup>™</sup> for greater ease when executing tricks.



Handlebar With Adjustable Riser A telescopic steering system that optimizes the experience for varying rider sizes.



Rotax<sup>®</sup> 900 ACE<sup>TM</sup> – 90 Engine The Rotax 900 ACE – 90 gives crisp acceleration with impressive fuel economy.



 $\begin{array}{l} \textbf{Spark}^{*} \textbf{Hull} \\ The Spark hull design provides a lightweight \\ and playful platform. The innovative Polytec^{TM} \\ material further reduces weight while optimizing \\ performance and efficiency. The color-in molding \\ is more scratch-resistant than fiberglass. \end{array}$ 



**iBR® – Intelligent Brake & Reverse** Exclusive to Sea-Doo®, iBR stops the watercraft sooner and provides more control and maneuverability at low speeds and in reverse.

### **GTI**<sup>™</sup> 130 Ξ Style, stability and some

serious fun.



- Rotax<sup>®</sup> 1630 ACE<sup>™</sup> 130
- GTI™ Hull
- iBR<sup>®</sup> Intelligent Brake & Reverse
- Large swim platform with LinQ<sup>®</sup> attachment system
- Ergolock<sup>™</sup> two-piece seat
- Large front storage
- Watertight phone compartment



🥒 White & Reef Blue

**ROTAX® ENGINE** 

Model

Horsepower

Intake System Displacement

#### CAPACITY

Rider Capacity	888
Weight Capacity	600 lb/272 kg
Fuel Capacity	15.9 US gal/60 L
Glove Box	2.3 US gal/8.8 L
Front Bin	38 US gal/144 L
Storage Capacity – Total	40.3 US gal/152.8 L

#### DIMENSIONS

Length (bumper to bumper)	130.6"/331.8 cm
Width	49.2"/125 cm
Height	44.8"/113.7 cm

Cooling	Closed-Loop Cooli	ng System (CLCS)
Reverse System	Electronic iBR®*	
Fuel Type	87 octane	
Throttle System	iTC™ (Intelligent T	hrottle Control)
Exhaust System	D-Sea-Bel™ syster	n
GAUGE		
Type of Gauge	4.5" digital display	
Main Functions	• Speedometer	Clock     Vabiala bour

٠RPM

 $\cdot \, {\sf Sport} \, {\sf Mode}$ 

739 lb/335 kg

1630 ACE™ - 130

Naturally aspirated

GTI 130 130 hp

1,630 cc

#### HULL

Туре	GTI™ Hull
Material	Polytec <sup>™</sup> Gen 2

#### **OTHER FEATURES**

• Seat strap • RF D.E.S.S.™ key\*\* • Handle grips with palm rest

 Footwell carpet • BRP Audio – Premium System

Tow hook

(accessory) Wide-angle mirrors

D.	147.1.1.1
Dry	Weight

WEIGHT

iTC System - Mode

#### WARRANTY

BRP limited warranty covers the watercraft for one year.

• Vehicle hour

• ECO® Mode







**iBR**<sup>®</sup> – **Intelligent Brake & Reverse** Exclusive to Sea-Doo<sup>®</sup>, iBR stops the watercraft sooner and provides more control and maneuverability at low speeds and in reverse.



Swim Platform with Integrated LinQ System

Exclusive quick-attach system on a large swim platform that allows for easy installation of accessories.



**ECO® Mode** This exclusive Sea-Doo® feature optimizes power output for up to 46% improved fuel efficiency.



Rotax<sup>®</sup> 1630 ACE<sup>™</sup> - 130 Engine The powerful and reliable naturally aspirated 1630ACE<sup>™</sup> - 130 is all about fun and acceleration while providing excellent fuel efficiency.



GTI<sup>™</sup> Hull

This moderate V-shaped hull guarantees a stable, enjoyable ride in variable water conditions. Confident, predictable handling but incredibly playful when you want it to be.



Large Front Storage An impressive 38 gallons of sealed storage space allows riders to safely stow belongings while riding.

### **GTI**<sup>™</sup> **SE** 130 / 170 *≩*

More convenience and comfort for days of family fun.



- Rotax<sup>®</sup> 1630 ACE<sup>™</sup> 130/170
- GTI™ Hull
- Tech Package: BRP Audio Premium System and
- iDF Intelligent Debris-Free System (optional)
- iBR<sup>®</sup> Intelligent Brake & Reverse
- Variable Trim System (VTS™)
- Slow mode/speed regulator
- Boarding ladder
- Two color options





**ROTAX® ENGINE** 

NEW Ice Metal & Neon Mint

#### CAPACITY

Rider Capacity	888
Weight Capacity	600 lb/272 kg
Fuel Capacity	
Glove Box	2.3 US gal/8.8 L
Front Bin	38 US gal/144 L
Storage Capacity – Total	40.3 US gal/152.8 L

#### DIMENSIONS

HULL

Type Material

Length (bumper to bumper)	130.6"/331.8 cm
Width	49.2"/125 cm
Height	44.8"/113.7 cm

GTI™ Hull

Polytec<sup>™</sup> Gen 2

Model	GTI SE 130	GTI SE 170
Horsepower	130 hp	170 hp
Intake System	Naturally aspirated	
Displacement	 1,630 сс	
Cooling	Closed-Loop Cooling System (CLCS)	
Reverse System	Electronic iBR®*	
Fuel Type	87 octane	
Throttle System	iTC™ (Intelligent Throttle Control)	
Exhaust System	 D-Sea-Bel™ system	

1630 ACE™ - 130

1630 ACE™ - 170

#### GAUGE

Type of Gauge	4.5" digital display	
Main Functions	• Speedometer • RPM • Clock	• VTS™ • Vehicle hour
iTC System – Mode	<ul> <li>Sport mode</li> <li>ECO<sup>®</sup> mode</li> </ul>	• Slow mode • Speed regulator

739 lb/335 kg

#### **OTHER FEATURES**

<ul> <li>Ergolock<sup>™</sup> two-piece touring seat</li> <li>Seat strap</li> <li>RF D.E.S.S.<sup>™</sup> key</li> </ul>	<ul> <li>Wide-angle mirrors</li> <li>Handle grips with palm rest</li> <li>Footwell carpets</li> </ul>
<ul> <li>Large front storage</li> <li>Watertight phone compartment</li> <li>LinQ<sup>®</sup> attachment system</li> </ul>	<ul> <li>Large swim platform with carpet</li> <li>Tow hook</li> </ul>

#### WEIGHT

Dry Weight

#### WARRANTY

#### **GTI**<sup>™</sup> **SE** 130 / 170







**BRP Audio – Premium System** (Optional) An industry-first manufacturer-installed truly waterproof Bluetooth<sup>‡</sup> audio system.



Swim Platform with Integrated LinQ System

Exclusive quick-attach system on a large swim platform that allows for easy installation of accessories.



iDF - Intelligent Debris-Free Pump System (Optional)

An innovative, industry-first system that allows you to free your pump of weeds and debris with intuitive handlebar-activated controls.



**Rotax<sup>®</sup> 1630 ACE<sup>™</sup> – 130 / 170 Engines** Enjoy plenty of pep and great fuel economy with the 1630 ACE – 130 or opt for the 170 hp version, the most powerful naturally aspirated engine in the Sea-Doo<sup>®</sup> lineup.



**GTI™ Hull** This moderate V-shaped hull guarantees a stable, enjoyable ride in variable water conditions. Confident, predictable handling but incredibly playful when you want it to be.



**Boarding Ladder** Makes boarding from the water easier and quicker.

# Wake<sup>™</sup> 170 *∞*

Made to make the most of the wake.



#### • Rotax<sup>®</sup> 1630 ACE<sup>™</sup> - 170

- GTI™ Hull
- Tech Package: BRP Audio Premium System and iDF – Intelligent Debris-Free System (optional)
- iBR<sup>®</sup> Intelligent Brake & Reverse
- Large front storage
- Watertight phone compartment
- Boarding ladder
- Wake Package: LinQ<sup>®</sup> retractable ski pylon, speed-based ski mode, removable wakeboard rack, Wake graphics





Horsepower

Intake System

Displacement

**Reverse System** 

Cooling

Fuel Type

**ROTAX® ENGINE** 

#### CAPACITY

Rider Capacity	888
Weight Capacity	600 lb/272 kg
Fuel Capacity	15.9 US gal/60 L
Glove Box	2.3 US gal/8.8 L
Front Bin	38 US gal/144 L
Storage Capacity - Total	40.3 US gal/152.8 L

#### DIMENSIONS

Length (bumper to bumper)	130.6″/331.8 cm
Width	49.2"/125 cm
Height	44.8"/113.7 cm

#### HULL

Туре	GTI™ Hull
Material	Polytec <sup>™</sup> Gen 2

	iTC™ (Intelligent Throttle Control) D-Sea-Bel™ system	
Throttle System		
Exhaust System		
GAUGE		
Type of Gauge	4.5" digital display	
Main Functions	• Speedometer • RPM • Clock	• VTS™ • Fuel autonomy • Vehicle hours
iTC System – Mode	Sport mode     ECO <sup>®</sup> mode     Slow mode	• Speed regulator • Ski mode

767 lb/348 kg

1630 ACE™ - 170

Naturally aspirated

Electronic iBR®\* 87 octane

Closed-Loop Cooling System (CLCS)

170 hp

1,630 cc

#### **OTHER FEATURES**

#### WEIGHT

Dry Weight

#### WARRANTY

**Wake**<sup>™</sup> 170

### FEATURE HIGHLIGHTS



Ski Mode

Five preset acceleration profiles make it easy to deliver a smooth launch and maintain consistent pace.



LinQ Retractable Ski Pylon A quick-install retractable ski pylon that stows away when not in use. Features spotter hand grips and rope storage.



Wakeboard Rack Provides easy transport of a wakeboard.<sup>1</sup>



**Rotax® 1630 ACE™ – 170 Engine** The new Rotax® 1630 ACE™ – 170 is the most powerful naturally aspirated Rotax engine ever on a Sea-Doo® watercraft.



This moderate V-shaped hull guarantees a stable, enjoyable ride in variable water conditions. Confident, predictable handling but incredibly playful when you want it to be.



**BRP Audio – Premium System** (Optional) An industry-first manufacturer-installed truly waterproof Bluetooth<sup>†</sup> audio system.

### **Wake<sup>™</sup> Pro** 230 ≧

### Stability, power and music to tow like a pro.



#### **KEY FEATURES**

- Rotax<sup>®</sup> 1630 ACE<sup>™</sup> 230
- ST3 Hull™
- Tech Package: BRP Audio Premium System, full color 7.8" wide display and USB port
- iDF Intelligent Debris-Free Pump System
- iBR<sup>®</sup> Intelligent Brake & Reverse
- Watertight phone compartment
- Direct-access front storage
- Boarding ladder
- Wake Package: LinQ<sup>®</sup> retractable ski pylon, speed-based ski mode, removable wakeboard rack, Wake graphics



Neo Mint

#### CAPACITY

Rider Capacity	888
Weight Capacity	600 lb/272 kg
Fuel Capacity	18.5 US gal/70 L
Glove Box	0.8 US gal/2.9 L
Front Bin	25.3 US gal/96 L
Storage Capacity – Total	26.1 US gal/98.9 L

#### DIMENSIONS

Length (bumper to bumper)	135.9"/345.1 cm
Width	49.4"/125.5 cm (w/o rack)
Height	44.8"/114 cm

#### HULL

Туре	ST3 Hull™
Material	Fiberglass

#### **OTHER FEATURES**

ROTAX <sup>®</sup> ENGINE	1630 ACE™ - 230		
Horsepower	230 hp	230 hp	
Intake System	Supercharged witl	Supercharged with external intercooler	
Displacement	1,630 cc		
Cooling	Closed-Loop Cooling System (CLCS)		
Reverse System	Electronic iBR®*		
Fuel Type	87 octane		
Throttle System	iTC™ (Intelligent Throttle Control)		
Exhaust System	D-Sea-Bel™ system		
GAUGE			
Type of Gauge	Large panoramic 7.8" wide LCD display		
Main Functions	BRP Connect     Music     Weather     Bluetooth <sup>†</sup> connectivity     Speedometer     RPM	<ul> <li>Clock</li> <li>VTS<sup>™</sup></li> <li>Fuel consumption</li> <li>Fuel autonomy</li> <li>Water temperature</li> <li>Vehicle hours</li> </ul>	
iTC System – Mode	• Sport mode • ECO® mode • Slow mode	• Speed regulator • Ski mode	
iTC System - Mode	• ECO® mode		

#### WARRANTY

 $\mathsf{BRP}\xspace$  limited warranty covers the watercraft for one year.

#### **Wake<sup>™</sup> Pro** 230





Full-Color 7.8" Wide Display Full-color display with incredible visibility and a new level of functionality. Bluetooth and smartphone app integration provides music, weather, navigation and more.



LinQ Retractable Ski Pylon A quick-install retractable ski pylon that stows away when not in use. Features spotter handgrips and rope storage.



Wakeboard Rack Provides convenient storage and transport of a wakeboard.<sup>1</sup>



Rotax<sup>®</sup> 1630 ACE<sup>™</sup> - 230 Engine This powerful engine comes standard with a supercharger and external intercooler. It is optimized to run on regular fuel, which lowers fuel costs.



**ST3 Hull**<sup>™</sup> An innovative hull that sets the benchmark for rough water handling, stability and offshore performance.



**BRP Audio – Premium System** An industry-first manufacturer-installed, truly waterproof, Bluetooth<sup>†</sup> audio system.

### **GTX**<sup>™</sup> **Pro** 130 送

#### Rental model.



#### **KEY FEATURES**

- Rotax<sup>®</sup> 1630 ACE<sup>™</sup> 130
- ST3 Hull™
- iBR<sup>®</sup> Intelligent Brake & Reverse (optional)
- LinQ<sup>®</sup> attachment system
- 18.5 US gal/70 L fuel tank capacity
- Boarding ladder
- Direct-access front storage
- Watertight phone compartment
- Heavy-duty parts: electrical harness, handlegrips, seat, wear ring, drive shaft and impeller



White & Reef Blue

#### CAPACITY

Rider Capacity	888
Weight Capacity	600 lb/272 kg
Fuel Capacity	18.5 US gal/70 L
Glove Box	0.8 US gal/2.9 L
Front Bin	25.3 US gal/96 L
Storage Capacity – Total	26.1 US gal/98.9 L

#### DIMENSIONS

Length (bumper to bumper)	135.9"/345.1 cm
Width	49.4"/125.5 cm
Height	44.8″/114 cm

#### HULL

Туре	ST3 Hull™
Material	Fiberglass

#### **OTHER FEATURES**

•	5
---	---

<b>ROTAX® ENGINE</b>	1630 ACE™ - 130	
Horsepower	130 hp	
Intake System	Naturally aspirated	
Displacement	1,630 cc	
Cooling	Closed-Loop Cooling System (CLCS)	
Reverse System	Electronic iBR® (optional)	
Fuel Type	87 octane	
Throttle System	iTC™ (Intelligent Throttle Control)	
Exhaust System	 D-Sea-Bel™ system	

Type of Gauge	4.5" digital display	
Main Functions	• Speedometer • RPM	Vehicle hours
iTC System – Mode	• Sport mode	• ECO® mode

#### WEIGHT

Dry Weight

805 lb/365 kg

#### WARRANTY

#### **GTX<sup>™</sup> Pro** 130





Heavy-Duty Components Heavy-duty wear ring, wiring harness, seat, handlegrips, drive shaft and impeller designed to last longer.



ECO<sup>®</sup> Mode


This exclusive Sea-Doo $^{\otimes}$  feature optimizes power output for up to 46% improved fuel efficiency.



**iBR® – Intelligent Brake & Reverse** (Optional) Exclusive to Sea-Doo®, iBR stops the watercraft sooner and provides more control and maneuverability at low speeds and in reverse.



**Rotax® 1630 ACE™ – 130 Engine** The powerful and reliable naturally aspirated 1630 ACE™ – 130 is all about fun and acceleration while providing excellent fuel efficiency.<sup>1</sup>



**ST3 Hull**<sup>™</sup> Stable and predictable for a versatile, safe and smooth ride in moderate and rough water conditions.



**Boarding Ladder** Makes boarding from the water easier and quicker.

### **GTX**<sup>™</sup> 170/230/300 *≥*

Comfort, control and power are always in style.



#### **KEY FEATURES**

- Rotax<sup>®</sup> 1630 ACE<sup>™</sup> 170/230/300
- ST3 Hull™
- iDF Intelligent Debris-Free Pump System (optional 170 and 230)
- BRP Audio Premium System (optional)
- iBR<sup>®</sup> Intelligent Brake & Reverse
- VTS<sup>™</sup> Variable Trim System
- LinQ<sup>®</sup> attachment system
- Boarding ladder
- Direct-access front storage
- Watertight phone compartment



Eclipse Black & Orange Crush

#### CAPACITY

Rider Capacity	888
Weight Capacity	600 lb/272 kg
Fuel Capacity	18.5 US gal/70 L
Glove Box	0.8 US gal/2.9 L
Front Bin	25.3 US gal/96 L
Storage Capacity – Total	26.1 US gal/98.9 L

#### DIMENSIONS

Length (bumper to bumper)	135.9"/345.1 cm
Width	49.4"/125.5 cm
Height	44.8"/113.8 cm

#### HULL

Туре	ST3 Hull™
Material	Fiberglass

#### **OTHER FEATURES**

<ul> <li>Ergolock<sup>™</sup> two-piece seat with</li> </ul>	<ul> <li>Handle grips with palm rest</li> </ul>
stepped design	<ul> <li>Footwell carpets</li> </ul>
• Seat strap	<ul> <li>Large swim platform</li> </ul>
<ul> <li>• RF D.E.S.S.<sup>™</sup> key**</li> </ul>	Tilt steering
<ul> <li>Wide-angle mirrors</li> </ul>	• Ski tow eye

1630 ACE <sup>114</sup> - 170	1630 ACE <sup>114</sup> - 230	- 300 ACE
GTX <sup>†</sup> 170	GTX <sup>†</sup> 230	GTX <sup>†</sup> 300
170 hp	230 hp	300 hp
Naturally aspirated	Supercharged intercooler	d with external
1,630 cc		
Closed-Loop Cooling System (CLCS)		
Electronic iBR	*	
87 octane		91 octane
iTC™ (Intellig	ent Throttle Con	trol)
D-Sea-Bel™ s	ystem	
	- 170 GTX <sup>+</sup> 170 170 hp Naturally aspirated 1,630 cc Closed-Loop 0 Electronic iBR 87 octane iTC <sup>™</sup> (Intellig	- 170     - 230       GTX <sup>+</sup> 170     GTX <sup>+</sup> 230       170 hp     230 hp       Naturally aspirated     Supercharged intercooler       1,630 cc     Closed-Loop Cooling System (G Electronic iBR <sup>®*</sup>

1420 ACEM

1420 ACETM

1420 ACETM

#### GAUGE

Type of Gauge	7.6" wide digital display	
Main Functions	• Speedometer • RPM • Clock • VTS™	<ul> <li>Fuel consumption</li> <li>Fuel autonomy</li> <li>Vehicle hours</li> </ul>
iTC System – Mode	• Sport mode • ECO® mode	<ul> <li>Slow mode</li> <li>Speed regulator</li> </ul>

#### WEIGHT

Dry Weight	776 lb/352 kg	809 lb/367 kg	829 lb/376 kg
------------	---------------	---------------	---------------

#### WARRANTY

#### **GTX**<sup>™</sup> 170/230/300

#### FEATURE HIGHLIGHTS



**iDF – Intelligent Debris-Free Pump System** (Optional) An innovative, industry-first system that allows you to free your pump of weeds and debris with intuitive handlebar-activated controls.



**BRP Audio – Premium System** (Optional) An industry-first manufacturer-installed truly waterproof Bluetooth<sup>†</sup> audio system.



Swim Platform with Integrated LinQ System Exclusive quick-attach system on the largest swim platform in the industry allows for easy installation of storage accessories.



Rotax® 1630 ACE™ - 170/230/300 The Rotax® 1630 ACE engine block is offered in three configurations on this versatile platform. The 170 hp boasts naturally aspirated punch with optimal fuel economy. Both 230 hp and 300 hp supercharged versions allow you to level up the performance to your liking.



**ST3 Hull**<sup>™</sup> An innovative hull that sets the benchmark for rough water handling, stability and offshore performance.



**Direct-Access Front Storage** Large front storage area that's easily accessible from a seated position.<sup>1</sup>

### GTX<sup>™</sup> Limited 300 ₿

The standard for high-end touring performance.



- Rotax<sup>®</sup> 1630 ACE<sup>™</sup> 300
- ST3 Hull™
- Tech Package: BRP Audio Premium System, full color 7.8" wide display and USB port
- iDF Intelligent Debris-Free Pump System
- Direct-access front storage
- Limited Package: USB port, watercraft cover, storage bin organizer, knee pads, exclusive coloration and more.



**Premium** Metallic Sage

#### CAPACITY

Rider Capacity	888
Weight Capacity	600 lb/272 kg
Fuel Capacity	18.5 US gal/70 L
Glove Box	0.8 US gal/2.9 L
Front Bin	25.3 US gal/96 L
Storage Capacity - Total	26.1 US gal/98.9 L

#### DIMENSIONS

Length (bumper to bumper)	135.9"/345.1 cm
Width	49.4"/125.5 cm
Height	44.8"/114 cm

#### HULL

Туре	ST3 Hull™
Material	Fiberglass

#### **OTHER FEATURES**

• Ergolock™ two-piece seat	<ul> <li>LinQ<sup>®</sup> attachment system</li> </ul>
with stepped design	<ul> <li>Knee pads</li> </ul>
• Seat strap	<ul> <li>Wide-angle mirrors</li> </ul>
• iBR – Intelligent Brake & Reverse	Handle grips with palm rest
• VTS™ – Variable Trim System	• Footwell carpets
<ul> <li>Boarding ladder</li> </ul>	<ul> <li>Large swim platform</li> </ul>
• RF D.E.S.S.™ key**	Tilt steering
• Watertight phone compartment	• Ski tow eye

<b>ROTAX® ENGINE</b>	1630 ACE™ - 300 GTX 300	
Model		
Horsepower	300 hp	
Intake System	Supercharged with external intercooler	
Displacement	1,630 cc	
Cooling	Closed-Loop Cooling System (CLCS)	
Reverse System	Electronic iBR <sup>®</sup> *	
Fuel Type	91 octane	
Throttle System	iTC™ (Intelligent Throttle Control)	
Exhaust System	 D-Sea-Bel™ system	

#### GAUGE

Type of Gauge	Large panoramic 7	.8" wide LCD display
Main Functions	<ul> <li>BRP Connect</li> <li>Music</li> <li>Weather</li> <li>Bluetooth<sup>†</sup> connectivity</li> <li>Speedometer</li> <li>RPM</li> </ul>	<ul> <li>Clock</li> <li>VTS™</li> <li>Fuel consumption</li> <li>Fuel autonomy</li> <li>Water temperature</li> <li>Speed statistics</li> <li>Vehicle hours</li> </ul>
iTC System – Mode	• Sport mode • ECO® mode	• Slow mode • Speed regulator

#### WEIGHT

Dry Weight 849 lb/385 kg

#### WARRANTY

#### **GTX<sup>™</sup> Limited** 300









Limited Package USB port, watercraft cover, storage bin organizer, knee pads, exclusive coloration and more.



**BRP Audio – Premium System** The industry's first manufacturer-installed truly waterproof Bluetooth' audio system.



iDF – Intelligent Debris-Free Pump System

An innovative, industry-first system that allows you to free your pump of weeds and debris with intuitive handlebar-activated controls.



**Rotax<sup>®</sup> 1630 ACE<sup>™</sup> – 300 Engine** The Rotax 1630 ACE – 300 is the most powerful Rotax engine ever, delivering high efficiency and best-in-class acceleration.



**ST3 Hull**<sup>™</sup> An innovative hull that sets the benchmark for rough water handling, stability and offshore performance.



**Full-Color 7.8" Wide Display** Full-color display with incredible visibility and a new level of functionality. Bluetooth and smartphone app integration provides music, weather, navigation and more.

### FishPro<sup>™</sup> Scout 130 ≶

Accessible, versatile and all-around fun.



#### **KEY FEATURES**

- Rotax<sup>®</sup> 1630 ACE<sup>™</sup> 130
- GTI™ Hull
- iDF Intelligent Debris-Free Pump System
- Garmin<sup>†</sup> 6" GPS & fish finder
- Trolling mode (slow mode)
- 3 fishing rod holders
- LinQ<sup>®</sup> fishing cooler (13.5 US gal/51 L)
- 2 LinQ front supports
- Cup holder
- Front storage lid organizer

#### CAPACITY

Rider Capacity	888
Weight Capacity	600 lb/272 kg
Fuel Capacity	15.9 US gal/60 L
Glove Box	2.3 US gal/8.8 L
Front Bin	38 US gal/144 L
LinQ Fishing Cooler	13.5 US gal/51 L
Storage Capacity - Total	42.5 US gal/160.8 L

DIM	ENSIC	DNS
-----	-------	-----

Length (bumper to bumper)	130.6"/331.8 cm
Width	49.2"/125 cm
Height	46.1"/117 cm

#### HULL

Туре	GTI™ hull
Material	Polytec™ Gen 2

#### **OTHER FEATURES**

- Seat strap
- · iBR Intelligent Brake & Reverse
- VTS™ (Variable Trim System)
- $\boldsymbol{\cdot} \operatorname{Boarding} \operatorname{ladder}$
- RF D.E.S.S.™ key\*\*
- Footwell carpets Large swim platform

· Wide-angle mirrors

 $\cdot$  Handle grips with palm rest

- Tow hook
- Watertight phone compartment LinQ attachment system

SEN.200

White & Gulfstream Blue

<b>ROTAX® ENGINE</b>	<b>1630 ACE™ - 130</b> 130 hp	
Horsepower		
Intake System	Naturally aspirated	
Displacement	1,630 cc	
Cooling	Closed-Loop Cooling System (CLCS)	
Reverse System	Electronic iBR®*	
Fuel Type	87 octane	
Throttle System	iTC™ (Intelligent Throttle Control)	
Exhaust System	 D-Sea-Bel™ system	

#### GAUGE

Type of Gauge	4.5" digital display	
Main Functions	• Speedometer • RPM • Clock • VTS™ display	• Fuel autonomy • Water temperature • Vehicle hours
iTC System – Mode	• Sport mode • ECO <sup>®</sup> mode	• Trolling mode (slow mode) • Speed regulator

#### WEIGHT

Dry Weight

783 lb/355 kg

#### WARRANTY



#### FishPro<sup>™</sup> Scout 130





LinQ Fishing Cooler & Fishing Rod Holders

A spacious, quick-attach fishing cooler designed for easy access and equipped with numerous convenient features.



**Garmin' 6" GPS & Fish Finder** A top-of-the-line navigation, charting and fish-finding system using an in-hull transducer and mid-CHIRP sonar. Includes token for access to free upgraded regional maps.



Fishing Bench Seat Designed for easier movement from front to rear and from side to side.



**Rotax® 1630 ACE™ – 130 Engine** The powerful and reliable naturally aspirated 1630 ACE™ – 130 is all about fun and acceleration while providing excellent fuel efficiency.



This moderate V-shaped hull guarantees a stable, enjoyable ride in variable water conditions. Confident, predictable handling but incredibly playful when you want it to be.



**Trolling Mode** Enables precise control of speed. Choose one of several presets and adjust as needed.

### FishPro<sup>™</sup> Sport 170 ≥

The original game changer. Find yourself a new perspective on sport fishing.



#### **KEY FEATURES**

- Rotax<sup>®</sup> 1630 ACE<sup>™</sup> 170
- ST3 Hull™
- iDF Intelligent Debris-Free Pump System
- Garmin<sup>†</sup> 6" GPS & fish finder
- BRP Audio Premium System (optional)
- 5 fishing rod holders
- Rear Deck Extension with LinQ<sup>®</sup>
- LinQ fishing cooler (13.5 US gal/51 L)
- Angled gunwale footrests
- Direct access front storage with bin organizer



White & Gulfstream Blue

#### CAPACITY

Rider Capacity	888
Weight Capacity	600 lb/272 kg
Rear Platform Capacity (without passenger)	221 lb/100 kg
Fuel Capacity	18.5 US gal/70 L
Glove Box	0.8 US gal/2.9 L
Front Bin	25.3 US gal/96 L
LinQ Fishing Cooler	13.5 US gal/51 L
Storage Capacity – Total	39.6 US gal/149.9 L

#### DIMENSIONS

Length (bumper to bumper)	146.8"/373 cm
Width	49.4"/125 cm
Height	45.3"/115 cm
HULL	
Туре	ST3 Hull™

Fiberglass

ROTAX <sup>®</sup> ENGINE	1630 ACE™ - 170	
Horsepower	170 hp	
Intake System	Naturally aspirated	
Displacement	1,630 cc	
Cooling	Closed-Loop Cooling	g System (CLCS)
Reverse System	Electronic iBR®*	
Fuel Type	87 octane	
Throttle System	iTC™ (Intelligent Th	rottle Control)
Exhaust System	D-Sea-Bel™ system	
GAUGE		
Type of Gauge	7.6" wide digital disp	ay
Main Functions	Speedometer     RPM     Clock     VTS <sup>™</sup> Fuel consumption     (opt. w/ audio)	<ul> <li>Fuel autonomy</li> <li>Water temperature</li> <li>Speed statistics (opt. w/ audio)</li> <li>Vehicle hours</li> </ul>
iTC System – Mode	• Sport mode • ECO® mode	<ul> <li>Trolling mode (slow mode)</li> <li>Speed regulator</li> </ul>
WEIGHT		

#### WARRANTY

BRP limited warranty covers the watercraft for one year.

- iBR Intelligent Brake & Reverse • VTS™ (Variable Trim System) Boarding ladder

• Seat strap

Type Material

• RF D.E.S.S.™ key

**OTHER FEATURES** • Ergolock™ two-piece fishing seat

- Watertight phone compartment
- Wide-angle mirrors
- Footwell carpets Large swim platform • 2 LinQ front supports • Cup holder • USB port Tilt steering Ski tow eye

• Handle grips with palm rest

#### FishPro<sup>™</sup> Sport 170



### FEATURE HIGHLIGHTS



iDF – Intelligent Debris-Free Pump System An innovative, industry-first system tha

An innovative, industry-first system that allows you to free your pump of weeds and debris with intuitive handlebar-activated controls.



**Garmin' 6" GPS & Fish Finder** A top-of-the-line navigation, charting and fish-finding system using an in-hull transducer and mid-CHIRP sonar. Includes token for access to free upgraded regional maps.



Angled Gunwale Footrests Ensures an ergonomic and secure posture while fishing from a side position.



Rotax<sup>®</sup> 1630 ACE<sup>™</sup> - 170 Engine The Rotax<sup>®</sup> 1630 ACE<sup>™</sup> - 170 combines plenty of naturally aspirated power and economy, meaning the adventure can be exhilarating and prolonged.



ST3 Hull™

An innovative hull that sets the benchmark for rough water handling, stability, and offshore performance.



**Rear Deck Extension with LinQ** Adds 11.5 inches to the back of the watercraft to increase on board space, storage capability and stability. Two LinQ attachment points included.

### FishPro<sup>™</sup> Trophy 170 ≧

The most advanced sport fishing personal watercraft on the water.



#### **KEY FEATURES**

- Rotax<sup>®</sup> 1630 ACE<sup>™</sup> 170
- ST3 Hull™
- iDF Intelligent Debris-Free Pump System
- Garmin<sup>†</sup> 7" touchscreen GPS & fish finder
- Advanced battery system
- Modular swivel seat
- Rear Deck Extension with LinQ
- Quick-connect livewell
- LinQ fishing cooler (13.5 US gal/51 L)
- Anchoring system

CAPACITY

• Tech Package: BRP Audio – Premium System, full color 7.8" wide display and USB port



Shark Grey & Orange Crush

Rider Capacity	888
Weight Capacity	600 lb/272 kg
Rear Platform Capacity (without passenger)	221 lb/100 kg
Fuel Capacity	18.5 US gal/70 L
Glove Box	0.8 US gal/2.9 L
Front Bin	25.3 US gal/96 L
LinQ Fishing Cooler	13.5 US gal/51 L

Storage Capacity - Total

DIMENSIONS

Length (bumper to bumper)	146.8"/373 cm
Width	49.4"/125 cm
<b>Height</b> (pedestal seat uninstalled)	45.3"/115 cm

39.6 US gal/149.9 L

#### HULL

Туре	ST3 Hull™
Material	Fiberglass

#### **OTHER FEATURES**

• Seat strap	<ul> <li>Handle grips with palm rest</li> </ul>
<ul> <li>iBR – Intelligent Brake &amp; Reverse</li> </ul>	<ul> <li>Footwell carpets</li> </ul>
• VTS™ – Variable Trim System	<ul> <li>Large swim platform</li> </ul>
Boarding ladder	<ul> <li>5 fishing rod holders</li> </ul>
<ul> <li>• RF D.E.S.S.<sup>™</sup> key**</li> </ul>	<ul> <li>Angled gunwale footrests</li> </ul>
<ul> <li>Direct-access front storage</li> </ul>	<ul> <li>2 LinQ front supports</li> </ul>
<ul> <li>Storage bin organizer</li> </ul>	Cup holder
Watertight phone compartment	• USB port
Two sets of LinQ attachment points	Tilt steering
<ul> <li>Wide-angle mirrors</li> </ul>	• Ski tow eye

ROTAX <sup>®</sup> ENGINE	1630 ACE™ - 170	
Horsepower	170 hp	
Intake System	Naturally aspirate	ed
Displacement	1,630 cc	
Cooling	Closed-Loop Coc	ling System (CLCS)
Reverse System	Electronic iBR®*	
Fuel Type	87 octane	
Throttle System	iTC™ (Intelligent	Throttle Control)
Exhaust System	D-Sea-Bel™ syste	em
GAUGE		
Type of Gauge	Large panoramic	7.8" wide LCD display
Main Functions	<ul> <li>BRP Connect</li> <li>Music</li> <li>Weather</li> <li>Bluetooth<sup>†</sup> connectivity</li> <li>Speedometer</li> <li>RPM</li> </ul>	Clock     VTS™     Fuel consumption     Fuel autonomy     Water temperature     Speed statistics     Vehicle hours
iTC System – Mode	• Sport mode • ECO <sup>®</sup> mode	<ul> <li>Trolling mode (slow mode)</li> <li>Speed regulator</li> </ul>
WEIGHT		
Dry Weight	898 lb/407 kg	
WARRANTY		

#### WARRANTY

#### FishPro<sup>™</sup> Trophy 170

#### FEATURE HIGHLIGHTS



**Modular Swivel Seat** Installs in seconds for a game-changing experience. Both the pedestal and backrest stow cleverly away when not in use.



Garmin' 7" Touchscreen GPS & Fish Finder The Garmin 7" touchscreen fish-finder and GPS features an in-hull transducer and mid-CHIRP sonar. Includes token for access to free upgraded regional maps.



**Quick-Connect Livewell** Turn the LinQ Fishing Cooler into a livewell in seconds. An integrated pump constantly feeds fresh water into the reservoir keeping your catch or your bait alive all day.



Rotax<sup>®</sup> 1630 ACE<sup>™</sup> - 170 Engine The Rotax<sup>®</sup> 1630 ACE<sup>™</sup> - 170 combines plenty of naturally aspirated power and economy, meaning the adventure can be exhilarating and prolonged.



ST3 Hull™

An innovative hull that sets the benchmark for rough water handling, stability, and offshore performance.



**Full-Color 7.8" Wide Display** Full-color display with incredible visibility and a new level of functionality. Bluetooth<sup>i</sup> and smartphone app integration provides music, weather, navigation and more.

### **GTR**<sup>™</sup> 230

### Accessible power and performance.



- Rotax<sup>®</sup> 1630 ACE<sup>™</sup> 230
- GTI™ Hull
- BRP Audio Premium System (optional)
- Variable Trim System (VTS<sup>™</sup>)
- Large front storage
- Watertight phone compartment
- LinQ<sup>®</sup> attachment system





#### CAPACITY

Rider Capacity	888
Weight Capacity	600 lb/272 kg
Fuel Capacity	 15.9 US gal/60 L
Glove Box	2.3 US gal/8.8 L
Front Bin	40.2 US gal/152 L
Storage Capacity – Total	42.5 US gal/160.8 L

#### DIMENSIONS

Length (bumper to bumper)	130.6"/331.8 cm
Width	49.2"/125 cm
Height	44.8″/113.7 cm

#### HULL

Туре	GTI™ Hull
Material	Polytec™ Gen 2

#### **OTHER FEATURES**

• iBR – Intelligent Brake & Reverse •	• Footwell carpets • Large swim platform • Tow hook
• wide-angle mintors	

<b>ROTAX® ENGINE</b>	1630 ACE™ - 230	
Horsepower	230 hp	
Intake System	Supercharged witl	h external intercooler
Displacement	1,630 cc	
Cooling	Closed-Loop Cooli	ing System (CLCS)
Reverse System	Electronic iBR®*	
Fuel Type	87 octane	
Throttle System	iTC™ (Intelligent T	hrottle Control)
	 D-Sea-Bel™ system	
Exhaust System	 D-Sea-Bel™ syster 	m
Exhaust System GAUGE Type of Gauge	D-Sea-Bel™ syster	
GAUGE		
GAUGE Type of Gauge	4.5" digital display • Speedometer • RPM	• VTS™ • Fuel autonomy
GAUGE Type of Gauge Main Functions	4.5" digital display • Speedometer • RPM • Clock • Sport mode	• VTS™ • Fuel autonomy • Vehicle hours • Slow mode



#### FEATURE HIGHLIGHTS



**BRP Audio – Premium System** (Optional) The industry's first manufacturer-installed truly waterproof Bluetooth<sup>†</sup> audio system.



VTS<sup>™</sup> (Variable Trim System) Provides handlebar-activated settings so riders can easily find the ideal trim for varying conditions.



Swim Platform with Integrated LinQ System Exclusive quick-attach system on a large swim platform that allows for easy installation of storage accessories.



Rotax<sup>®</sup> 1630 ACE<sup>™</sup> - 230 Engine This powerful engine comes standard with a supercharger and external intercooler. It is optimized to run on regular fuel, which lowers fuel costs.



GTI<sup>™</sup> Hull

This moderate V-shaped hull guarantees a stable, enjoyable ride in variable water conditions. Confident, predictable handling but incredibly playful when you want it to be.



Large Front Storage An impressive 40 gallons of sealed storage space allows riders to safely stow belongings while riding.

### **NEW – EXCLUSIVE EDITION RXP°-X° Apex** 300

The most exclusive high performance PWC on the water.

#### **KEY FEATURES**

- Exclusively available via pre-sale certificate for a limited time
- Rotax<sup>®</sup> 1630 ACE<sup>™</sup> 300 engine
- T3-R<sup>™</sup> hull
- Launch control
- Ergolock<sup>™</sup> R racing seat
- Hydraulic steering damper and redesigned steering column
- Double-angled footwell wedges
- X-sponsons
- Tech Package: BRP Audio Premium System, full color 7.8" wide display and USB port
- Apex Package: Carbon fiber hood and mirrors. Exclusive coloration on handgrips, carpets, stitching, badging, decals. Matching passenger seat and vehicle cover included



**NEW Racing Green** 

#### CAPACITY

Rider Capacity	88
Weight Capacity	400 lb/182 kg
Fuel Capacity	18.5 US gal/70 L
Glove Box	2.56 US gal/9.7 L
Front Bin	37,78 US gal/143 L
Storage Capacity – Total	40.6 US gal/153.7 L

#### DIMENSIONS

Length (bumper to bumper)	130.6"/331.8 cm
Width	49.2"/125 cm
Height	44"/111 cm

#### 

HOLL	
Туре	T3-R Hull™
Material	Fiberglass

#### **OTHER FEATURES**

• iBR – Intelligent Brake & Reverse	<ul> <li>Wide-angle mirrors</li> </ul>
• Extended VTS™ (Variable Trim	<ul> <li>Round handle grips</li> </ul>
System)	Footwell carpets
<ul> <li>• RF D.E.S.S.<sup>™</sup> key</li> </ul>	<ul> <li>Large swim platform</li> </ul>
<ul> <li>Watertight phone compartment</li> </ul>	• Ski tow eye
<ul> <li>LinQ<sup>®</sup> attachment system</li> </ul>	,

<b>ROTAX® ENGINE</b>	1630 ACE™ - 300
Horsepower	300 hp
Intake System	Supercharged with external intercooler
Displacement	1,630 cc
Cooling	Closed-Loop Cooling System (CLCS)
Reverse System	Electronic iBR®*
Fuel Type	91 octane
Throttle System	iTC™ (Intelligent Throttle Control)
Exhaust System	D-Sea-Bel <sup>™</sup> system

.,		
Main Functions	<ul> <li>BRP Connect</li> <li>Music</li> <li>Weather</li> <li>Bluetooth connectivity</li> <li>Speedometer</li> <li>RPM</li> </ul>	<ul> <li>Clock</li> <li>VTS™</li> <li>Fuel consumption</li> <li>Fuel autonomy</li> <li>Speed statistics</li> <li>Vehicle hours</li> </ul>
iTC System – Mode	• Sport mode • ECO® mode • Slow mode	<ul> <li>Speed regulator</li> <li>Launch control</li> </ul>

780 lb/354 kg

#### WEIGHT

Dry Weight

#### WARRANTY

#### **RXP°-X° Apex** 300





**Carbon Fiber Styling** Full carbon fiber hood and mirrors combine with premium badging, decals and color scheme to provide a breathtaking appearance to match its impressive performance.



**Apex Exclusive Features** The Apex only color scheme is complete with color matched hand grips, passenger seat and exclusive Apex branded vehicle cover.



Hydraulic Steering Damper and **Redesigned Steering Column** An industry first, it redefines rider control by reducing input from the water; creating a solid and predictable feel that can be adjusted to rider preference. A reinforced steering column will withstand high performance stress.



Rotax<sup>®</sup> 1630 ACE<sup>™</sup> - 300 Engine The Rotax 1630 ACE – 300 is the most powerful Rotax engine ever, delivering high efficiency and best-in-class acceleration.



A deep-V design that offers unrivaled handling and acceleration and a new level of control at high speed.



Ergolock<sup>™</sup> R System

A narrow seat profile with deep knee pockets and a revolutionary adjustable saddle that allows riders to lock in to the machine like never before.

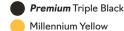
### **RXP°-X**° 300 ≶

### Race-ready performance watercraft, reimagined.



- Rotax<sup>®</sup> 1630 ACE<sup>™</sup> 300 engine
- T3-R™ hull
- Launch control
- Ergolock<sup>™</sup> R racing seat
- Low-rise racing handlebar
- Double-angled footwell wedges
- X-sponsons
- Tech Package: BRP Audio Premium System and full-color 7.8" wide display (optional)





Rider Capacity	88
Weight Capacity	400 lb/182 kg
Fuel Capacity	18.5 US gal/70 L
Glove Box	2.56 US gal/9.7 L
Front Bin	37,78 US gal/143 L
Storage Capacity – Total	40.6 US gal/153.7 L

#### DIMENSIONS

Length (bumper to bumper)	130.6"/331.8 cm
Width	49.2"/125 cm
Height	44"/111 cm

#### HULL

Туре	T3-R Hull™
Material	Fiberglass

OTHED	FEATURES
OTTER	LAIORLS

 iBR - Intelligent Brake & Reverse
 Extended VTS<sup>™</sup> (Variable Trim System)
 RF D.E.S.S.<sup>™</sup> key
 Watertight phone compartment
 LinQ<sup>®</sup> attachment system
 Wide-angle mirrors
 Round handle grips
 Footwell carpets
 Large swim platform
 Ski tow eye

<b>ROTAX® ENGINE</b>	1630 ACE™ - 300		
Horsepower	300 hp		
Intake System	Supercharged with external intercooler		
Displacement	 1,630 сс		
Cooling	Closed-Loop Cooling System (CLCS)		
Reverse System	Electronic iBR®*		
Fuel Type	91 octane		
Throttle System	iTC™ (Intelligent Throttle Control)		
Exhaust System	D-Sea-Bel™ system		
GAUGE			
Type of Gauge	Large panoramic 7.8" wide LCD display (w/audio) 7.6" wide digital display (w/o audio)		
Main Functions	BRP Connect (opt.)     Music (opt.)     Weather (opt.)     Bluetooth     connectivity (opt.)     Speedometer     RPM	Clock     VTS™     Fuel consumption     (opt. w/ audio)     Fuel autonomy     Speed statistics     Vehicle hours	
iTC System – Mode	Sport mode     ECO <sup>®</sup> mode     Slow mode	• Speed regulator • Launch control	
WEIGHT			
Dry Weight	780 lb/354 kg		

#### WARRANTY

**RXP°-X°** 300







Ergolock<sup>™</sup> R System

A narrow seat profile with deep knee pockets and a revolutionary adjustable saddle that allows riders to lock in to the machine like never before.



**BRP Audio – Premium System** (Optional) The industry's first manufacturer-installed truly waterproof Bluetooth<sup>†</sup> audio system.



**Full-Color 7.8" Wide Display** (Optional) Full-color display with incredible visibility and a new level of functionality. Bluetooth and smartphone app integration provides music, weather, navigation and more.



Rotax<sup>®</sup> 1630 ACE<sup>™</sup> - 300 Engine The Rotax 1630 ACE - 300 is the most powerful Rotax engine ever, delivering high efficiency and best-in-class acceleration.



**T3-R Hull**<sup>™</sup> A deep-V design that offers unrivaled handling and acceleration and a new level of control at high speed.



Large Front Storage An impressive 38 gallons of sealed storage space allows riders to safely stow belongings while riding.

# **RXT<sup>®</sup>-X<sup>®</sup>** 300

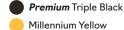
# The ultimate off-shore performance watercraft.



### **KEY FEATURES**

- Rotax<sup>®</sup> 1630 ACE<sup>™</sup> 300 engine
- ST3 Hull™
- Launch control
- iDF Intelligent Debris-Free Pump System
- Ergolock two-piece racing seat
- Tilt steering
- Full-length angled footwell wedges
- X-sponsons
- Tech Package: BRP Audio Premium System, full color 7.8" wide display and USB port





### CAPACITY

Rider Capacity	888
Weight Capacity	600 lb/272 kg
Fuel Capacity	18.5 US gal/70 L
Glove Box	0.8 US gal/2.9 L
Front Bin	25.3 US gal/96 L
Storage Capacity – Total	26.1 US gal/98.9 L

### DIMENSIONS

Length (bumper to bumper)	135.9"/345.1 cm
Width	49.4"/125.5 cm
Height	45.2"/114.7 cm

### HULL

Туре	ST3 Hull™
Material	Fiberglass

### **OTHER FEATURES**

<ul> <li>Seat strap</li> <li>iBR - Intelligent Brake &amp; Reverse</li> <li>Extended VTS™ (Variable Trim System)</li> <li>RF D.E.S.S.™ key</li> <li>Watertight phone compartment</li> <li>LinQ<sup>®</sup> attachment system</li> </ul>	<ul> <li>Knee pads</li> <li>Wide-angle mirrors</li> <li>Handle grips with palm rest</li> <li>Footwell carpets</li> <li>Large swim platform</li> <li>Ski tow eye</li> </ul>
---	--

ROTAX <sup>®</sup> ENGINE	1630 ACE™ - 300	)	
Horsepower	300 hp		
Intake System	Supercharged wit	th external intercoole	
Displacement	1,630 cc		
Cooling	Closed-Loop Coo	ling System (CLCS)	
Reverse System	Electronic iBR®*		
Fuel Type	91 octane		
Throttle System	iTC™ (Intelligent	Throttle Control)	
Exhaust System	 D-Sea-Bel™ syste	em	
GAUGE Type of Gauge	Large panoramic	7.8" wide LCD display	
Main Functions	BRP Connect     Music     Weather     Bluetooth     connectivity     Speedometer     RPM	Clock     VTS™     Fuel consumption     Fuel autonomy     Speed statistics     Vehicle hours	
Main Functions iTC System – Mode	<ul> <li>Music</li> <li>Weather</li> <li>Bluetooth connectivity</li> <li>Speedometer</li> </ul>	<ul> <li>VTS<sup>™</sup></li> <li>Fuel consumption</li> <li>Fuel autonomy</li> <li>Speed statistics</li> </ul>	
	Music     Weather     Bluetooth     connectivity     Speedometer     RPM     Sport mode     ECO® mode	• VTS™     • Fuel consumption     • Fuel autonomy     • Speed statistics     • Vehicle hours     • Speed regulator	

#### WARRANTY

BRP limited warranty covers the watercraft for one year.

**RXT°-X°** 300





**Premium** Triple Black





Ergolock<sup>™</sup> System

A narrow seat profile with deep knee pockets lets riders sit naturally and use the lower body to hold onto the machine for more control.



**BRP Audio – Premium System** The industry's first manufacturer-installed truly waterproof Bluetooth<sup>‡</sup> audio system.



**Full-Color 7.8" Wide Display** Full-color display with incredible visibility and a new level of functionality. Bluetooth<sup>†</sup> and smartphone app integration provides music, weather, navigation and more.



**Rotax<sup>®</sup> 1630 ACE<sup>™</sup> – 300 Engine** The Rotax 1630 ACE – 300 is the most powerful Rotax engine ever, delivering high efficiency and best-in-class acceleration.



**ST3 Hull**<sup>™</sup> An innovative hull that sets the benchmark for rough water handling, stability and offshore performance.



**iDF** - Intelligent Debris-Free system An innovative, industry-first system that allows you to free your pump of weeds and debris with intuitive handlebar-activated controls.


# **Comparative Chart**

	ADVENTURE	REC LITE				RECR	EATION		
	EXPLORER PRO <sup>®</sup>		SPARK <sup>®</sup>		SPARK <sup>®</sup>	ΤΡΙΥΥΤΜ	GTI™	CTU	™ SE
	The ultimate companion for		of-a-kind		Playful t		Style, stability and	More cor	ivenience rt for days
	any adventure.	one			ThayPare	incroter.	some serious fun.		ily fun.
MODELS	Explorer Pro <sup>®</sup> 170	Spark® 2up Rotax® 900 ACE™ – 60	Spark® 2up Rotax® 900 ACE™ – 90	Spark® 3up Rotax® 900 ACE™ – 90	Spark® Trixx™ 2up	Spark® Trixx™ 3up	GTI™ 130	GTI™ SE 130	GTI <sup>™</sup> SE 170
COLORS	NEW Iceland Grey	NEW Manta Green & White		NEW Manta Green Dazzling Blue		White & Reef Blue	2	al & Neon Mint	
					Key featu	205			
	<ul> <li>Rotax<sup>®</sup> 1630 ACE<sup>™</sup> - 170</li> <li>ST3 Hull<sup>™</sup></li> <li>Tech Package: BRP Audio - Premium System, full color 7.8" wide display and USB port (optional)</li> <li>iDF - Intelligent Debris- Free Pump System</li> <li>Garmin' 7" touchscreen GPS &amp; fish finder</li> <li>Touring windshield</li> <li>Heavy duty front bumper</li> <li>Adjustable handlebar riser</li> <li>Explorer touring seat and knee pads</li> <li>Gunwale footrests</li> <li>LinQ<sup>®</sup> Multi Cargo Rack</li> <li>Rear Deck Extension with second LinQ attachment system</li> <li>LinQ Explorer Bag</li> </ul>	iBR® – Intell BRP Audio - w/ 3up only	and playful with most m sengers	platform id-sized cars only): & Reverse, stem (opt. ige bin kit,	<ul> <li>Key features</li> <li>Rotax* 900 ACE<sup>TM</sup> – 90</li> <li>Spark* hull</li> <li>Lightweight and playful platform</li> <li>Able to tow with most mid-sized cars</li> <li>Up to 3 passengers</li> <li>TRIXX<sup>TM</sup> Package: BRP Audio - Portable System (optional), handlebar with adjustable riser, iBR* - Intelligent Brake &amp; Reverse, Extended Range VTS<sup>TM</sup> (Variable Trim System), step wedges, exclusive coloration</li> </ul>		<ul> <li>Rotax<sup>®</sup> 1630 ACE<sup>™</sup> – 130</li> <li>GTI<sup>™</sup> Hull</li> <li>iBR<sup>®</sup> – Intelligent Brake &amp; Reverse</li> <li>Large swim platform with LinQ<sup>®</sup> attachment system</li> <li>Ergolock<sup>™</sup> two-piece seat</li> <li>Large front storage</li> <li>Watertight phone compartment</li> </ul>	<ul> <li>Rotax<sup>®</sup> 1630, – 130/170</li> <li>GTI™ Hull</li> <li>Tech Packag – Premium S – Intelligent System (opti · iBR<sup>®</sup> – Intellig Reverse</li> <li>Variable Trin (VTS™)</li> <li>Slow mode/s regulator</li> <li>Boarding lad</li> <li>Two color option</li> </ul>	e: BRP Audio ystem and iDF Debris-Free onal) gent Brake & a System peed der
					Capacit	/			
RIDERS	3	2	2	3	2	3	3	:	3
WEIGHT	600 lb/272 kg	352 lb/ 160 kg	352 lb/ 160 kg	450 lb/ 205 kg	352 lb/160 kg	450 lb/205 kg	600 lb/272 kg	600 lb	/272 kg
FUEL	18.5 US gal/70 L		9 US gal/30	L	7.9 US g	al/30 L	15.9 US gal/60 L	15.9 US	gal/60 L
TOTAL STORAGE	52.3 US gal/198.9 L	7 US gal/27 L (accessory)	7 US gal/27	L (optional)	7 US gal/27 I	(accessory)	40.3 US gal/152.8 L	40.3 US g	al/152.8 L
					Rotax eng	ine			
ROTAX® ENGINE	1630 ACE™ - 170	900 ACE™ - 60	900 AC	E™ – 90	900 AC	E™ - 90	1630 ACE™ - 130	1630 ACE™ - 130	1630 ACE™ - 170
INTAKE SYSTEM	Naturally aspirated	Nat	urally aspira	ted	Naturally	aspirated	Naturally aspirated	Naturally	aspirated
DISPLACEMENT	1,630 cc		899 cc		899	<sup>o</sup> cc	1,630 cc	1,63	0 сс
REVERSE SYSTEM	Electronic iBR®	Manual reverse kit (accessory)		nic iBR® onal)	Electro	nic iBR®	Electronic iBR®	Electro	nic iBR®
FUEL TYPE	87 octane		87 octane		87 oc	tane	87 octane	87 octane 87 octane	

	TOWS	PORTS			TOURING		
	WAKE™	WAKE™ PRO	GTX™ PRO		GTX™		GTX <sup>™</sup> LIMITED
	Made to make the most of the wake.	Stability, power and music to tow like a pro.	Rental model.		, control a always in s	nd power style.	The standard for high-end touring performance.
MODELS	Wake <sup>™</sup> 170	Wake <sup>™</sup> Pro 230	GTX <sup>™</sup> Pro 130	GTX <sup>™</sup> 170	GTX™ 230	GTX <sup>™</sup> 300	GTX <sup>™</sup> Limited 300
COLORS	Neo Mint	Neo Mint	White & Reef Blue	Eclipse I	Black & Oran	ge Crush	NEW Blue Abyss
		l	Key features	I			
	<ul> <li>Rotax<sup>®</sup> 1630 ACE<sup>™</sup> - 170</li> <li>GTII<sup>™</sup> Hull</li> <li>Tech Package: BRP Audio - Premium System and iDF - Intelligent Debris- Free System (optional)</li> <li>iBR<sup>®</sup> - Intelligent Brake &amp; Reverse</li> <li>Large front storage</li> <li>Watertight phone compartment</li> <li>Boarding ladder</li> <li>Wake Package: LinQ<sup>®</sup> retractable ski pylon, speed-based ski mode, removable wakeboard rack, Wake graphics</li> </ul>	<ul> <li>Rotax<sup>®</sup> 1630 ACE<sup>™</sup> - 230</li> <li>ST3 Hull<sup>™M</sup></li> <li>Tech Package: BRP Audio – Premium System, full color 7.8" wide display and USB port</li> <li>iDF - Intelligent Debris-Free Pump System</li> <li>iBR<sup>®</sup> - Intelligent Brake &amp; Reverse</li> <li>Watertight phone compartment</li> <li>Direct-access front storage</li> <li>Boarding ladder</li> <li>Wake Package: LinQ<sup>®</sup> retractable ski mode, removable wakeboard rack, Wake graphics</li> </ul>	<ul> <li>Rotax<sup>®</sup> 1630 ACE<sup>™</sup> - 130</li> <li>ST3 Hull<sup>™</sup></li> <li>iBR<sup>®</sup> - Intelligent Brake &amp; Reverse (optional)</li> <li>LinQ<sup>®</sup> attachment system</li> <li>18.5 US gal/70 L fuel tank capacity</li> <li>Boarding ladder</li> <li>Direct-access front storage</li> <li>Watertight phone compartment</li> <li>Heavy-duty parts: electrical harness, handlegrips, seat, wear ring, drive shaft and impeller</li> </ul>	<ul> <li>Rotax® 1630</li> <li>ST3 Hull™</li> <li>iDF - Intelli System (op</li> <li>BRP Audio - (opt. on 30)</li> <li>iBR® - Intell</li> <li>VTS™ - Var</li> <li>LinQ® attac</li> <li>Boarding la</li> <li>Direct-acce</li> <li>Watertight</li> </ul>	gent Debris- tional 170 an - Premium Sy 0) ligent Brake riable Trim Sy hment syste dder ess front stor	-Free Pump d 230) ystem & Reverse ystem m rage	<ul> <li>Rotax<sup>®</sup> 1630 ACE<sup>TM</sup> - 300</li> <li>ST3 Hull<sup>TM</sup></li> <li>Tech Package: BRP Audio – Premium System, full color 7.8" wide display and USB port</li> <li>iDF - Intelligent Debris-Free Pump System</li> <li>Direct-access front storage</li> <li>Limited Package: USB port, watercraft cover, storage bin organizer, knee pads, exclusive coloration and more</li> </ul>
			Capacity				
RIDERS	3	3	3		3		3
WEIGHT	600 lb/272 kg	600 lb/272 kg	600 lb/272 kg		600 lb/272 k	9	600 lb/272 kg
FUEL	15.9 US gal/60 L	18.5 US gal/70 L	18.5 US gal/70 L	18	8.5 US gal/70	) L	18.5 US gal/70 L
TOTAL STORAGE	40.3 US gal/152.8 L	26.1 US gal/98.9 L	26.1 US gal/98.9 L	26	.1 US gal/98	.9 L	26.1 US gal/98.9 L
			Rotax engine				
ROTAX® ENGINE	1630 ACE™ - 170	1630 ACE™ - 230	1630 ACE™ - 130	1630 ACE™ - 170	1630 ACE™ - 230	1630 ACE™ - 300	1630 ACE™ - 300
INTAKE SYSTEM	Naturally aspirated	Supercharged with external intercooler	Naturally aspirated	Naturally aspirated		arged with intercooler	Supercharged with external intercooler
DISPLACEMENT	1,630 cc	1,630 cc	1,630 cc		1,630 cc		1,630 cc
REVERSE SYSTEM	Electronic iBR®	Electronic iBR®	Electronic iBR®* (optional)	E	electronic iBI	<b>२</b> ®	Electronic iBR®
FUEL TYPE	87 octane	87 octane	87 octane	87 oc	tane	91 octane	91 octane

# **Comparative Chart**

	SPORT FISHING			PERFORMANCE				
		FishPro™		GTR™	RXP <sup>®</sup> -X <sup>®</sup>	RXP <sup>®</sup> -X <sup>®</sup> APEX	RXT <sup>®</sup> -X <sup>®</sup>	
	Accessible, versatile and all-around fun.	The original game changer. Find yourself a new perspective on sport fishing.	The most advanced sport fishing personal watercraft on the water.	Accessible power and performance.	Race-ready performance watercraft, reimagined.	The most exclusive high performance PWC on the water.	The ultimate off-shore performance watercraft.	
MODELS	FishPro™ Scout 130	FishPro™ Sport 170	FishPro™ Trophy 170	GTR™ 230	RXP®-X® 300	RXP®-X® APEX 300	RXT <sup>®</sup> -X <sup>®</sup> 300	
COLORS	White & Gulfstream Blue	White & Gulfstream Blue	Shark Grey & Orange Crush	Millennium Yellow	Premium Triple Black	NEW Racing Green	Premium Triple Black	
				Key features	'	1		
	<ul> <li>Rotax<sup>®</sup> 1630 ACE<sup>™</sup> - 130</li> <li>GTI<sup>™</sup> Hull</li> <li>iDF - Intelligent Debris-Free Pump System</li> <li>Garmin' 6" GPS &amp; fish finder</li> <li>Trolling mode (slow mode)</li> <li>3 fishing rod holders</li> <li>LinQ<sup>®</sup> fishing cooler (13.5 US gal/51 L)</li> <li>2 LinQ front supports</li> <li>Cup holder</li> <li>Front storage lid organizer</li> </ul>	<ul> <li>Rotax<sup>®</sup> 1630 ACE<sup>™</sup> -170</li> <li>ST3 Hull<sup>™</sup></li> <li>iDF - Intelligent Debris-Free Pump System</li> <li>Garmin' 6" GPS &amp; fish finder</li> <li>BRP Audio - Premium System (optional)</li> <li>5 fishing rod holders</li> <li>Rear Deck Extension with LinQ<sup>®</sup></li> <li>LinQ fishing cooler (13.5 US gal/51 L)</li> <li>Angled gunwale footrests</li> <li>Direct access front storage with bin organizer</li> </ul>	<ul> <li>Rotax<sup>®</sup> 1630 ACE<sup>™</sup> -170</li> <li>ST3 Hull<sup>™</sup></li> <li>iDF - Intelligent Debris-Free Pump System</li> <li>Garmin' 7" touchscreen GPS &amp; fish finder</li> <li>Advanced battery system</li> <li>Modular swivel seat</li> <li>Rear Deck Extension with LinQ<sup>®</sup></li> <li>Quick-connect livewell</li> <li>LinQ fishing cooler (13.5 US gal/51 L)</li> <li>Anchoring system</li> <li>Tech Package: BRP Audio - Premium System, full color 7.8" wide display and USB port</li> </ul>	<ul> <li>Rotax<sup>®</sup> 1630 ACE<sup>TM</sup> - 230</li> <li>GTI<sup>TM</sup> Hull</li> <li>BRP Audio - Premium System (optional)</li> <li>Variable Trim System (VTS<sup>TM</sup>)</li> <li>Large front storage</li> <li>Watertight phone compartment</li> <li>LinQ<sup>®</sup> attachment system</li> </ul>	<ul> <li>Rotax<sup>®</sup> 1630 ACE<sup>TM</sup> - 300 engine</li> <li>T3-R<sup>™</sup> hull</li> <li>Launch control</li> <li>Ergolock<sup>™</sup> R racing seat</li> <li>Low-rise racing handlebar</li> <li>Double-angled footwell wedges</li> <li>X-sponsons</li> <li>Tech Package: BRP Audio – Premium System and full-color 7.8" wide display (optional)</li> </ul>	<ul> <li>Exclusively available via pre-sale certificate for a limited time</li> <li>Rotax<sup>®</sup> 1630 ACE<sup>TM</sup> - 300 engine</li> <li>T3-R<sup>TM</sup> hull</li> <li>Launch control</li> <li>Ergolock<sup>TM</sup> R racing seat</li> <li>Hydraulic steering damper and redesigned steering column</li> <li>Double-angled footwell wedges</li> <li>X-sponsons</li> <li>Tech Package: BRP Audio - Premium System, full color 7.8" wide display and USB port</li> <li>Apex Package: Carbon fiber hood and mirrors. Exclusive coloration on handgrips, carpets, stitching, badging, decals. Matching passenger seat and vehicle cover included</li> </ul>	<ul> <li>Rotax<sup>®</sup> 1630 ACE<sup>™</sup> - 300 engine</li> <li>ST3 Hull<sup>™</sup></li> <li>Launch control</li> <li>iDF - Intelligent Debris-Free Pump System</li> <li>Ergolock two-piece racing seat</li> <li>Tilt steering</li> <li>Full-length angled footwell wedges</li> <li>X-sponsons</li> <li>Tech Package: BRP Audio - Premium System, full color 7.8" wide display and USB port</li> </ul>	
				Capacity				
RIDERS	3	3	3	3	2	2	3	
WEIGHT	600 lb/272 kg	600 lb/272 kg	600 lb/272 kg	600 lb/272 kg	400 lb/182 kg	400 lb/182 kg	600 lb/272 kg	
FUEL TOTAL	15.9 US gal/60 L	18.5 US gal/70 L	18.5 US gal/70 L	15.9 US gal/60 L	18.5 US gal/70 L	18.5 US gal/70 L	18.5 US gal/70 L	
STORAGE	42.5 US gal/160.8 L	39.6 US gal/149.9 L	39.6 US gal/149.9 L	42.5 US gal/160.8 L	40.6 US gal/153.7 L	40.6 US gal/153.7 L	26.1 US gal/98.9 L	
				Rotax engine	· ·			
ROTAX® ENGINE	1630 ACE™ - 130	1630 ACE™ - 170	1630 ACE™ - 170	1630 ACE™ - 230	1630 ACE™ - 300	1630 ACE™ - 300	1630 ACE™ - 300	
INTAKE SYSTEM	Naturally aspirated	Naturally aspirated	Naturally aspirated	Supercharged with external intercooler	Supercharged with external intercooler	Supercharged with external intercooler	Supercharged with external intercooler	
DISPLACEMENT REVERSE	1,630 cc	1,630 cc	1,630 cc	1,630 cc	1,630 cc	1,630 cc	1,630 cc	
SYSTEM	Electronic iBR®	Electronic iBR®	Electronic iBR®	Electronic iBR®	Electronic iBR®	Electronic iBR®	Electronic iBR®	
FUEL TYPE	87 octane	87 octane	87 octane	87 octane	91 octane	91 octane	91 octane	



### Accessories

- 45 Essential Bundles
- 46 Lifestyle Bundles
- 48 LinQ Accessories
- 52 Bags and Storage
- 53 Watersport Accessories
- 54 Steps and Ladde
- 55 Controls and Grips
- 57 Tech Accessories
- 58 Electronics and Electricals
- 62 Body Accessories
- 63 Docking
- 65 Riding Essentials
- 66 Covers

### Sea-Doo Accessories limited warranty\*

### **1-Year** on BRP Accessories

\*Purchased at an authorized BRP dealership/distributor or on a BRP-authorized online store. Unless otherwise stipulated or required by law. Other exclusions may apply. See complete limited warranty or contact your authorized Sea-Doo dealer. This limited warranty does not apply to factory-installed accessories.



### Essential Bundles 🗧



	SKU	NAME	PAGE
	295100330	Safety Equipment Kit	р. 65
~	295100833	Fire Extinguisher	р. 65
STARTER	295100570	Registration Kit Black	р. 65
AF	295101014	Cover	p. 66
S	285998	Airflow PFD	р. 84
	286808	Neoprene Short	р. 93

ADVANCED

PEAK

SKU	NAME	PAGE
295100750	Folding Anchor	р. 64
295100851	295100851 Dock Tie	
295100418	295100418 Snap-in Fenders	
295100944	Snap-in Fenders Installation Kit	р. 64
278003401	RF Programmable D.E.S.S.™ Key	р. 59
295100901	All-Climate Storage Cover	р. 66
9779310	XPS Wash & Wax	р. 78
9779320	XPS Spray Wax with Polymer	р. 78
454665	Long Sleeve Rashguard Performance	р. 95
454478	Adventure Wide Brim Hat	р. 97

SKU	NAME	P/
269502121	Dry Bag – 10 L	p. 52
295100814	Removable Storage Bin Organizer	
295100862	Lid Organizer	p. 52
295100965	Sea-Doo Cooler Bag	p. 52

Note that the price does not include installation requirements and that part numbers may vary depending on vehicle model.

# Lifestyle Bundles 🚊



	SKU	NAME	PAGE
RTS	295100909	LinQ Retractable Ski Pylon	р. 53
Ö	295100838	Wakeboard Rack	р. 53
ß	295100662	Shock Tube	p. 54
Ξ	715007112	LinQ Modular Cargo Box 20 L	p. 48
MA	295100869	Boarding Ladder	p. 54



	SKU	NAME	PAGE
	295100950	LinQ Stackable Fuel Caddy	p. 48
Ц Ц	295100746	Handlebar with Adjustable Riser	р. 55
AN	295100847	Pro-Series Sponson Kit	р. 73
R N	295100845	Top-Loader Intake Grate	р. 73
ERFO	295100846	Pump Seal Kit	р. 73
PER	295100875	Floorboard Wedges	р. 62
	295100810	Ergolock Knee Pads	р. 62

Note that the price does not include installation requirements and that part numbers may vary depending on vehicle model.



	SKU	NAME	PAGE
	269801151	LinQ 13.5 US Gal (51 L) Cooler	р. 50
	295101033	LinQ 13.5 US Gal (51 L) Cooler Extension	р. 50
	295101057	Garmin <sup>†</sup> ECHOMAP™ UHD 72sv GPS	р. 58
	295100972	Garmin <sup>†</sup> GT15M-IH Transducer	р. 58
U	295100991	Secondary Battery Harness Kit	р. 59
FISHING	295100793	Angled Gunwale Footrests	р. 62
S T	295100948	LinQ Front Support (LH)	р. 50
щ	295100949	LinQ Front Support (RH)	р. 50
	295100795	LinQ Rod Holder	р. 50
	295100935	LinQ Cup Holder	р. 50
	715005494	LinQ Modular Cargo Box 10 L	p. 48
	219401110	Thermal Insert for LinQ Modular Cargo Box (10 L)	р. 49

	SKU	NAME	PAGE
	295101015	LinQ Multi Cargo Rack	p. 49
	295101034	LinQ Base Installation Kit	p. 51
	295100950	LinQ Stackable Fuel Caddy	p. 48
	295101009	LinQ Base Installation Kit	р. 51
	295100812	Heated Grips	p. 56
	860202478	LinQ Lock - Pack of 2 with 4 keys	р. 51
R –	715005494	LinQ Modular Cargo Box 10 L	p. 48
Ĕ	715007112	LinQ Modular Cargo Box 20 L	p. 48
ADVENTURE	219401110	Thermal Insert for LinQ Modular Cargo Box (10 L)	р. 49
ģ -	715008110	LinQ Roll-Top Bag	p. 48
	295100948	LinQ Front Support (LH)	p. 50
	295100949	LinQ Front Support (RH)	р. 50
	295100935	LinQ Cup Holder	р. 50
	295100698	LinQ 4.2 US Gal (16 L) Cooler	р. 49
	295100835	Storage Bin Organizer	p. 52
	295100711	BRP Audio-Premium System	р. 57

Note that the price does not include installation requirements and that part numbers may vary depending on vehicle model.

# LinQ Accessories

LinQ Stackable Fuel Caddy - 4 Gallons	Models with LinQ Base Kit		295100950
	Quickly and easily secure installation with the LinQ	. Marin	nized for saltwater use.
Cores	<ul> <li>Query and easily secure instantion with the LinQ accessory system.</li> <li>No-spill spout designed for easy pouring.</li> <li>3.8 US gal (14.5 L) capacity.</li> <li>Allows for added storage by stacking LinQ Roll-Top Bag (715008110).</li> </ul>	Notes: L accessor Fuel cad	inQ Base Installation Kit is required to install LinQ ries when not standard on the watercraft. dies cannot be stacked. Stacking LinQ Roll-Top Bag LinQ Base Installation Kit (295101009).
LinQ Fuel Caddy Replacem	ent Rubber Cap		295100791
C. mark			
LinQ Fuel Caddy Replacem (Not illustrated)	ent Cap and Nozzle		860202529
LinQ Roll-Top Bag	Models with LinQ Base Kit		715008110
	<ul> <li>Fully waterproof roll-top design secures gear tightly.</li> <li>10.6 US gal (40 L) of adjustable capacity.</li> </ul>	the ve	rated handle for easy transportation on/off ehicle. oped with Marinized LinQ Hardware Kit.
una	<ul> <li>Heavy-duty rigid plastic base.</li> <li>Foam-lined bottom for additional protection.</li> </ul>		nQ Base Installation Kit is required to install LinQ ries when not standard on the watercraft.
LinQ Modular Cargo Box 10 L	Models with LinQ Base Kit		715005494
	2.6 US gal (10 L) of hard-sided modular storage capacity.		able with single LinQ bag or additional modular s for the ideal storage solution.
	<ul> <li>Heavy duty construction with weather resistant sealed lid.</li> </ul>		nQ Base Installation Kit is required to install LinQ ries when not standard on the watercraft.
LinQ Modular Cargo Box 20 L	Models with LinQ Base Kit		715007112
- 13	<ul> <li>5.2 US gal (20 L) of hard-sided modular storage capacity.</li> </ul>		able with single LinQ bag or additional modular s for the ideal storage solution.
	<ul> <li>Heavy duty construction with weather resistant sealed lid.</li> </ul>		nQ Base Installation Kit is required to install LinQ ries when not standard on the watercraft.
LinQ Modular Cargo Box			
30 L	<ul> <li>Models with LinQ Base Kit</li> <li>7.8 US gal (30 L) of hard-sided modular storage</li> </ul>	• Stack	<b>715006830</b> able with single LinQ bag or additional modular
	<ul> <li>Heavy duty construction with weather resistant sealed lid.</li> </ul>	boxes Note: Lir	nQ Base Installation Kit is required to install LinQ ries when not standard on the watercraft.

	<ul> <li>Insulated liner.</li> </ul>		
	<ul> <li>Fits very well in the LinQ Modular Box (10 L).</li> <li>Can contain five 473 ml cans or six 355 ml cans.</li> </ul>		
NEW) LinQ Seat Bag	GTI, GTI SE, GTX, GTX Limited, Explorer Pro, GTR, RXT-X, RX Wake, Wake Pro, FishPro Scout, FishPro Sport, FishPro Troph		295101073
	<ul> <li>5 gal (20 L) of UV-resistant storage.</li> <li>Smartly secures behind the passenger seat to maximize rear deck space.</li> <li>Installs in seconds with tool-less LinQ accessory system.</li> </ul>	<ul> <li>with t</li> <li>Extern neces</li> </ul>	oocket primary organization compartments hree zippered openings. nal side pocket for fast access to small sities. ompatible with LinQ Multi Cargo Rack.
NEW LinQ Explorer Bag	Vehicle equipped with LinQ Multi Cargo Rack		295101016
Explans	<ul> <li>26 gal (100 L) of watertight storage.</li> <li>Installs in seconds with tool-less LinQ accessory system.</li> <li>Dedicated boating essentials compartment for registration, license, insurance and more.</li> <li>Exclusive D.E.S.S. key storage.</li> <li>External quick-access pocket for small items like keys and wallets.</li> </ul>	<ul> <li>machi</li> <li>Collap sides.</li> <li>Require</li> </ul>	osible if not fully packed with straps on both
inQ Multi Cargo Rack	GTX, RXT-X, Wake Pro (2018 and up) / GTI, GTI SE, GTR, Waka and up) / RXP-X (2021 and up) / FishPro Scout, FishPro Sport	e (2020	295101015
	<ul> <li>Adds up to 3 times the available LinQ accessory emplacement to your watercraft.</li> <li>Enables multiple LinQ accessory configurations.</li> <li>Provides a larger lounging area or casting platform and easier reboarding.</li> </ul>	<ul> <li>easy ir</li> <li>Two Li base ir</li> <li>Stand</li> <li>Require</li> </ul>	equipped LinQ attachment system for quick, nstallation. inQ Base Installation Kits included. Additiona nstallation kits sold separately (295101034). ard on Explorer Pro. res specific hardware for installation on n models. Must be installed by authorized ealer.
IEW Rear Deck ktension with LinQ	GTX, GTX Limited, RXT-X, Wake Pro		295101026
	<ul> <li>Extend the fun an extra 11.5 inches off the stern and allows for additional storage configurations.</li> <li>Includes six LinQ attachment points to allow for easy LinQ accessory installation and stowing out of the way when not in use.</li> </ul>	<ul> <li>right.</li> <li>Adds</li> <li>water:</li> <li>fishing</li> </ul>	possible configurations: middle, left and/or easier access to the water for swimming and sports or more space for boarding, lounging, g and more. atible with the Ladder.
.inQ 4.2 US Gal (16 L) Cooler	Models with LinQ Base Kit		295100698
A	<ul> <li>Secure, easily installed LinQ-mounted cooler.</li> <li>Premium-quality foam insulation holds ice up to five days.</li> <li>Rotomolded construction for exceptional rigidity and durability.</li> <li>Sealed lid for airtight, weather-tight closure.</li> </ul>	• Marin applic	v duty T-handle latches resistant to marine onments. ized hardware suited for saltwater ations. annot be mounted on the LinQ Stackable Fuel Caddy e Installation Kit is required to install LinQ accessori

LinQ 13.5 US Gal (51 L) Cooler (Double Latch)	RXT, RXT-X, GTX, GTX Limited, Wake Pro (2018 and up) / RXI (2021 and up) / GTI, GTI SE, GTR, Wake (2020 and up), Explor		269801151
	<ul> <li>13.5 US gal (51 L) of insulated, water-resistant capacity.</li> <li>Exceptionally rigid and highly durable with premium-quality foam insulation for optimal ice retention.</li> <li>Sealed cover keeps the heat and water out.</li> <li>Heavy duty external storage pocket adds extra room for non-cooled essentials like utensils, tackle and more.</li> <li>Top features recessed workspace with anti-slip surface ideal for baiting hooks, and includes fish ruler molded into the top for quickly measuring your catch.</li> <li>Two drain plugs for easily emptying water.</li> </ul>	resist water • Pre-m or cup • Angle trollin • LinQ ' (29510 Note: Lir for instau If your w easy reb	holded slots for easy installation of rod holders o holders on each side. In the solution of the perfect multi-rod ng setup where regulations allow. 13.5 US Gal (51 L) Cooler Extension 01033) can be added on top for more storage. In Q Locking Anchor Base Kit (295100858) is required llation on 2018 models and on some 2019 models. atercraft is not equipped with a ladder, adding one for oarding is recommended. loes not fit with LinQ Ski Pylon when in forward
LinQ 13.5 US Gal (51 L) Cooler Extension (Double Latch)	LinQ 13.5 US Gal (51 L) Cooler (Double Latch) (269801151) • Add 5.3 US gal (20 L) of extra storage to your	• Requi	295101033 res LinQ 13.5 US Gal (51 L) Cooler (Double
T	<ul> <li>Add 3.5 US gal (20 L) of excla scolage to your existing 13.5 US gal (51 L) cooler.</li> <li>Fully insulated and easy to install.</li> <li>Ideal, e.g., for separating your lunch from your catch or a separate tackle box.</li> </ul>		) (269801151) for installation.
LinQ Rod Holder	Fits LinQ Front Supports and LinQ 13.5 US Gal (51 L) Coolers		295100795
	<ul> <li>Perfect to safely transport your fishing rods to your favorite fishing spots or for trolling.</li> <li>Features quick attachment system with release lever for easy installation onto/removal from any of the 30 different positions on the LinQ 13.5 Gal (51 L) Cooler or in front of some vehicle using the LinQ Front Supports.</li> </ul>	speci	v holds fishing rod using a molded rubber cap fically designed to quickly secure or remove shing rod using the reel arm.
LinQ Front Support	RXT, RXT-X, GTX, Wake Pro (2018 and up), FishPro (2019-202 Explorer Pro, FishPro Sport, FishPro Trophy	1),	295100948 Left side 295100949 Right side
	<ul> <li>Enables the installation of front-mounted LinQ Rod Holder (295100795) or LinQ Cup Holder (295100935) (sold separately).</li> </ul>		
\$ 7	<ul> <li>Allows for easy access to beverages or rod during trolling without impeding the driver.</li> </ul>		
LinQ Front Support	GTI, GTI SE, GTR, Wake (2020 and up), FishPro Scout		295101039 Left side 295101040 Right side
	<ul> <li>Enables the installation of front-mounted LinQ Rod Holder (295100795) or LinQ Cup Holder (295100935) (sold separately).</li> </ul>		
11	Allows for easy access to beverages or rod during trolling without impeding the driver.		
LinQ Cup Holder			295100935
	<ul> <li>Cup holder fits most beverage containers thanks to flexible fins that adjust to size of beverage.</li> </ul>		

LinQ Lock	Retrofits most LinQ accessories		860201968         Pack of 1 with 2 keys           860202478         Pack of 2 with 4 keys
a p	<ul> <li>Simple way to securely lock most LinQ accessories to your watercraft.</li> <li>Lock cover protects lock from the elements. Corrosion resistant.</li> </ul>		compatible with LinQ 4.2 US Gal (16 L) Cooler, Retractable Ski Pylon and LinQ Box.
LinQ Base Installation Kit	GTI, GTS, GTR (2011-2019) / GTR-X (2017-2019) / RXP (2012- GTX (2016-2017) / RXT-X (2016-2017)	2020)	295100803 295100842
A A	<ul> <li>Allows you to install LinQ mounted accessories on your Sea-Doo watercraft to extend cargo options and journey opportunities.</li> <li>Allow the installation of LinQ accessories to the back</li> </ul>	Coole • Incluc	des 2 LinQ bases and hardware.
(295100803 illustrated)	of your watercraft.	addin	Ir watercraft is not equipped with a ladder, Ig one for easy reboarding is recommended. Dot compatible with rear Speed Tie.
	1		1
inQ Base installation Kit	Spark 2up Spark 3up*		295100883 295100802
295100883 illustrated)	<ul> <li>Allows you to install LinQ mounted accessories on your Sea-Doo watercraft to extend cargo options and journey opportunities.</li> <li>Allows the installation of LinQ accessories to the back of your watercraft.</li> </ul>	Coole • Inclue • If you addin	compatible with the LinQ 13.5 US Gal (51 L) er. des 2 LinQ bases and hardware. In watercraft is not equipped with a ladder, Ing one for easy rebording is recommended.
		"NOL COI	
inQ Base Installation Kit	Fits LinQ Stackable Fuel Caddy		295101009
0*0	<ul> <li>LinQ Base Kit allows select Sea-Doo LinQ accessories to be stacked on top of the LinQ Stackable Fuel Caddy (295100950).</li> </ul>		des 2 LinQ bases and marinized hardware for install.
inQ Base Installation Kit	Fits LinQ Multi Cargo Rack		295101034
00	<ul> <li>LinQ Base Kit allows use of up to three Sea-Doo LinQ accessories simultaneously on the LinQ Multi Cargo Rack.</li> </ul>		des 2 LinQ bases and marinized hardware for install.
LinQ Update Locking Anchor Base Kit			
(Not illustrated)	RXT, RXT-X, GTX, GTX Limited and Wake Pro (2018 and som	,	295100858
	<ul> <li>LinQ bases with locking system for staying in the "up" position while installing LinQ accessories.</li> <li>Required on 2018 models and some 2019 models, to install the LinQ 13.5 Gal (51 L) Cooler.</li> </ul>	• Stanc	ices standard LinQ bases. dard on all vehicles with LinQ (from factory) and up.
Marinized LinQ Hardware k	Kit		295100751
	<ul> <li>Essential upgrade for LinQ Bags when used on watercraft in saltwater.</li> <li>Includes stainless steel LinQ hardware to render your LinQ fully corrosion proof.</li> </ul>	• Not r	k and easy installation. equired for installation of the LinQ Coolers, Roll-Top Bag and LinQ Box.

# Bags and Storage $\gtrsim$

Sea-Doo 14 L Cooler Bag	GTI, GTI SE, GTR, Wake 170 (2020 and up) / GTX, GTX Limited, RXT-X, Wake Pro (2018 and up) / All FishPro models (2019 and up), Explorer Pro	295100965
	storage.       lool         • Waterproof sealed construction.       • Car         • Magnetic top opening for quick access and sure seal when closed.       • Out         • Can hold ice for 2 days.       • Dim	bust outer material for durability with a modern k. Try handles and removable straps for easy nsport to and from the water. tside identification pocket. hensions: 13 $\frac{3}{4}$ " L x 12 $\frac{1}{4}$ " W x 9" H cm L x 31 cm W x 22.5 cm H).
Removable Storage Bin Organizer	RXT, RXT-X, GTX, Wake Pro (2018 and up) / FishPro (2019-2021), Explorer Pro, FishPro Sport, FishPro Trophy GTI, GTI SE, GTR and Wake 170 (2020 and up) / RXP-X (2021 and up) / FishPro Scout	295100732 295100814
SERVICE OF	quality premium-coated synthetic mesh.       insi         • Perfect for storing wet clothes away from the rest of your gear or to transport gear to/from the       • Destermine	ck-attach fasteners to secure the bag in place de the storage bin. signed to be installed with the Storage Bin ganizer (295100835) for a complete set-up 5100732 only).
Storage Bin Organizer	RXT, RXT-X, GTX, Wake Pro (2018 and up) / FishPro (2019-2021), Explorer Pro, FishPro Sport, FishPro Trophy	295100835
	mesh organizer.     Rer       • Perfect for safely storing and organizing smaller     set	igned to be installed in conjunction with the novable Storage Bin Organizer for a complete -up (295100732). ndard on GTX Limited models (2018 and up).
Lid Organizer	GTI, GTI SE, GTR and Wake 170 (2020 and up) / RXP-X (2021 and up / FishPro Scout	) 295100862
SEDASOO	in front compartment. iter	ernal mesh pocket allows you to store more ns while keeping them in view. US gal (6 L) volume.
Dry Bag – 10 L		269502121
0 0	<ul> <li>Watertight bag.</li> <li>Puncture-resistant PVC coated polyester fiber material.</li> </ul>	nforced bottom.
Dry Bag - 25 L		269001936
SELADO		udes a shoulder strap. )-denier resistant polyester with TPU coating.
Front Deflector Lid Kit	Spark	295100865
	<ul> <li>Made of polypropylene, this removable deflector directs water away from the driver's feet and legs for a drier ride.</li> <li>BRP Audio-Portable System compatible.</li> </ul>	

Front Storage Bin Kit	Spark		295100864
in the second se	<ul> <li>Soft-sided design matches the contours of the Spark to maximize storage.</li> <li>7.4 US gal (28 L) capacity.</li> <li>Polyurethane construction protects items from rough waves.</li> </ul>	• BRP A	holes at bottom. udio-Portable System compatible. Deflector Lid Kit is included.
Front Storage Tray	RXP-X (2012-2020) / GTI and GTS (2011-2019) / GTR (201 Wake 155 (2011-2019)	2-2019) /	295100583 <sup>.</sup>
2	<ul> <li>Optimizes storage space.</li> <li>3.2 US gal (12 L) capacity.</li> </ul>		<u>.</u>

# Watersport Accessories 😂

Tow Pro	Spark 3up		295100605	
	<ul> <li>Three accessories in one - a tow pylon, spotter handle and equipment rack.</li> </ul>	<ul> <li>Incluc rope.</li> </ul>	les a strap for conveniently stowing your tow	
	<ul> <li>Add more fun to pulling wakeboarders, wakeskaters and tubers thanks to higher tow point.</li> </ul>		compatible with Spark 3up LinQ Base Ilation Kit (296100802).	
	<ul> <li>Gives the spotter more confidence with ergonomic grab handles.</li> </ul>		ever use the Ski Pylon to tow an inflatable or similar toy se the rear cleat.	
	• Carry your board out to clear water.			
LinQ Retractable Ski Pylon	RXT, RXT-X, GTX, GTX Limited (2018 and up) / GTI, GTI SE, (2020 and up) / All FishPro models (2019 and up), Explorer P		295100909	
1	<ul> <li>High-rise pylon keeps rope out of water for better watersport fun.</li> </ul>		ever use the Ski Pylon to tow an inflatable or similar toy se the rear cleat.	
1	<ul> <li>Features built-in spotter grab handles and retracts out of the way when not in use.</li> </ul>			
T	• Not compatible with LinQ Multi Cargo Rack.			
Strap Replacement Kit			295100740	
0	• Replacement part for LinQ Retractable Ski Pylon.			
Wakeboard Rack	RXT, RXT-X, GTX, GTX Limited, Wake Pro (2018 and up) / GT GTR, Wake (2020 and up) / FishPro Scout	"I, GTI SE,	295100838	
	Easy, safe onboard storage for your wakeboard.	• Sold i	ndividually, each rack holds one wakeboard.	
	<ul> <li>Convenient quick-release button for fast access.</li> </ul>	• Stand	ard on Wake and Wake Pro models.	
2	<ul> <li>EVA foam cushion protects board edge while underway.</li> </ul>		numbers 291003104- 291002864 required for lation on GTI and GTS (2011-2019).	
EGE DEC	<ul> <li>Bungee cord with rubber pads holds board in place while preventing wear on the cord.</li> </ul>		numbers 291003582-291002864 required for lation on RXT and GTX (2010-2017).	
	<ul> <li>Accommodates most sizes and styles of wakeboards and wakeskates.</li> </ul>	(stock	ompatible with angled gunwale footrests < on FishPro Sport, FishPro Trophy and rer Pro).	

#### 54 Accessories / Steps and Ladder

Shock Tube		295100662
SEANDO	<ul> <li>Protects passengers from ski rope kick-back and keeps it away from impellers.</li> <li>Durable nylon covered closed-cell foam.</li> </ul>	
Ski Tow Eye	GTX, GTS, GTI, RXT and GTR	291002351
at	<ul> <li>Replaces existing U-ring for easy towing of skiers and tubes.</li> </ul>	

# Steps and Ladder $\gtrsim$

Boarding Step	Spark	295100642
	Convenient step with knee-friendly surface.	
	<ul> <li>Installs easily on the right side of a Spark and can hold up to 250 lb (113 kg).</li> </ul>	
	<ul> <li>Easily mounts on the transom and can be installed by any authorized Sea-Doo dealer in minutes.</li> </ul>	
	RXT, RXT-X, GTX and Wake Pro (2018 and up) / GTI, GTI SE, GTR and Wake 170 (2020 and up) / RXP-X (2021 and up) / All FishPro models (2019 and up)	295100869
Boarding Ladder	GTI, GTS, GTR (2006-2019) / RXP (2006 - 2020) / RXT-X and GTX (2006-2017)	295100742
	<ul> <li>Retractable boarding step designed for your watercraft.</li> </ul>	
	<ul> <li>Makes boarding from the water much easier.</li> </ul>	
Egent &	<ul> <li>Spring-loaded platform that stays in the "up" position.</li> </ul>	
19	<ul> <li>Direct bolt-on installation, thanks to integrated mounting points on the watercraft.</li> </ul>	

# Controls and Grips pprox

Handlebar with Adjustable Riser	Spark			295100746
T.	<ul> <li>gives you more I Spark and custo personal riding s</li> <li>Quickly adjust st the lower positic extend to maxim riding.</li> <li>Adjustable lengt mm).</li> </ul>	Ind handlebar with adjustable riser everage to easily maneuver the mize your experience to your style. there is a variety of heights - use on for cruising/sitdown riding, or hum height in seconds for stand-up th of 1.6" to 4" (42.5 mm to 103.5 or to make the adjustment, no tool	Spark w - 201 - 201 Spark w - 201 - 201 - 201	mbers you will also need for installation: ithout iBR* 6 and prior: 278003491, 295100702 7 and up: 278003491 ith iBR 6 and prior: 278003490, 295100702 7: 278003490 8 and up: 278003823 ent Brake and Reverse (iBR).
Adjustable Riser	RXP-X (2021 and up	)		295100922
	adjustment leng from stock. • Ergonomically be	ixed extrusion to allow vertical th of +5½ to 3 ⅔ (+16 mm to 92 mm) etter in stand-up riding position. ware required for installation.		
Step Wedges	Spark			295100705
	<ul> <li>Provide more sta tail stand riding</li> </ul>	ability and confidence in different positions.	you to perfo range	ootrest with a 45-degree slope to enable o stand upright on your watercraft when rming tail stands and ultimately expand your of possibilities by making it easier to pull off nore tricks.
Extended Range Variable Trim System (VTS) (Not illustrated)	Spark with iBR (201) stock range)	7 and up - full extended range), (2016 ar	nd prior -	295100704
	exaggerate how	clusive accessory lets you high you can raise the nose or how ry it in the water.	activa	tments are instantaneous thanks to the quick tion switch mounted on the handlebar to allov uning of the watercraft trim angle while riding.
		nge VTS doubles the range of pared to our current standard VTS.	andh	e plug-in connection, and includes switch, cap ardware necessary for installation. ard on Spark Trixx.
	Spark with iBR (201	7 and prior)		278003490
\ <b>A</b> /!!	Spark with iBR (201	8 and up)		278003823
Wiring Harness		er to install the Handlebar with (295100746) and/or RF D.E.S.S Key		278003491 s for either accessory or when using both at ime time, so no need to buy a second harness.
	GTR-X (2016-2019) / RXP-X (2016 and	<ul> <li>277002069 Neon Yellow</li> <li>277002173 Dragon Red</li> <li>277002172 White</li> </ul>		277002139 Millenium Yellow
Handlebar	up) / Spark with Adjustable Riser	277002123 Jungle Green red stainless steel handlebar.		<b>9 277002161</b> Manta Green

Heated Grips	RXT, RXT-X, GTX, GTX Limited, Wake Pro (2018 and up) / RXP-X (2021 and up) / GTI, GTI SE, GTR, Wake (2020 and up) / All FishPro models (2019 and up), Explorer Pro Heated grip harness required to install on other vehicles	295100812
	grip. for ma • 5 levels of heat. • Harne • Slip on to replace existing grips audio	ith Wind Deflectors for handlebar (295100762) aximum performance. ess (278003684) is needed if installed with system or with GARMIN ECHOMAP™ UHD or 62cv GPS.
Heated Grips Harness	Needed for installation on some vehicles: GTX, RXT, Wake Pro (2011-2017) / GTI,GTS, GTR, Wake (2011-2019) / GTR-X (2018-2019) / RXP-X (2018-2020) / Spark	295100906
		<ul> <li>295500976 Blue/Black · Pairs</li> <li>295500979 Red/Black ·</li> <li>Pairs</li> </ul>
		<b>295500981</b> Yellow/Black · Pairs
		295500977 Slate Grey/Black · Pairs
Handlegrips Kit	Fits all watercraft (2000 and up) except Spark (2015 and prior)	<b>⊘ 277001336</b> Slate Grey/Black · Sold individually
	Better control and comfort using dual density rubber design.	
		• 277001946 Black · Right
	GXT, RXT, RXT-X and Wake Pro (2010 and up) / GTI, GTS and Wake	• 277002014 Red · Right
Handlegrip with Palm Rest	(2011 and up) / GTR (2012 and up) / RXP-X (2012 and up) / Spark (2014 and up) / All FishPro models	277001958 Black · Left     277002015 Red · Left
	<ul> <li>Designed and profiled to deliver a much firmer grip with less effort, allowing you greater control and comfort on longer rides, minus the hand fatigue.</li> <li>Sold individually.</li> </ul>	
Performance Handlegrip	Fits all watercraft (2000 and up) except Spark (2015 and prior)	277001624
	<ul> <li>Race-inspired rounded design for superior comfort.</li> <li>Designed for more surface contact with the handlebars for awesome confidence when riding aggressively.</li> <li>Sold individually.</li> </ul>	·

<b>Tech Accessories</b>
-------------------------

BRP Audio-Portable			
System	Spark		295101042
	<ul> <li>50 watt audio system with Bluetooth<sup>†</sup> connectivity.</li> </ul>	• Need	ed if installed in front of the Spark:
8	<ul> <li>Fully submersible and removable, can be used on and off the watercraft.</li> </ul>	requi	: Deflector Replacement Lid (295100870) is red when installing the sound system on 2018 right models with iBP and Convenience Package
	<ul> <li>Front mounted and positioned toward driver for maximum sound clarity.</li> </ul>	or wh	rior models with iBR and Convenience Package en the Front Storage Bin Kit (295100864) or ront Deflector Lid Kit (295100865) is installed.
	<ul> <li>Control pad on the speaker for volume and song adjustment.</li> </ul>		table Riser Retrofit Kit (295100702) is required table Riser Retrofit Kit (295100702) is required
	<ul> <li>Powered with a rechargeable lithium battery that offers 24 hours* of autonomy.</li> </ul>		
	<ul> <li>Support base with quick-attach system is required (295101051).</li> </ul>		
Front Deflector			
Replacement Lid	Spark		295100870
- X	<ul> <li>Required when installing the BRP Audio-Portable System (295101042) on Spark with iBR and Convenience Package (2018 and prior).</li> </ul>	same	ded on 2019 and up models equipped with the feature.
	<ul> <li>Also needed when the Front Storage Bin Kit (295100864) or the Front Deflector Lid Kit (295100865) is installed on the watercraft.</li> </ul>	• To ins	stall the audio system in front of the Spark only.
BRP Audio-Portable System Support Base	Spark		295101051
CEECO THE	<ul> <li>Required to install the BRP Audio-Portable System (295101042).</li> </ul>		
	RXT, RXT-X, GTX, Wake Pro (2018 and up) / FishPro (2019-20 Explorer Pro, FishPro Sport, FishPro Trophy	021),	295100711
BRP Audio-Premium System	GTI, GTI SE, GTR and Wake 170 (2020 and up) / RXP-X (2021 FishPro Scout	and up) /	295100839
	<ul> <li>Fully integrated Audio System with Bluetooth connectivity.</li> </ul>		te control pad on left speaker to quickly and change songs and volume.
	<ul> <li>Fully submersible.</li> </ul>	<ul> <li>Music</li> </ul>	c will play even after engine is turned off.
CTD			s harness (278003684) if installed with the in ECHOMAP™ UHD 72sv or 62cv GPS or ¤d grips.
USB Port	RXT, RXT-X, GTX, Wake Pro (2018 and up) / RXP-X (2021 an GTI, GTI SE, GTR, Wake (2020 and up) / All FishPro models up), Explorer Pro		295100710
	<ul> <li>Allows you to charge your devices like phone and action camera.</li> </ul>		
A-C	<ul> <li>USB charger equipped with a smart module that detects the amperage your phone needs so you always enjoy consistent charge time and never have to worry about frying your device.</li> </ul>		

### **Electronics and Electricals**

### Garmin<sup>†</sup> ECHOMAP™ UHD 72sv GPS



### RXT, RXT-X, GTX, Wake Pro (2019 and up) / GTI, GTI SE, GTR and Wake 170 (2020 and up) / RXP-X (2021 and up), Explorer Pro

- Bright, sunlight-readable 7" (17.8 cm) touchscreen.
- Transducer not included, provides GPS function only.
- Features a quick-release bail mount for quick installation and removal.
- Preloaded worldwide basemaps and compatible with Bluechart® G3 coastal charts (sold separately)

# Pro 295101057 Share data and maps with select ECHOMAP devices on your network.

- Use built-in Wi-Fi<sup>®</sup> to pair with the free ActiveCaptain<sup>™</sup> app for access to OneChart<sup>™</sup>, smart notifications, Garmin Quickdraw<sup>™</sup> Community data and more.
- Standard on FishPro Trophy model.

Garmin <sup>†</sup> GT15M-IH Transdue	cer		295100972
2	<ul> <li>Garmin's GT15M-IH In-Hull Mid-band CHIRP Transducer provides accurate depth readings even at high speed.</li> <li>Ideal for watercraft that want to install the transducer inside a fiberglass hull and not on the transom.</li> <li>It can be used with a hull deadrise angle between 0 and 25 degrees and is excellent for watercraft traveling at high speeds.</li> </ul>	vesse • The 8 mid-b has a • Requi GPS.	I installation, no need to drill through the I; no drag. -pin transducer with 4 plastic tanks features -pand CHIRP traditional sonar (85-165 kHz) and power rating of 600 W. ires Garmin <sup>†</sup> ECHOMAP™ UHD 72sv or 62cv lard on FishPro Trophy model.
Garmin <sup>†</sup> ECHOMAP™ UHD 62cv GPS with GT15M-IH Transducer	RXT, RXT-X, GTX, Wake Pro (2019 and up') / GTI, GTI SE, GT Wake 170 (2020 and up) / RXP-X (2021 and up), Explorer Pro		295101090
	<ul> <li>Bright, sunlight-readable 6" (15.2 cm) monitor.</li> <li>Includes transducer for Garmin CHIRP traditional sonar.</li> <li>GT15M-IH In-Hull Mid-band CHIRP Transducer provides accurate depth readings even at high speed.</li> <li>Ideal for watercraft that want to install the transducer inside a fiberglass hull and not on the transom.</li> <li>Features a quick-release bail mount for quick installation and removal.</li> <li>Includes free regional navigation map token.</li> <li>Preloaded worldwide basemaps and compatible with Bluechart ® G3 coastal charts (sold separately).</li> </ul>	Active notifi and m • Share or ST • Need BRP A • Stanc mode	e waypoints and routes with other ECHOMAP RIKER <sup>†</sup> units. s Harness (278003684) if installed with the audio-Premium System or with heated grips. lard on FishPro Sport and FishPro Scout ls. 8 models, see your certified BRP dealer to validate
Garmin <sup>†</sup> ECHOMAP™ UHD 62cv GPS	RXT, RXT-X, GTX, Wake Pro (2019 and up') / GTI, GTI SE, GT Wake 170 (2020 and up) / RXP-X (2021 and up), Explorer Prc		295101091
	<ul> <li>Bright, sunlight-readable 6" (15.2 cm) monitor.</li> <li>Transducer not included, provides GPS function only.</li> <li>Features a quick-release bail mount for quick installation and removal.</li> <li>Includes free regional navigation map token.</li> <li>Preloaded worldwide basemaps and compatible with Bluechart ® G3 coastal charts (sold separately)</li> <li>Use built-in Wi-Fi to pair with the free ActiveCaptain<sup>†</sup> app for access to OneChart<sup>†</sup>, smart notifications, Garmin Quickdraw<sup>†</sup> Community data and more.</li> </ul>	or ST • Need BRP A	e waypoints and routes with other ECHOMAP RIKER <sup>†</sup> units. s Harness (278003684) if installed with the Audio-Premium System or with heated grips. 8 models, see your certified BRP dealer to validate bility.

Secondary Battery	GTI, GTI SE, GTR and Wake 170 (2020 and up) / FishPro Scou	it	295100990
Harness Kit	RXT, RXT-X, GTX and Wake Pro (2018 and up) / FishPro (2019 Explorer Pro, FishPro Sport, FishPro Trophy	9-2021),	295100991
295100990 illustrated)	<ul> <li>Allows you to add a second unit to your dual battery setup.</li> <li>Will give you the extra juice you'll need to power electrical components like the BRP Audio-Premium System or Garmin Echomap GPS for longer periods.</li> </ul>		Letter in the second separately (410301203).
Battery Charger/Maintain	er		715005061
	<ul> <li>Fully automatic 3 amp battery charger/maintainer.</li> <li>Keeps stored lead-acid batteries charged.</li> <li>Charges and maintains small batteries.</li> <li>Microprocessor controlled multi-stage charging for added precision, safety and battery life.</li> <li>Auto-voltage detection.</li> <li>Automatically detects 6 or 12 volt batteries.</li> <li>Float mode monitoring automatically maintains</li> </ul>	<ul> <li>safety</li> <li>Displation</li> <li>Pression progrism</li> <li>Meetsion</li> <li>efficient</li> <li>Contemport</li> </ul>	attachment hangs outside the work area for y and convenience. ay/on button. the display button to show the charge
	<ul> <li>optimum battery charge.</li> <li>Reverse hook-up protection helps protect battery and charger from damage.</li> </ul>	cap, c	owner's manual.
RF Programmable D.E.S.S.™ Key Kit	Spark		295100945
	<ul> <li>Digitally Encoded Security System (D.E.S.S) key's ball-and-socket design provides riders with easy and quick starts every time.</li> <li>Anti-theft technology, the key communicates with the vehicle wirelessly, so the vehicle starts only when the key code matches the vehicle, for ultimate peace of mind.</li> <li>The RF Programmable D.E.S.S. Key can also be programmed to limit the speed of the watercraft, enabling first time users and less experienced operators to learn how to operate while gaining the necessary confidence and control.</li> <li>Can be used as replacement key or second key.</li> <li>Includes RF Programmable D.E.S.S. Key kits, harness now sold separately.</li> </ul>	- Spa - Spa 201 201 - Spa 201 201	mbers you will also need for installation: ark without iBR*: 278003491 ark with iBR: I7 and prior: 278003490 I8 and up: 278003823 ark Trixx: I7 and prior: 278003490 and 278003195 I8 and up: 278003823 and 278003195 ent Brake and Reverse (iBR).
RF Programmable D.E.S.S.™ Key	All vehicles with D.E.S.S. key (2015 and up)		278003401 Green (Learning Key) 278003400 Yellow 278003402 Black 278003403 Orange
200	<ul> <li>Digitally Encoded Security System (D.E.S.S) key's ball-and-socket design provides riders with easy and quick starts every time.</li> <li>Anti-theft technology, the key communicates with the vehicle wirelessly, so the vehicle starts only when the key code matches the vehicle, for ultimate peace of mind.</li> </ul>	progr enabli opera neces • Color progr	F Programmable D.E.S.S. Key can also be ammed to limit the speed of the watercraft, ing first time users and less experienced ators to learn how to operate while gaining the sary confidence and control. options facilitate differentiation between the ammed keys. be used as replacement key or second key.
Programmable D.E.S.S.™ Key	DI and 4-TEC models (2014 and prior) All models (2014 and prior)		278002203 (Learning Key) 278002199
200	<ul> <li>Digitally Encoded Security System (D.E.S.S) key snaps on the vehicle easily and provides riders easy and quick starts every time.</li> <li>Anti-theft technology, the key communicates with the vehicle wirelessly, so the vehicle starts only when the key code matches the vehicle, for ultimate peace of mind.</li> </ul>	progr enabl opera neces	rogrammable D.E.S.S. Key can also be rammed to limit the speed of the watercraft, ing first time users and less experienced ators to learn how to operate while gaining the sary confidence and control. be used as replacement key or second key.

12-Volt Outlet and Installation Kit	Spark / GTI, GTS, GTR, Wake 155 (2019 and prior) / RXP-X ( prior) GTX and RXT without suspension and Wake Pro (2016-2017)		295100577 295100675
S)	<ul> <li>Use this 12V outlet to charge your phone or GPS unit.</li> <li>Equipped with waterproof cover to prevent water infiltration.</li> </ul>		
Ski and X Package Module (Not illustrated)	RXT, RXT-X, GTX, GTX Limited, Wake Pro (2018 and up) / G 2019) / GTI SE, GTI Limited, GTR, Wake (2018 and up) / All models (2019 and up), Explorer Pro		295100857
	<ul> <li>One module that includes both Ski and X Package functions.</li> <li>Activates ski mode: Offers a choice of different preset acceleration curves for perfect launch every time when towing a skier or wakeboarder, plus steady tow speed.</li> </ul>	Xpack the X • User- • Simpl	ates X package functions on gauge. See kage module description to find out what are features that it unlocks on your vehicle. friendly interface on gauge. e plug-in connection. des hardware necessary for installation.
X Package Module (Not illustrated)	RXT, GTX, GTX Limited, Wake Pro (2018 and up) / GTI (2018 GTI SE, GTI Limited, GTR, Wake (2018 and up) / All FishPro (2019 and up), Explorer Pro		295100757
	<ul> <li>User-friendly interface on gauge.</li> <li>Simple plug-in connection.</li> <li>Includes hardware necessary for installation.</li> </ul> Note: Harness (278002569) and 3-Amp Fuse (710001008) are required to install on 2011 to 2017 models.	GTR an • Avera mode more For GTI feature • Lap ti avera	<ul> <li>K, RXT and Wake Pro (2018 and up), GTI, GTS, d Wake 155 (2020 and up) the features are: ge and top speed/RPM display unlocks launch control and the complete VTS range (50% range).</li> <li>, GTS, GTR and Wake 155 (2011-2019) the s are: mer, fuel time and distance to "empty", ge and top speed/RPM display and engine erature.</li> </ul>
Ski Module (Not illustrated)	GTI (2018-2019) / GTI SE, GTI Limited, GTR (2018 and up) / RXT-X, GTX Limited (2018 and up), Explorer Pro	RXT,	295100756
	<ul> <li>Activates ski mode.</li> <li>Offers a choice of different preset acceleration curves for perfect launch every time when towing a skier or wakeboarder, plus steady tow speed.</li> <li>User-friendly interface on gauge.</li> </ul>	• Incluc	e plug-in connection. Jes hardware necessary for installation. Inness (278002569) and 3-Amp Fuse (710001008) are to install on 2011 to 2017 models.

### **DEPTH FINDERS**

- Display the water depth below the hull.
- Plug-and-play connection.
- Standard on GTX Limited models.

#### MODEL YEAR SKU Spark 2014 and up\* 295100679 GTI 90, GTS 90 [Polytec Hull] 2017-2019\* 295100679 GTI, GTR, GTR-X [Fiberglass Hull] 2011-2017 295100679 2018-2019 295100927 GTI [Polytec Hull] 2019\*\* 295100927 Wake 2011-2017 295100679 2018-2019\*\* 295100927 GTI 90\*, GTI 130, GTI SE, GTR, Wake 170 2020 and up 295100872 GTX, Explorer Pro 2011-2017 295100679 2018 and up 295100927 GTX iS/S/aS 2011-2017 295100679 GTX Limited 2011-2017 295100679 2018 and up 295100927 RXT, RXT-X 2011-2017 295100679 2018 and up 295100927 RXT iS, RXT-X aS 2011-2016 295100679 RXP, RXP-X 2012-2017 295100679 295100927 2018 and up Wake Pro 2011-2017 295100679 2018 and up 295100927

### **BILGE PUMP KITS**

- Keeps engine compartment dry for added peace of mind.
- Includes all necessary items for installation (bilge pump, mounting bracket, bilge fitting, hose and hardware).
- Plug and play installation: Plugs directly to watercraft fuse box.

MODEL	YEAR	SKU
Spark	2014 and up	295100497
GTI, GTI SE, GTS, GTR [Fiberglass Hull]	2011-2019	295100681
GTI, GTS [Polytec Hull]	2011-2019	295100497
Wake	2011-2017*	295100681
	2018-2019	295100497
	2020 and up	295101035
GTI, GTI SE, GTR	2020 and up	295101035
FishPro (All models)	2019 and up	295101035
GTX	2010-2015**	29510068
	2016-2017	295100678
Explorer Pro, GTX, GTX Limited	2018 and up	295101035
RXT, RXT-X	2010-2015**	29510068
	2016-2017	295100678
	2018 and up	295101035
RXP-X	2012-2015**	29510068
	2016-2017	295100678
	2021 and up	295101035
Wake Pro	2010-2015**	29510068
	2016-2017	295100678
	2018 and up	295101035

\*Electric Connection Kit (295100599) required for installation.

\*\*Mounting Bracket (278002495) required for installation.

\*For 2014\* and 2015\*\* models, see your certified BRP dealer to match the right kit to your watercraft.

Electric Connection Kit	All Spark models, GTI 90 (2017 and up)	295100599
-	<ul> <li>A very convenient and safe way to add electrical accessories.</li> </ul>	
	<ul> <li>Plug-and-play connection.</li> </ul>	
	<ul> <li>Required in order to install the Depth Finder on specific models (refer to the Depth Finders table).</li> </ul>	

Body Acce	ssories 🗮	******
NEW Touring Windshield	GTX, GTX Limited, RXT-X, Wake Pro, FishPro Sport, FishPro Trophy	295101017
	, ,	les windshield support, bag and Allen wrench sy transportation and installation.
Wind Deflectors for Handlebar	GTX, RXT, RXT-X, and Wake Pro (2010 and up) / GTI, GTS and Wake (2011 and up) / GTR and RXP-X (2012 and up) / Spark (2014 and up)	295100762
	<ul> <li>Design delivers better protection and great style.</li> <li>Protection from cold wind and water splashes.</li> <li>Sold in pairs.</li> </ul>	·
	RXT, RXT-X, GTX and Wake Pro (2018 and up) / FishPro (2019-2021), Explorer Pro, FishPro Sport, FishPro Trophy RXT, RXT-X, GTX and Wake Pro (2018 and up) / FishPro (2019-2021), Explorer Pro, FishPro Sport, FishPro Trophy	<b>295100744</b> Silver <b>295100804</b> Black
Ergolock Knee Pads	Spark	295100810 Black
	<ul> <li>Allow you to rest your knees on a comfortable pad.</li> <li>Help keep your legs locked in place on the Ergolock System.</li> <li>To be combined with the Floorboard Wedges for improved balance on the vehicle.</li> </ul>	
	RXT, GTX and Wake Pro (2018 and up) / FishPro (2019-2021), FishPro Sport, FishPro Trophy, Standard on RXT-X (2018 and up), Explorer Pro	295100745
	GTI, GTI SE, GTR, Wake 170 (2020 and up) / FishPro Scout, Standard on RXP-X (2021 and up)	295100926
Floorboard Wedges	Spark	295100875
11/1	<ul> <li>Designed for high performance riding, extended angled floorboard wedges will keep all riders and passengers firmly planted, comfortable and secure.</li> <li>When used in conjunction with our Ergolock Knee Pads, the wedges ensure everyone can enjoy the full capabilities of the watercraft.</li> </ul>	
Angled Gunwale Footrests	RXT, RXT-X, GTX and Wake Pro (2018 and up)	295100793
A STATE	on the upper outside edge of the footwell on each side of the watercraft. Stand	ct the paint finish on the edge of the footwells abrasion caused by fishing. lard on FishPro and Explorer Pro models. ompatible with Wakeboard Holder.
Mirrors	Spark	295100881
$\bigcirc$		ex lens for wide angle view. n pairs.

Comfort Seat	Spark 2up	295100893
	<ul> <li>Seat specially designed to increase riding comfort on extended rides.</li> <li>Features a formed and larger sitting surface for better weight spread and stability in rough water.</li> </ul>	<ul> <li>Constructed with soft foam.</li> <li>Direct replacement of the standard seat.</li> </ul>
Comfort Seat	Spark 3up	295100894
SC.	<ul> <li>Seat specially designed to increase riding comfort on extended rides.</li> <li>Features a formed and larger sitting surface for better weight spread and stability in rough water.</li> </ul>	<ul> <li>Constructed with soft foam.</li> <li>Direct replacement of the standard seat.</li> </ul>
Passenger Seat	RXP-X (2021 and up)	295100923
	<ul> <li>Only way to have a passenger on a stock RXP-X.</li> <li>Two grab options for passengers, side and middle.</li> </ul>	<ul> <li>No tools required for installation – simply remove driver cushion, unclip base, clip on passenger seat</li> </ul>
Fishing Seat	RXT, RXT-X, GTX and Wake Pro (2018 and up), Explorer Pro	295100882
	<ul> <li>Designed for ease of movement from driver position to passenger for fishing.</li> </ul>	Fits all watercraft colorations.
100	<ul> <li>Optimized for fishing facing sideways with increased lateral stability when combined with the Angled Gunwale Footrests (295100793).</li> </ul>	



Snap-in Fenders	Fit on all watercraft	295100418
12	these easy to install and remove fenders designed (29	uires Snap-in Fenders Installation Kit 100550, 295100729 or 295100944) to install on lels other than Spark.
	mount in the entired enet	ent pending. I in pairs.
	<ul> <li>The Snap-in Fenders float and the high-visibility orange color keeps them in sight.</li> </ul>	
Snap-in Fenders Installation Kit	RXP-X (2012-2020) / GTI, GTR and GTS (2011-2019) / GTX, RXT, RXT-X and Wake Pro (2010-2017)	295100550
	<ul> <li>Lets you enjoy the fastest, easiest way to install protective fenders on your watercraft.</li> </ul>	
	<ul> <li>Not required for Spark models.</li> </ul>	
Snap-in Fenders Installation Kit	RXT, RXT-X, GTX and Wake Pro (2018 and up) / FishPro (2019-2021) Explorer Pro, FishPro Sport, FishPro Trophy	295100729
0.01	<ul> <li>Lets you enjoy the fastest, easiest way to install protective fenders on your watercraft.</li> </ul>	
	<ul> <li>Not required for Spark models.</li> </ul>	

Snap-in Fenders Installation Kit	GTI, GTR and Wake 170 (2020 and up) / RXP-X (2021 and up) / FishPro Scout		295100944
	<ul> <li>Lets you enjoy the fastest, easiest way to install protective fenders on your watercraft.</li> <li>Not required for Spark models.</li> </ul>		
Speed Tie	GTX, RXT, RXT-X, Wake Pro (2018 and up)		295100885
	providing the ultimate in convenient, quick and secure docking.	1⁄4 incl at froi	o use, integrated rope management system. n (6.4 mm) double braided rope, 5.2 feet (1.6 m nt and 9 feet (2.8 m) at rear. ve locking for worry-free docking.
Speed Tie	Explorer Pro, FishPro (2019-2021), FishPro Sport, FishPro Trop	hy	295100924
-	providing the ultimate in convenient, quick and secure docking.	1⁄4 incl m) at 1	o use, integrated rope management system. n (6.4 mm) double braided rope, 11.5 feet (3.5 front. ve locking for worry-free docking.
	Secol.		295100496
Speed Tie	Spark GTR (2012-2019) / GTI, GTI SE and GTS (2011-2019) / GTX with suspension (2010-2017) / Wake Pro (2017 and prior) / RXT and without suspension (2010-2017) / Wake 155 (2010-2019)	nout RXT-X	295100680'
	<ul> <li>providing the ultimate in convenient, quick and secure docking.</li> <li>A must-have accessory that frees up storage space and ensures you have a dock line at all times.</li> </ul>	length Stand	ard equipment on the GTX Limited models and prior).
Folding Anchor			295100750
	coating. • Perfect for temporary mooring of watercraft and	line bu a nylo	les a 25' (7.62 m) marine grade rope with an in- uoy, heavy-duty stainless steel snap hook, and n storage case. act enough for the storage compartment.
Sandbag Anchor			295100661 Yellow
SECTOR S	febric conclusion of bolding on estimated 45 lb (20 kg)		f-inch nylon strap (4.9 m x 1.3 cm). c hook attachment and molded floater.
Dock Tie			295100851
SC	<ul> <li>Moor your watercraft with this floating Sea-Doo shock cushioned nylon rope.</li> <li>Provides security to keep your watercraft and dock attached.</li> <li>One per package.</li> </ul>		

Manual Reverse Kit	Spark without iBR	295100596	
	<ul> <li>This kit can be easily added to your Spark and will help immensely in docking maneuvers and trailer loading.</li> </ul>		
	<ul> <li>A lever located on the left side makes it easy to engage reverse and avoid the need for aggressive or dangerous maneuvers.</li> </ul>		
Fender		295100877	
	<ul> <li>Polyform strength and dependability with a vinyl valve system for quick, flexible adjustment of firmness.</li> </ul>		

### • One 16" fender and one rope per package.

# Riding Essentials 🚞

Son 2

Safety Equipment Kit		295100330			
	<ul> <li>This kit includes all the essentials for your watercraft.</li> </ul>				
1 110	<ul> <li>• 50' (15 m) of buoyant heaving line, bailer, whistle and</li> </ul>				
	<ul> <li>SO (15 m) of buoyant neaving line, baller, whistle and watertight flashlight.</li> </ul>				
<b>N</b>					
Whistle		295500554			
	• Pea-less whistle.				
	<ul> <li>Produces an extremely loud, high, penetrating sound that can be heard over long distances.</li> </ul>				
	• Unaffected by water; just clear with one quick blow.				
Fire Extinguisher		295100833 White			
	• A requirement for any watercraft.				
	<ul> <li>Designed to fit in any fire extinguisher case holder.</li> </ul>				
	<ul> <li>Ideal for grease, oil and electrical fires.</li> </ul>				
	• US and Canadian Coast Guard approved.				
	3" (7.6 cm) All watercraft	<b>295100570</b> Black			
	3" (7.6 cm) All watercraft	295100578 Light Grey			
Registration Kit	4" (10.2 cm) All watercraft $\cdot$ Meets international laws	295100631 Black			
605600	<ul> <li>High-quality UV-resistant registration kit.</li> </ul>				
19500	• Easy to install without deformation, with a glue that will adhere to all surfaces, including Spark.				
	<ul> <li>Available in two contrasting colors that meet mandatory re</li> </ul>	egulations for height and size.			
E CALINA					
Blank Sheet for Stickers		<b>295100654</b> White			
	<ul> <li>Apply this self-adhesive sheet on your vehicle so you can ad stickers.</li> </ul>	ad your own regional or other personalized			

# Covers

	GTX, RXT-X, Wake Pro (2019 and up) / GTI, GTR, Wake (202 / RXP-X (2021 and up) / All FishPro models (2019 and up)	20 and up)	295100901	
All-Climate Storage Cover	Spark 2up, Spark 3up		295100905	
	<ul> <li>Protects watercraft surfaces from elements, dust, dirt, sun fading and more during storage.</li> <li>100% waterproof plastic extrusion construction.</li> <li>Fused seams prevent leaking during rain or snow.</li> </ul>	<ul> <li>Specifically designed for the perfect fit for easy installation and removal.</li> </ul>		
	<ul> <li>Air vents allow circulation and prevent moisture build up.</li> </ul>			

### **Covers Key Features**

- Weather-resistant trailering cover protects your watercraft during storage and transportation.
- $\cdot\,$  Made of heavy-duty UV-resistant solution-dyed polyester canvas.
- Soft inner lining prevents panel abrasion.

- Areas prone to higher wear are reinforced with a layer of double canvas.
  A perfect fit for your watercraft, with or without installed Sea-Doo
- accessories.

  Standard on GTX Limited models.



1 Yellow fabric indicates handle insertion points.

- 2 Zippered openings allow easy access to mooring cleats.
- 3 Zippered opening permits easy access to the glove box 3.1, front storage 3.2 and for refueling 3.3.
- 4 Zippered opening accommodates LinQ accessories on the rear deck with the cover in place.
- 5 Patented air release vent system for trailering.

- 6 Side hooks secure the cover while trailering.
- 7 Zippered opening allows the use of tie-downs for securing covered watercraft on the trailer.
- 8 Speed tie ready.
- 9 Fish finder and GPS ready.

Features may vary depending on watercraft model cover.

l i i i i i i i i i i i i i i i i i i i	MODEL	1	2	3.1	3.2	3.3	4	5	6	7	8	9	COLORS	SKU
NEW Explorer Pro	Explorer Pro	•	•				•	•					Black	295101032
GTX, RXT models	GTX S, GTX Limited S (2012-2017)		•					٠	•	٠	•			295100718
with suspension	RXT iS, GTX iS, GTX Limited iS (2009-2016)	•	•					•	•	•	•		Black/ Light Grey	280000460
	RXT-X aS (2011-2016)	٠	٠					٠	٠	٠				280000586
GTX, RXT, Wake Pro, FishPro models	RXT, RXT-X, GTX, Wake Pro (2018 and up)	•	•	•	•	•	•	•	•	•	•	•	Black	295101014
without suspension	GTX S, GTX Limited, RXT, RXT-X (2010-2017)	٠	•					•	•	•	•		Black/ Light Grey	295100719
	Wake Pro (2010-2017)	٠	٠					٠	•	٠	•		Black	295100720
	FishPro Sport, FishPro Trophy	٠	٠	٠	٠	٠	٠	٠	•	•		٠	Black	295100925
RXP-X, GTR-X models	RXP-X (2012-2020)	٠	٠					٠	•	•	•		Black/ Light Grey	295100721
	GTR-X (2017-2019)	٠	٠					٠	•	•	•			295100721
	RXP-X (2021 and up)	٠	٠		٠	٠	٠	٠	•	•	•		Light Grey	295100889
GTS, GTI, GTR, Wake models, FishPro Scout	GTS, GTS Rental, GTI, GTI SE, GTI Limited (2011-2019)	٠	•					•	•	•	•		Black/	295100722
	GTR (2012-2019)	٠	٠					٠	•	•	•		Light Grey	295100723
	Wake (2011-2019)	٠	٠					٠	•	•	•		Black	295100724
	GTI, GTI SE, GTR, Wake 170 (2020 and up)/FishPro Scout	٠	•		•	•	•	٠	•	•	•	•	Black	295100928
Spark models	Spark 2up		•	•		٠		٠	•	٠	•		Black	295100912
	Spark 3up	٠												295100789

Note: For prior model years, ask your dealer for details.



### Notes

NOTES		



# Parts & Maintenance,

## Parts & Maintenance

- 71 Replacement Parts
- 73 Performance Accessories
- 74 Maintenance Products
- 75 Engine Oils
- 76 Functional Fluids
- 77 Lubricants
- 78 Cleaning Products



### 1-Year on BRP Parts

\*Purchased at an authorized BRP dealership/distributor or on a BRP-authorized online store. Unless otherwise stipulated or required by law. Other exclusions may apply. See complete limited warranty or contact your authorized Sea-Doo dealer. This limited warranty does not apply to factory-installed accessories.



# Replacement Parts 🚞

Battery 18 amps (HTX20L-FA)	18 amps, Wet (HTX20L-FA)		296000449
And	<ul> <li>OEM Sea-Doo battery made from absorbed glass mat (AGM) offering longer storage life and better performance than standard wet batteries.</li> </ul>	batte	tory filled permanently sealed/non-spillable ry for maintenance free use (no need to check or add water).
Lift Kit			295100758
	<ul> <li>Accurately lifts and positions your watercraft with a lift kit of nylon webbing and vinyl-coated steel lift plates.</li> <li>Lifting capacity of 1,200 lb (544 kg).</li> <li>Allows lifting from both straight and angled positions.</li> </ul>		
	Outside diameter: 26 mm. Height: 6 mm		271001920
Sacrificial Anodes	Outside diameter: 26 mm. Height: 13 mm		271001813
	protect parts of your personal watercraft that are underwater from galvanic corrosion.	contr • Inspe	nic corrosion can cause major damage if not olled. ct your sacrificial anode at least once a month. ce it when it is 50% depleted.
Sacrificial Anodes	1/4-18 NPT Anode for intercooler on models 260 and 300 hp ( and up).	2016	271001942
	protect parts of your personal watercraft that are underwater from galvanic corrosion.	contr • Inspe	nic corrosion can cause major damage if not olled. ct your sacrificial anode at least once a month. ce it when it is 50% depleted.
Supercharger Repair Kit	Fits all 215, 255 and 260 hp models		420881102
0 0 0 0	<ul> <li>Complete kit to rebuild your supercharger.</li> <li>Made of quality Sea-Doo genuine parts and metal washers to increase reliability.</li> </ul> See your certified BRP dealer to match the right parts to your watercraft.		

### IMPELLERS



High-performance impellers designed specifically to enhance engine performance and calibration. Offer perfect fit with wear ring and driveshaft components.

ENGINE	MODEL	YEAR	SKU
	Spark	2014 and up	267000948
60/90	GTI GTS GTI SE 90	2017-2019	267000919
	GTI 90	2020 and up	267001046
	GTI 130&155 GTI SE 130&155 GTS 130	2009-2019	267000940
	GTI 130 GTI SE 130	2020 and up	267001044
	GTI Pro GTX Pro	2020/2021	267001076
130/155	Wake 155	2011-2017	267000940
	wake 155	2018-2019	267001019
	GTX 155	2011-2017	267000943
	GTX S 155	2018- 2019	267001019
	FishPro 155	2019	267001019
	FishPro Scout 130	2022	267001044
170	GTI SE 170 GTX 170 Wake 170 FishPro 170 FishPro Sport 170 FishPro Trophy 170	2020 and up	267001044
	GTR 215	2014-2016	267000801
215	GTX 215 GTX Limited 215 Wake Pro 215	2011-2016	267000756
	GTR 230 GTR-X 230	2017-2019	267000957
	GTX Limited 230 Wake Pro 230	2017	267000954
230	GTX 230	2018	267001021
200	GTX Limited 230 Wake Pro 230 RXT 230	2019	267001038
	GTX 230 GTX Limited 230 Wake Pro 230	2020 and up	267001045
	GTX Limited iS & S 260	2012-2016	267000945
	RXP-X 255	2009-2011	267000994
	RXP-X 260	2012-2015	267000984
255/260	RXT- X 260 RXT IS 255 & 260	2009-2010	267000974
	RXT 260 RXT AS 260 RXT IS 260	2011-2017	267000945
	GTX Limited RXT-X 300	2016 and up	267000951
300	RXP-X 300	2016-2020	267000951
	RXP-X	2021 and up	267001050

### WEAR RINGS



- Simple, cost-effective way to keep the pump system operating like new.
- $\cdot\,$  Restore tight clearance to your impeller.
- Reduce cavitation and recover lost performance caused by a worn ring.

MODEL	YEAR	SKU
Spark	2014-2022	267000925
GTI 90	2017-2022	267000897
GTI SE 90	2017-2018	267000897
GTI Pro	2020	267001036
GTI/GTI SE 130	2009-2022	267000419
GTI SE 155	2009-2019	267000419
GTR 215	2012-2016	267000372
GTR 230 (all models)	2017-2022	267000917
GTS 90	2017-2019	267000897
GTS 130	2011-2016	267000419
GTS Pro 130 (Europe)	2011	267000419
GTS RENTAL 130	2014-2015	267000419
GTX 155	2009-2019	267000419
GTX S 155	2009-2017	267000419
GTX 170	2021-2022	267000419
GTX 215/255/260	2009-2017	267000372
GTX 230	2018	267000372
	2019-2022	267000917
GTX Limited 230	2017 -2021	267000917
GTX Limited 300	2016 -2022	267000917
GTX Pro	2020	267001036
FishPro Sport, FishPro Scout, FishPro Trophy	2019-2022	267000419
RXP-X (all models, except 300 hp)	2009-2015	267000372
RXP-X 300	2016-2022	267000917
RXT (all models, except 300 hp)	2009-2018	267000372
RXT 230	2019	267000917
RXT-X 300	2016-2022	267000917
Wake 155	2009-2019	267000419
Wake 170	2021-2022	267000419
Wake Pro 215	2011-2016	267000372
Wake Pro 230	2009-2018	267000372
Wake Pro 230	2019-2022	267000917

See your certified  $\ensuremath{\mathsf{BRP}}$  dealer to match the right parts to your watercraft.

See your certified BRP dealer to match the right parts to your watercraft.

## Performance Accessories ≲



Top-Loader Intake Grate	Spark		295100845	
	<ul> <li>Intake grate with unique wing design for enhanced acceleration and top speed.</li> <li>Deep side rails improve straight line stability and handling.</li> </ul>	<ul> <li>Durable black race coating protects from corror</li> <li>IJSBA race legal.</li> <li>Pump Seal Kit (295100846) is required to fully unlock the benefits of the grate.</li> </ul>		
Pump Seal Kit	Spark		295100846	
?!>	<ul> <li>Location specific, molded inserts fill voids in intake grate shoe that can bleed air into pump causing cavitation.</li> <li>Allows for a positive seal for maximum performance.</li> <li>Required when installing the Top-Loader Intake Grate (295100845).</li> </ul>			
Pro-Series Sponson Kit	Spark		295100847	
B B B B B accus an Accus B B B B accus an Accus Accus accused	<ul> <li>Race proven Pro-Series Sponsons will dramatically improve the handling of your watercraft with their superior blade and backing plate design.</li> <li>Includes a bulletproof mounting system that features a solid backing plate and four anchor points with billet aluminum inserts in sponson fins.</li> </ul>	of influ	on depth is adjustable to control the amount Jence they have on the craft. Istallation, uses original mounting studs.	
Front and Rear Deck Hardware Upgrade Kit	Spark		295100849	
	<ul> <li>Includes 31 washers for front and rear deck, plus one extra washer.</li> <li>Sturdy stainless steel washer kit directly replaces the original plastic deck washers.</li> <li>Provides an awesome cosmetic upgrade along with increased durability.</li> </ul>	provid • A must	ion machined washers are electropolished, ing excellent fit and finish. t for repeatedly removing and replacing your or regular maintenance and inspection.	
Main Deck Hardware Upgrade Kit	Spark		295100848	
	<ul> <li>Includes 22 washers for main (center) engine access deck, plus one extra washer.</li> <li>Sturdy stainless steel washer kit directly replaces the original plastic deck washers.</li> <li>Provides an awesome cosmetic upgrade along with increased durability.</li> </ul>	provid • A must	ion machined washers are electropolished, ing excellent fit and finish. t for repeatedly removing and replacing your or regular maintenance and inspection.	
	230 hp (2020 and up), 300 hp (2016 and up)		267001060	
	GTI, GTS, Wake, GTX 130, 155 and 170 (2011 and up) Spark		267000800 295100649	
Stainless Steel Wear Ring	GTR 215 (up to 2016), RXT and GTX 260 (2009-2017), RXT an 230 (2017-2018), RXT and GTX 215 (2009-2017)	d GTX	296000431	
99	<ul> <li>Strong and durable stainless steel replacement wear ring.</li> <li>Resists debris damage and corrosion.</li> </ul>	freque • Direct Note: Plea	mended if watercraft usage includes ent beaching or shallow and swift water riding. replacement and easy press-in installation. ase contact your nearest Sea-Doo dealer for suggest- prices of these products.	
Anti-Debris Water Intake Grate	GTI, GTS and Wake (2011-2019)		271001948	
202	<ul> <li>Protects jet pump assembly and cooling system by blocking rocks and debris larger than 0.39" (10 mm).</li> <li>Helps avoid damage and premature wear of the impeller and the wear ring.</li> </ul>	• Recom freque	elps reduce algae accumulation. Imended if watercraft usage includes Int beaching or shallow and swift water riding. t a slight performance reduction.	



295100219 Refill 1 US gal (3.785 L) 295100220 Refil 1 quart (946 ml) 295100218 Concentrate with dispenser 1 quart (946 ml)

415129403

Salt-Away<sup>†</sup>

line.

- Mixed with water, it washes away the salt and leaves a protective coating on the surface to prevent rust and corrosion.
- Can also be used for trailer wash and maintenance.

Salt-Away <sup>†</sup> - Dispenser Unit	;	295100221
•	1	1
	Spark (Standard on 2015 and up models)	295100555
Flush Kit	For watercraft that do not yet have a "T" fitting and don't have the threaded water outlet on the ride shoe.	295500068
	<ul> <li>A must to help keep your engine corrosion-free and to maximize performance.</li> </ul>	
	<ul> <li>Kit includes all necessary components for a hassle- free flush.</li> </ul>	
Flush Adapter		295500473
	<ul> <li>For most watercraft models with a threaded water outlet fitting on the ride shoe.</li> </ul>	

Coupler Hose		295500258
0	<ul> <li>For most watercraft models that already have a "T" fitting.</li> <li>Also for watercraft models that use the flush adapter on the ride shoe water outlet</li> </ul>	
	DCP-R8E KR9E-G	707000246 296000421

NGK<sup>†</sup> Spark Plugs




• BRP dealers carry the full line of premium NGK Spark Plugs for Sea-Doo watercraft.

CR8EB

**977925**0 Rotax 900 ACE engine 9779251 Rotax 1500 cc or more

engine





### XPS 4T 5W-40 Synthetic Blend Oil Change Kit

- Ultra-convenient "all-in-one" oil change kit saves
- time and money.
- Includes XPS Synthetic Blend Oil, oil filter, O-rings and washer.

XPS 4T 5W40 Synthetic E	9779133 1 qt / 0.946 L 9779134 1 US gal / 3.785 L	
254 40	<ul> <li>Designed for high-performance off-road, on-road and PWC 4-stroke engines, including turbo or supercharged powersport engines.</li> </ul>	<ul> <li>Provides superior engine and transmission protection against rust and corrosion even in extreme conditions.</li> </ul>
	<ul> <li>Off-road formula with premium antiwear and anti- corrosion additives.</li> </ul>	

### XPS 2T PWC Synthetic Blend Oil



- Designed for all fuel injection, carbureted, oil injection or premix 2-stroke personal watercraft.
- $\cdot\,$  Provides low smoke, easy cold starting.

9779465 1 qt. / 0.946 L 9779466 1 US gal / 3.785 L

• Ensures maximum protection against corrosion and wear by keeping engine parts lubricated and clean.

XPS 2T Racing Synthetic Oil				

- Designed for all fuel injection, carbureted, oil injection or premix 2-stroke personal watercraft.
- Provides low smoke, easy cold starting.
- 9779181 1 US gal / 3.785 L
  Ensures maximum protection against corrosion and wear by keeping engine parts lubricated and clean.

9779180 1 qt. / 0.946 L

## **Functional Fluids**

### **Extended Life Pre-Mixed Coolant**



- Antifreeze/Coolant contains the correct dilution and the necessary additives to prevent corrosion and inhibit cavitation in BRP cooling systems.
- Long-life, 5-year formula specially formulated for BRP vehicles.

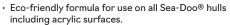
### 9779150 1 qt. / 0.946 L

- Superior heat transfer.
- Ideal replacement for vehicles that normally use a 2-year antifreeze/coolant (green).
- 5 years (orange).

Synthetic Grease			<b>977970</b> 2 14 oz. / 400 g	
	Recommended for marine applications.			
	<ul> <li>This synthetic grease provides the best wear protection and water resistance available.</li> </ul>			
Synthetic Jet Pump Oil			<b>977922</b> 1 6 fl. oz. / 178 ml	
	<ul> <li>Synthetic Jet Pump Oil uses a unique combination of synthetic base stocks and additives that allow higher loads, superior shear stability and reduced oxidation compared to other synthetics and conventional API GL-5 oils.</li> </ul>			
	<ul> <li>Recommended for use in Sea-Doo jet pump requiring oil.</li> </ul>			
Jet Pump Bearing Grease (Not illustrated)			<b>977970</b> 3	
	<ul> <li>Specially made for high performance jet propulsion systems.</li> </ul>			
	<ul> <li>High-performance grease formulated to resist and repel water.</li> </ul>			
	<ul> <li>Prevents the spread of surface oxidation which causes rust and corrosion.</li> </ul>			
Anti-Corrosive Lubricant			9779166 14 oz. / 400 g · US 9779167 14 oz. / 400 g · CAN	
	<ul> <li>Multipurpose lubricant that can also be used to prevent rust, corrosion and moisture intrusion.</li> </ul>			
	<ul> <li>It contains extreme pressure additives that work as an all-around lubricant for just about anywhere lubrication is needed.</li> </ul>			
XPS Storage Oil			<b>977917</b> 3 12 oz. / 350 g	
	<ul> <li>High-performance fogging oil designed to protect internal engine parts from rust and corrosion.</li> </ul>	Protects engines during non-use or storage.		
· · · · · · · · · · · · · · · · · · ·	<ul> <li>It coats engine internals throughout out the whole storage period and is burned away through combustion when engine is started.</li> </ul>	• Burns complete upon start-up. h		
Fuel Stabilizer			<b>977917</b> 1 8 fl. oz. / 236 ml	
	<ul> <li>Ethanol-compatible and will stabilize fuel in your tank to keep it from breaking down and causing hard starting, throttle hesitation and poor run quality.</li> </ul>	power syster	ol attracts moisture, and this product contains ful anti-corrosion additives to protect fuel n components. nts problems associated with E10 fuels.	

## **Cleaning Products**

### Sea-Doo® Hull Cleaner




- 9779309 22 fl. oz. / 650 ml
- Deep cleaning formula is safe on acrylic surfaces, fiberglass, gelcoat and painted surfaces of your hull.



- including acrylic surfaces. • Effective on waterline stains, algae, rust, scum and
- more, it dissolves grime without heavy scrubbing.

9779313 22 fl. oz. / 650 ml

			<b>977931</b> 3 22 fl. oz. / 650 ml		
All-Purpose Cleaner & Degr	easer		<b>977931</b> 4 2 qt. / 1.89 L		
	<ul> <li>Works above and below deck on tough stains, grease and grime.</li> <li>Effective on vinyl for mold and mildew too.</li> <li>This fast-acting phosphate free eco-friendly formula is safe on all boat surfaces.</li> </ul>				
Multi-Surface & Glass Clean	er		<b>977931</b> 6 22 fl. oz. / 650 ml		
7	<ul> <li>Waterless all-purpose polymer cleaning solution for vinyl, paint, glass, plastic and chrome.</li> </ul>				
	Removes grime easily and leaves a thin protective layer, making future cleaning easier.				
<u>.</u>	• Dries quickly with no streaks or marks left behind.				
Wash & Wax			<b>977931</b> 0 16 fl. oz. / 473 ml <b>977931</b> 1 2 qt. / 1.89 L		
	<ul> <li>One step wash and wax is eco-friendly and biodegradable.</li> </ul>	• Low s	uds formula rinses easily.		
100	<ul> <li>Contains wax and polymers to leave a brilliant shine.</li> </ul>				
	<ul> <li>Safe and effective for all boat surfaces including non-skid, vinyl and canvas.</li> </ul>				
Wax & Sealant Nano-Polyme	r		<b>977931</b> 9 16 fl. oz. / 473 ml		
A star	<ul> <li>Premium polish and sealant for gelcoat, fiberglass and painted surfaces using nanotechnology for surface penetration and adhesion.</li> </ul>	<ul> <li>Unmatched resistance to marine contaminants like UV rays, salt spray, water spots, bird droppings and insects.</li> </ul>			
a'	<ul> <li>Superior blend of two cross linked polymers, pure wax and silicone for the ultimate shine and long- lasting protection.</li> </ul>				
Vinyl & Plastic UV Protectan	t		<b>977931</b> 7 16 fl. oz. / 473 ml		
T	Powerful UV blockers protect boat surfaces.		ct for synthetic and natural rubber, plus it on fiberglass, gelcoat and most plastic.		
	<ul> <li>Leaves a clean, non-greasy, satin finish that restores color and luster and prevents fading and cracking.</li> </ul>		static properties repel dust and grime.		
Spray Wax with Polymer			<b>977932</b> 0 16 fl. oz. / 473 ml		
1	<ul> <li>This nanotechnology approach combines polymers and wax for superior shine and protection that penetrates and adheres better to outperform other waxes.</li> </ul>	surfac surfac the el	remium product is perfect for acrylic ces, fiberglass, gelcoat, paint or plastic boat ces for a long-lasting protective barrier from ements including the sun's UV rays. to use even in direct sunlight.		
Fabric Waterproofing			<b>977932</b> 1 22 fl. oz. / 650 ml		
7	<ul> <li>Restores and preserves boat canvas and fabrics to keep them performing like new.</li> </ul>		or natural and synthetic fibers, does not affect bric's feel, color or breathability.		
	<ul> <li>Unique fluoropolymer formula restores water repellency, adds UV protection, stain protection and prevents color fading and premature aging of boat fabrics.</li> </ul>				



## Apparel

- 81 PFD Size Chart
- 82 PFD Guide
- 84 Personal Flotation Device
- 88 Neoprene Guide
- 90 Get the Performance look
- 91 Neoprene riding gear
- 94 What to Wear on Your First Ride
- 95 Rashguards
- 97 UV Protection
- 98 Headwear
- 100 Get the Adventure look
- 101 Footwear
- 103 Eyewear
- 104 Handwear
- 105 Fun in the sun
- 106 A Day on the boat
- 107 Sportswear
- 112 Play & Licensing Products
- 116 Sizing Chart



## PFDs are more inclusive than ever! All styles are now unisex!

Sizing recommendation Men's Women's Size equivalent equivalent XS XS S S S Μ Μ L Μ L XL L 2XL XL XL 2XL 2XL 3XL 3XL 3XL 4XL

# Pick the Perfect PFD

Lots of options, tons of safety. Whether you're getting wet and wild or heading out on a long, easy cruise, we've got the right PFD for you.

All our PFDs have large armholes for riding comfort and are Coast Guard approved!



	<b>AIRFLOW</b> For ultimate comfort	<b>FREEDOM</b> For freedom of movement	<b>EXPLORER</b> For any adventure
COMFORT LEVEL			
EASE OF MOVEMENT			
PRICE	\$ \$	\$ \$ .	\$ \$ .
SIZING	Unisex One size down for women's	Unisex One size down for women's	Unisex One size down for women's
MATERIAL	Ecoprene	Ecoprene	Ripstop Nylon
FIT	Athletic Fit	Athletic Fit	Regular Fit





Image: Second				
Unisex     Unisex     Teens & kids     Kids       One size down for women's     One size down for women's     Polyester     Polyester				
One size down for women's         One size down for women's           Polyester         Polyester         Ecoprene         Polyester	\$	\$	\$ \$ .	\$
			Teens & kids	Kids
Regular Fit Regular Fit/Dual Size Athletic Fit Regular Fit	Polyester	Polyester	Ecoprene	Polyester
	Regular Fit	Regular Fit/Dual Size	Athletic Fit	Regular Fit

## Personal Flotation Device ≶

### UNISEX - PERSONAL FLOTATION DEVICE



Black (90)



Grey (09)

NEW Sea-Doo Airflow PFD 285984 XS, S, M, L, XL, 2XL, 3XL Black (90)

**NEW Airflow PFD** 285998 XS, S, M, L, XL, 2XL, 3XL

Our most popular PFD. Lightweight, low-profile ecoprene design for all-day comfort.

- Environmentally friendly ecoprene material that is rubber free, flexible, lightweight, breathable and quick dry.
- Vest interior constructed of eco-friendly 100% PVC-free Gaia foam.
- AIRFLOW SYSTEM: Interior EVA molding that keeps the life jacket's surface away from the skin.
- LUMBAR COMFORT ZONE: Extra foam padding to minimize the pressure on your lower back while bolstering support.
- MESH PANEL: Drain away excess water for quick drying and thermal regulated comfort.
- Comfortable fit.
- YKK front zipper.
- Side panels in stretch lining fabric for improved comfort.
- Loop at back neck to attach your Sea-Doo goggles to your vest.
- D-ring for key lanyard.
- Sea-Doo and BRP branded versions.



AIRFLOW SYSTEM Keeps the life jacket's surface away from the skin for a drier, more comfortable ride.



LUMBAR COMFORT ZONE Extra padding to minimize the pressure on your lower back and bolster support.



**MESH PANEL** Drain away excess water for quick drying and thermal-regulated comfort.





Lava Red (17)

Hi-Vis Yellow (26)

NEW Sea-Doo Airflow Sunset Edition PFD 285988 XS, S, M, L, XL, 2XL, 3XL

Blue (80)



285980 XS, S, M, L, XL, 2XL, 3XL

PFD designed to give the wearer maximum mobility and exceptional comfort.

- Environmentally friendly ecoprene material that is rubber free, flexible, lightweight, breathable and quick dry.
- Combination of PVC and polyethylene foam inserts.
- · LUMBAR COMFORT ZONE: Extra foam padding to minimize the pressure on your lower back while bolstering support.

Black (90)

Sea-Doo Explorer PFD

285964 XS, S, M, L, XL, 2XL, 3XL, 4XL

- MESH PANEL: Drain away excess water for quick drying and thermal regulated comfort.
- Comfortable fit.
- YKK front zipper.
- · Segmentations at front and back for better comfort and ease of movement.
- Side panels in stretch lining fabric for improved comfort.
- Loop at back neck to attach your Sea-Doo goggles to your vest.
- D-ring for key lanyard.





Green (70)

**NEW Explorer PFD** 285996 XS, S, M, L, XL, 2XL, 3XL, 4XL

Adventure-ready PFD with pockets and added safety features.

- Heavy-duty rip-stop nylon material.
- Polyethylene foam inserts.
- Segmented foam at lower back for increased comfort while seated.
- Camera mount.
- Whistle.
- Handheld VHF radio holder.
- Loop at back neck to attach your Sea-Doo goggles to your vest.
- D-ring for key lanyard.
- Multiple pockets.
- · Sea-Doo and BRP branded versions.



NEW Sea-Doo Freedom Stream PFD 287001 XS, S, M, L, XL, 2XL, 3XL

### **UNISEX - PERSONAL FLOTATION DEVICE**





Navy (89)

Black (90)



Grey (09)

**NEW** Sea-Doo Motion PFD 285976 XS, S, M, L, XL, 2XL, 3XL, 4XL

Ice (38)

PFD with a ultra-durable polyester outer shell.

- Heavy-duty nylon material.
- Polyethylene foam inserts.
- Segmented foam at back bottom for increased comfort while seated.
- Armholes cut large for riding comfort.
- · Loop at back neck to attach your Sea-Doo goggles to your vest.
- · Shell: 100% nylon.
- Insulation: 100% expandable polyethylene.



Blue (80)

### NEW Sea-Doo Navigator PFD 285974 XS, S/M, L/XL, 2XL/3XL

PFD with a ultra-durable polyester outer shell.

- Loop at back neck to attach your Sea-Doo goggles to your vest.



Orange (12)

NEW Type II Adult Life Jackets – 4 pack 285982 Onesize UNITED STATES ONLY 287000 Onesize CANADA ONLY

Set of four orange Type II life jackets for boating.

- · Ideal in calm, inland areas for boating, not approved for PWC.
- Fits adult 90lb+, 30"-50" chest.
- PFDs come in a clear storage bag that features a mesh opening for ventilation and a carrying strap for easy transport.
- · Shell: 100% polyester.
- Insulation: 50% PVC, 50% expandable polyethylene.



Yellow (10)

**NEW** Sea-Doo Throwable Foam Cushion 287006 Onesize UNITED STATES ONLY

U.S. Coast guard approved Type IV throwable flotation device.

- · Polyester outer shell withstands abrasion.
- Color: Yellow.
- · Throwable flotation device that can be used as a comfortable seat cushion

· Polyethylene foam inserts.

### · Dual-sized for easy sharing. Comfortable fit. Hi-Vis Yellow (26)

- Armholes cut large for riding comfort.
- D-ring for key lanyard.
- Shell: 100% polyester.
- Insulation: 100% expandable polyethylene.

### JUNIOR AND KIDS' - PERSONAL FLOTATION DEVICE



Hi-Vis Yellow (26)

### NEW Sea-Doo Junior Freedom PFD 285972 L (55-88 lb) (25-40 kg)

PFD made of ultra-durable ecoprene outer shell for kids.

- Environmentally friendly ecoprene material that is rubber free, flexible, lightweight, breathable and quick dry.
- · Ease of movement.
- Secure and comfortable silhouette.
- Combination of PVC and polyethylene foam inserts.
- · YKK front zipper.
- Armholes cut large for riding comfort.
- · Shell: 100% polyester.
- Insulation: 50% PVC, 50% expandable polyethylene.

### **KIDS' - PERSONAL FLOTATION DEVICE**



Navy (89)

Sea-Doo Kids' Sandsea PFD 285949 S (0-30 lb) (0-14 kg) UNITED STATES ONLY 285951 S (0-30 lb) (0-14 kg) CANADA ONLY

PFD made of heavy-duty polyester outer shell for kids.

- Heavy-duty polyester material.
- · Polyethylene foam inserts.
- Armholes cut large for comfort.
- · Life jacket size Small: comes with Coast Guard approved pillow. Certified for general boating use, not PWC.
- Coast Guard approved.
- · Shell: 100% polyester.
- Insulation: 100% expandable polyethylene.
- \*The Large version does not have a strap between the legs.



Sea-Doo Kids' Sandsea PFD **285950** M (33-55 lb) (15-25 kg), L (55-88 lb) (25-40 kg)\*



287004 M (33-55 lb) (15-25 kg)

PROTECTIC WARMTH PRICE SIZING

# Neoprene Guide

Designed for the Sea-Doo PWC life. Whether you are heading out for a full day of fishing, riding at high speeds or just cruising around, make sure to always be protected against the elements with our neoprene offering.

Our neoprene riding gear provides exceptional protection and comfort on every ride.

	EXPLORER	NEOPRENE	3 MM ESCAPE
	<b>RIDING JACKET</b> For any adventure	<b>RIDING JACKET</b> For colder days;	SHORTY WETSUIT Protection against
		ultimate protection from the elements	the elements, built for speed
ЛС			
	\$ \$ \$	\$ \$	\$ \$
	М	М	M/F
	Cold weather adventures. Fishing. Performance.	Cold weather. Performance. Recreation.	Moderate temperatures. Performance.





MONTEGO JACKET & PANTS Ultimate protection for performance riders

\$ \$ \$ O

M/F Cold weather. Performance speed protection. Water intrusion protection.



**NEOPRENE SHORTS** Great protection and comfort on high-intensity rides



**PROTECTIVE UNDERSHORTS** Breathable and lightweight first layer protection

:	M/F
	\$ \$ 🗆 🗖

Moderate weather. Water intrusion protection.

M/F

\$ \$

Warm weather. Water intrusion protection.

## GET THE PERFORMANCE LOOK THE ULTIMATE GEAR FOR YOUR HIGH-SPEED RIDES

1

### MEN

 Montego Jacket 286817\_89

Short Sleeve Rashguard Performance 454666 57

Sea-Doo Choppy Shorty Gloves 446333\_83

(NEW) Sea-Doo Surfing Cap 454674\_90 5 Montego Pants 286818\_90

(NEW) Sea-Doo Riding Boots 444260\_90

Sea-Doo Sand Polarized Floating Sunnies 448746\_95

Sea-Doo Airflow Sunset Edition PFD 285988\_80



### WOMEN

Ladies' Montego Pants 286820\_90

Ladies' Montego Jacket 286821\_41

Sea-Doo Lagoon Polarized Floating Sunnies 448747\_36

(NEW) Ladies
 One-Piece-Suit Rashguard
 454672\_41

Sea-Doo Choppy Shorty Gloves 446333\_74

Sea-Doo Airflow Sunset Edition PFD 285988\_17

IS (NEW) Sea-DooRiding Boots444260\_90

## **Neoprene riding gear**

### **MEN'S - NEOPRENE RIDING GEAR**



Charcoal Grey (07)

### NEW Explorer Riding Jacket 286815 S, M, L, XL, 2XL, 3XL

3/2 mm neoprene riding jacket built for adventure.

- · 90% neoprene, 10% nylon.
- 3mm Glideskin neoprene shoulder yokes.
- Loose fit silhouette
- · Designed to be worn over your PFD
- · Center back slit to help with movement.
- Multi-use pockets with webbing, reflective welding and D-ring.
- · Adjustable hood & adjustment velcro wrist.
- YKK auto lock durable front zipper.
- Key loop in right hand pocket.



Black (90) Lava Red (17)

Montego Jacket 286817 S, M, L, XL, 2XL

- 3/2 mm Neoprene Montego Jacket.
- 90% neoprene, 10% nylon.
- · Athletic fit.
- Integrated 2 mm Glideskin neoprene band in bottom hem.
- YKK auto lock durable front zipper.
- Raw edges at cuffs and collar.
- Contrast flatlock stitch construction prevents chafing.
- UV protection.



Navy (89)

### 3 mm Escape Shorty Wetsuit 286788 XS, S, M, L, XL, 2XL, 3XL

3/2 mm wetsuit for ultimate protection and comfort in moderate temperatures.

- 90% neoprene stretch fabric, 10% nylon.
- UV protection.
- Open collar for better mobility with adjustable velcro.
- YKK durable back zipper.
- · Glideskin seals on the edge of arms & legs.
- Back zip with extended puller.



Orange (12)

### Neoprene Riding Jacket 286787 S, M, L, XL, 2XL, 3XL

2/1.5 mm Neoprene Riding Jacket to be worn over your PFD for extra warmth and protection of the elements.

- 90% neoprene stretch fabric, 10% nylon.
- 1.5 mm neoprene super stretch fabric at underarm, cuff and sleeve tabs.
- UV protection.
- Adjustable hood & cuff.
- · YKK durable front and pockets zippers.
- · Reflective details on sleeves.



Black (90)

Grey (09)

**Montego Pants** 286818 S, M, L, XL, 2XL

- 3/2 mm neoprene performance riding pants.
- 90% neoprene, 10% nylon.
- Ergonomic waistband with adjustable drawcord.
- High-waisted design for superior coverage while riding.
- · 2 mm side neoprene stretch fabric for comfort and mobility.
- Textured neoprene and abrasion-resistant knees for durability.
- · Glideskin neoprene leg hem.
- Athletic fit.
- UV protection.

### MEN'S - NEOPRENE RIDING GEAR



Black (90)

### **Neoprene Shorts** 286808 S, M, L, XL, 2XL, 3XL

- 2 mm Neoprene Riding Short.
- Ergonomic waistband and tall back for more coverage.
- Flat lock construction for more comfort.
- Side pocket with key loop.
- Fitted.
- Stretch fabric.
- UV protection.
- · Moisture wicking.

### LADIES' - NEOPRENE RIDING GEAR



### **Protective Undershorts** 454581 XS, S, M, L, XL, 2XL, 3XL

Protective Undershorts to protect you from the elements while Sea-Doo riding.

- 82% nylon, 18% spandex.
- 220 gsm.
- 1.5 mm Neoprene for better protection at seating area.
- 4-way stretch.
- 3D mesh pouch for support and ventilation.



Black (90)

Ladies' Neoprene Shorts 286786 XS, S, M, L, XL, 2XL

2 mm Neoprene Riding Shorts.

- Yoga-type improved waist cut.
- Flatlock stitched construction is non chaffing on skin.
- · Sea-Doo print on side.



Black (90)

Ladies' Protective Undershorts 286799 XS, S, M, L, XL, 2XL, 3XL

2 mm Neoprene Undershorts for protection around seating area.

- Inner elastic waistband.
- Stretch fabric.
- UV protection.
- Moisture wicking.



Black (90)

NEW Ladies' 1.5 mm Neoprene Shorty Shorts 286824 XS, S, M, L, XL, 2XL

1.5 mm Neoprene Riding Short.

- 90% neoprene, 10% nylon.
- Inseam: 5"
- $\cdot\,$  Ergonomic yoga waistband and tall back for more coverage.
- Flatlock stitch construction prevents chafing.
- Fitted.
- Stretch fabric.
- Moisture wicking.
- · Sea-Doo print at back.

- Inner elastic waistband.



Teal (74)

Violet (41)

Ladies' Montego Jacket 286821 XS, S, M, L, XL, 2XL

Ladies' 3/2 mm neoprene performance riding jacket.

- 90% neoprene, 10% nylon.
- Athletic fit.
- Bottom hem band Glideskin neoprene 2 mm.
- YKK auto lock durable front zipper.
- Raw edges at cuffs and collar.
- Contrast flatlock stitch construction prevents chafing.
- UV protection.
- $\cdot\,$  Sea-Doo print at sleeve and back.



### Black (90)

### Ladies' Montego Pants 286820 XS, S, M, L, XL, 2XL

Ladies' 3/2 mm neoprene performance riding pants.

- 90% neoprene, 10% nylon.
- Ergonomic waistband and tall back for more coverage.
- 2 mm side neoprene stretch fabric for better mobility.
- Textured neoprene and abrasion resistant knees for better durability.
- Glideskin neoprene 2 mm at leg cuff hem to help the style stay in place.
- Fitted.
- Durable.
- $\cdot\,$  UV protection.
- $\cdot\,$  Sea-Doo prints at leg and at back.



Deep Purple (42)

### Ladies' 3 mm Exotic Shorty Wetsuit 286813 XS, S, M, L, XL, 2XL

Ladies'  $3/2\ \text{mm}$  wetsuit for ultimate protection and comfort in moderate temperatures

- 90% neoprene stretch fabric, 10% nylon.
- 2 mm super stretch fabric at sides: 94% nylon, 6% spandex.
- $\cdot\,$  3 mm neoprene outershell and under flap.
- UV protection.
- Open collar design with adjustable Velcro closure for comfort and ease of movement.
- $\cdot\,$  Glideskin seals on the edge of arm & leg.
- $\cdot\,$  YKK durable back zipper with Sea-Doo puller.
- Side pocket and key loop.



## WHAT TO WEAR ON YOUR FIRST RIDE



MEN

WOMEN

Long Sleeve: 1 454660\_81 2 454683\_38 Undershorts & shorts: 3 454581\_90 4 454658\_26 5 286799\_90 6 454680\_90 Sunnies: 7 8 448746\_11 Caps: 9 454706\_26 PFD: 10 285988\_26 11 287001\_76 Handwear: 12 446333\_74 Footwear: 13 444259\_90 14 2444259\_09

## Rashguards

### MEN'S - RASHGUARDS



Royal Blue (83)

White (01)

### Long Sleeve Rashguard Performance 454665 S, M, L, XL, 2XL

Ultimate lightweight protection from sun and spray with an athletic fit.

- 87% polyester, 13% spandex.
- 210 gsm.
- UV protection 50 UPF.
- 4-way stretch.
- · Quick dry.
- Athletic Fit.
- · Sea-Doo logo on sleeve.



Short Sleeve Rashguard Performance 454666 S, M, L, XL, 2XL

Lightweight protection from sun and spray with an athletic fit and short sleeves.

- 87% polyester, 13% spandex.
- 210 gsm.
- UV protection 50 UPF.
- 4-way stretch.
- Quick dry.
- Athletic Fit
- · Sea-Doo logo at shoulder.

### LADIES' - RASHGUARDS



Black (90) Army Green (77)

Lava Red (17)

### Long Sleeve Rashguard Signature 454459 S, M, L, XL, 2XL

Long Sleeve Rashguard with loose fit.

- 87% polyester, 13% spandex.
- 210 gsm.
- UV protection 50 UPF.
- · 4-way stretch.
- Quick dry.
- Sea-Doo logo at center chest.



Black (90)

### Short Sleeve Rashquard Signature 454487 S, M, L, XL, 2XL

Short Sleeve Rashguard with loose fit.

- 87% polyester, 13% spandex.
- · 210 gsm.
- UV protection 50 UPF.
- 4-way stretch.
- Quick dry.
- · Sea-Doo logo at center chest.



### NEW Ladies One-Piece-Suit Rashguard 454672 S, M, L, XL

Long Sleeve One-Piece-Suit Rashguard perfect to protect you during your Sea-Doo ride.

- 87% polyester, 13% spandex.
- 210 gsm.
- UV protection 50 UPF.
- 4-way stretch.
- Quick dry.
- Back zipper with long tape for easy pull-on.
- Sea-Doo logo at left chest.



### **NEW** Ladies' Long Sleeve **Rashquard Performance** 454683 S, M, L, XL

Ultimate lightweight protection from sun and spray with an athletic fit.

- 87% polyester, 13% spandex.
- · 210 gsm.
- UV protection 50 UPF.
- 4-way stretch.
- Quick dry.
- Athletic Fit.
- · Sea-Doo logo at hem.

Navy (89)

Violet (41)

### LADIES' - RASHGUARDS



Teal (74)

Violet (41)

### **NEW** Ladies' Short Sleeve **Rashguard Performance** 454682 S, M, L, XL

Lightweight protection from sun and spray with an athletic fit and short sleeves.

• 87% polyester, 13% spandex.

- 210 gsm.
- UV protection 50 UPF.
- 4-way stretch.
- · Quick dry.
- Fitted fit.
- Central half-zip design.
- · Sea-Doo logo at shoulder.



Ladies' Long Sleeve Rashguard Signature 454465 S, M, L, XL

Ladies' Long Sleeve Rashguard with loose fit. · 87% polyester, 13% spandex.

- · 210 gsm.
- UV protection 50 UPF.
- · 4-way stretch.
- Quick dry.
- · Sea-Doo logo at center front chest.



Ladies' Short Sleeve Rashguard Signature 454484 S, M, L, XL

Ladies' Short Sleeve Rashguard with loose fit.

- · 87% polyester, 13% spandex.
- 210 gsm.
- UV protection 50 UPF.
- 4-way stretch.
- · Quick dry.
- · Sea-Doo logo at center front chest.

## **CHOOSE THE PERFECT** UV BODY PROTEC

INTRODUCING THE NEW COMPLETE OFFERING OF UV PROTECTION FOR YOUR BODY. NEVER LEAVE THE HOUSE WITHOUT IT FOR ULTIMATE WATERPROOF SUN PROTECTION.



HOODED SHIRT or long days on the water

PERFORMANCE

For protection and comfort

The affordable option Best bottom UV protection RASHGUARD PERFORMANCE Protection for performance

								riders
QUICK-DRY								
UV PROTECTION	UPF 50	UPF 50	UPF 50	UPF 50	UPF 50	UPF 50	UPF 50	UPF 50
PRICE	\$ \$ \$ 🗆 🗖	\$ \$ .	\$ \$ .	\$ \$ .		\$	\$ \$ .	\$
SIZING	Men S - 2XL	Men S - 2XL	Men & Women S - 2XL S - XL	Men S - 3XL	Men S - 3XL	Men & Women S - 3XL XS - 2XL	Women S - XL	Women S - XL
FIT	Loose Fit	Athletic Fit	Loose Fit	Loose Fit	Loose Fit	Loose Fit	Athletic Fit	Athletic Fit

## UV Protection

### **MEN'S - UV PROTECTION**



### Black (90)

Lava Red (17)

### **NEW** UV Protection Hooded Shirt 454659 S, M, L, XL, 2XL

UV Protection Hooded Shirt, ideal to keep you safe with comfort.

- · 92% polyester, 8% spandex.
- 175 gsm.
- Loose fit.
- UV protection 50 UPF.
- · Quick dry.
- Built-in gaiter mask.
- · Sea-Doo logo at center chest.



NEW UV Protection Long Sleeve Shirt 454670 S, M, L, XL, 2XL, 3XL

UV Protection Long Sleeve Shirt, ideal to keep you safe and comfortable.

- · 92% polyester, 8% spandex.
- 175 gsm.
- Loose fit.
- UV protection 50 UPF.
- · Quick dry.
- · Sea-Doo logo at left chest.



Navy (89)

Light Blue (81)

**NEW** UV Protection Long Sleeve Tee 454660 S, M, L, XL, 2XL, 3XL

UV Protection long sleeve Shirt ideal to keep you safe with comfort.

- · 92% polyester, 8% spandex.
- 175 gsm.
- Loose fit.
- UV protection 50 UPF.
- · Set-in sleeve.
- Sea-Doo logo at left chest and plastisol print at back.

### LADIES' - UV PROTECTION



Black (90)

### **NEW** Ladies' UV Protection Leggings

454702 XS, S, M, L, XL, 2XL

Full length UV protection leggings.

- UV protection 50 UPF.
- · Moisture-wicking and quick dry.
- Regular fit.

Heather Charcoal (29) Navy (89)

### Sea-Doo UV Protection T-Shirt 454486 S, M, L, XL, 2XL, 3XL

T-Shirt with UV protection.

- 100% polyester.
- UV protection 50 UPF.
- Loose fit.
- · Quick dry.
- · 3D chest logo.
- Shoulder black welding band.



### NEW Sea-Doo UV Protection Leggings 454707 S, M, L, XL, 2XL, 3XL

Full length UV protection leggings.

- UV protection 50 UPF.
- · Moisture wicking and quick dry.
- Regular fit with waistband adjustment.

Navy (89)

## Headwear

### UNISEX - HEADWEAR



NEW Sea-Doo Straw Hat 454792 S/M, M/L

Wide brim straw hat with adjustable chin strap.

- Sea-Doo logo at front.
- Printed fabric under brim.



Grey (09) Teal (74) Lava Red (17)

### Sea-Doo Mesh Cap 454687 Onesize

Lightweight cap appropriate for summer time.

- Front : 100% cotton.
- Adjustment system at back.
- Sea-Doo logo at center front.



### Adventure Wide Brim Hat 454478 Onesize

Wide brim hat perfect for every adventure.100% cotton.

- Stretch and quick-drying fabric.
- Integrated cord chin strap.
- Snap-up sides.
- Side air vents.



Sea-Doo Flat Cap Retro

454688 Onesize

Flat cap with mesh at back, perfect for hot summer days.

- Front : 100% cotton.
- Adjustment system at back.
- Foam front.
- Sea-Doo Life artwork at center front.



Black (90)

### NEW Surfing Cap Sea-Doo 454674 Onesize

Surf mesh cap.

- · 100% polyester.
- Earflap straps with clip.
- Floating brim.
- UV protection 40 UPF.
- Soft plastisol print with Sea-Doo logo at front.



### NEW Sea-Doo Sunblocker Hat 454693 Onesize

Sunblocker Hat with silicone print.

- 100% nylon.
- UV protection 40 UPF.
- · Quick dry.



Black (90) Teal (74) Violet (41)

Sea-Doo Bucket Hat 454624 Onesize

Unisex Sea-Doo Bucket Hat, perfect for a stylish look on a boat day.

- 100% cotton twill.
- Sea-Doo patch at center front.
  - Sea-Doo woven label at rim.





Sea-Doo Rag 454690 Onesize

Quick-dry Sea-Doo Rag.

- 100% polyester.
- Lightweight, moisture-wicking, breathable fabric.
- UV protection 50 UPF.
- Instantly transform into a headband or a facemask.



**NEW** Light Sea Cap 454706 Onesize

Lightweight cap for summer time.

- 100% nylon.
- UV protection 40 UPF.
- Quick dry..

### MEN'S - HEADWEAR



Grey (09)

### NEW Sea-Doo Fishing Hat 454673 Onesize

- Lightweight and breathable fishing hat.
- 100% polyester.
- Detachable chin cord with toggle.
- Floating brim.
- Removable neck flap to protect you from the elements.
- UV protection 40 UPF.
- Vent opening at back.
- Sea-Doo logo at center front.

### LADIES' - HEADWEAR



Black (90)

Ladies' Visor Cap 454480 Onesize

Ladies' adjustable visor.

- 100% cotton.
- Buckle at back for adjustment.



Violet (41)

### Ladies' Beach Cap 454689 Onesize

Lightweight, breathable summer cap.

- Foam front.
- Adjustment system at back.
- Sea-Doo embroidery at front.



### Sea-Doo Signature Cap 454686 Onesize

- Signature Cap.
- 100% cotton.
- Adjustment system at back.
- Sea-Doo logo at center front.





Army Green (77)

Grey (09)

### NEW Sea-Doo Short Beanie 454675 Onesize

Confortable short beanie.

- 60% cotton, 40% acrylic.
- Sea-Doo woven label at front.



## GET THE ADVENTURE LOOK FOR ALL OF YOUR ADVENTURE AND LONG DAYS ON THE WATER!



Sea-Doo Sand Polarized Floating Sunnies 448746\_95

(NEW) Sea-Doo Sunblocker Hat 454693\_01

Explorer Riding Jacket 286815\_07

(NEW) UV Protection
 Hooded Shirt
 454659\_17

Protective Undershorts 454581\_90 Adventure Cargo Shorts 454661\_57

Sea-Doo Choppy Gloves 446332\_17


(NEW) Explorer PFD 285996\_70

(NEW) Sea-Doo UV Protection Leggings 454707\_90

(NEW) Sea-DooWater Shoes444259\_30



## INTRODUCING THE NEW AND IMPROVED WATER SHOES AND RIDING BOOTS



Easy water drainage

Lightweight

### Footwear

### UNISEX - FOOTWEAR



### Black (90)

### **NEW Sea-Doo Riding Boots 444260** 5, 6, 7, 8, 9, 10, 11, 12, 13

Sea-Doo Boots made for performance riding.50% EVA, 40% mesh, 10% lycra.

- Antimicrobial treatment.
- Lightweight EVA midsoles.
- All-around protective urethane coating.
- Mesh uppers and perforated insoles for fast water evacuation.
- Non-slip and non-marking outsoles.
- These amphibian mid-cut boots will allow you to ride hard while protecting your ankles from impact against the hull.



Grey (09)

### **NEW** Sea-Doo Water Shoes 444259 5, 6, 7, 8, 9, 10, 11, 12, 13

Sea-Doo Water Shoes.

Black (90)

- 45% mesh, 40% EVA, 15% lycra.
- Antimicrobial treatment.
- Lightweight EVA midsoles.
- All-around protective urethane coating.
- Mesh uppers and perforated insoles for fast water evacuation.
- Non-slip and non-marking outsoles.
- Amphibian low-cut shoes that offer protection on the water and running shoe like outside the water.



Black (90)

### **NEW** Sea-Doo Neoprene Boots 444262 5, 6, 7, 8, 9, 10, 11, 12, 13

5 mm Neoprene Boots to keep your feet warm during your ride.

- 90% neoprene, 10% nylon.
- Double-glued and blind stitched neoprene construction.
- Non-corrosive heavy-duty zipper.
- Flexible rubber toe and heel protection caps.
- Molded outsole with non-slip tread design.
- · Anti-slip insole.



### Black (90)

### **NEW Sea-Doo Neoprene Shoes** 444261 5, 6, 7, 8, 9, 10, 11, 12, 13

- 3 mm Neoprene shoes.
- 90% neoprene, 10% nylon.
- Double-glued and blind stitched neoprene construction.
- $\cdot\,$  Flexible rubber toe and heel protection caps.
- Molded outsole with non-slip tread design.
- · Anti-slip insole.

### FOOTWEAR (MEASURE FOOT LENGTH)

#### Sea-Doo Riding Boots and Water Shoes

5	6	7	8	9	10	11	12	13
6	7	8	9	10	11	12	13	14
361⁄2	371/2	39	40	411/2	421/2	44	451/2	461/2
9	9.2	9.6	10.0	10.4	10.6	11.0	11.2	11.6
23.0	23.5	24.5	25.5	26.5	27.0	28.0	28.5	29.5
	9	9 9.2		6         7         8         9           36½         37½         39         40           9         9.2         9.6         10.0	6         7         8         9         10           36½         37½         39         40         41½           9         9.2         9.6         10.0         10.4	6         7         8         9         10         11           36½         37½         39         40         41½         42½           9         9.2         9.6         10.0         10.4         10.6	6         7         8         9         10         11         12           36½         37½         39         40         41½         42½         44           9         9.2         9.6         10.0         10.4         10.6         11.0	6         7         8         9         10         11         12         13           36½         37½         39         40         41½         42½         44         45½           9         9.2         9.6         10.0         10.4         10.6         11.0         11.2

\*Use US codes to complete the part number on your order.


### Sea-Doo Neoprene Boots and Neoprene Shoes

US Men's Size*	5	6	7	8	9	10	11	12	13
US Women's Size	6	7	8	9	10	11	12	13	14
EU Sizes	36	37-38	39	40-41	42	43-44	45	46-47	48
Foot Lenght from Heel to Toe (Inches)	8.8	9.2	9.6	10.0	10.4	10.8	11.2	11.6	12
Foot Lenght from Heel to Toe (cm)	22.5	23.5	24.5	25.5	26.5	27.5	28.5	29.5	30.5

 $\ensuremath{^{\ast}\text{Use}}$  US codes to complete the part number on your order.



### UNISEX - EYEWEAR



- Featuring anti-fog technology with colored chrome lenses.
- Indirect ventilation frame.
- Adjustable strap system.
- Goggles-to-PFD attachment safety cord.
- Optional Riding Goggles RX Insert (448624) (sold separately).

(448623).Go to your optics store and most will be able to fit prescription lenses tailored to your needs.

## Handwear

### **UNISEX - HANDWEAR**



### Black (90)



Lava Red (17)

Deep Purple (42)

Sea-Doo Choppy Gloves 446332 XS, S, M, L, XL, 2XL, 3XL

Choppy Gloves perfect for Sea-Doo riding.

- Nylon material.
- Gloves with stretch fabric for ease of movement.
- $\cdot\,$  Double stitching in high stress areas for durability.
- Clarino<sup>†</sup> Nash palm material with 2 mm padding and rubberized Pro-Grip at palm to ensure a solid hold.
- Stretch neoprene cuffs.
- Pre-shaped fingers.
- Lycra gussets at finger knuckles to maximize ergonomy.
- Wrist puller with silicone print.



### Black (90)

### **Neoprene Gloves** 286729 XS, S, M, L, XL, 2XL

- 1.5 mm Neoprene Gloves for cold weather.
- 90% neoprene, 10% nylon.
- UV protection.
- Super stretch material for superior comfort and mobility.
- · Anti-slip rubberized print at palms.
- Pre-shaped fingers.



Teal (74)



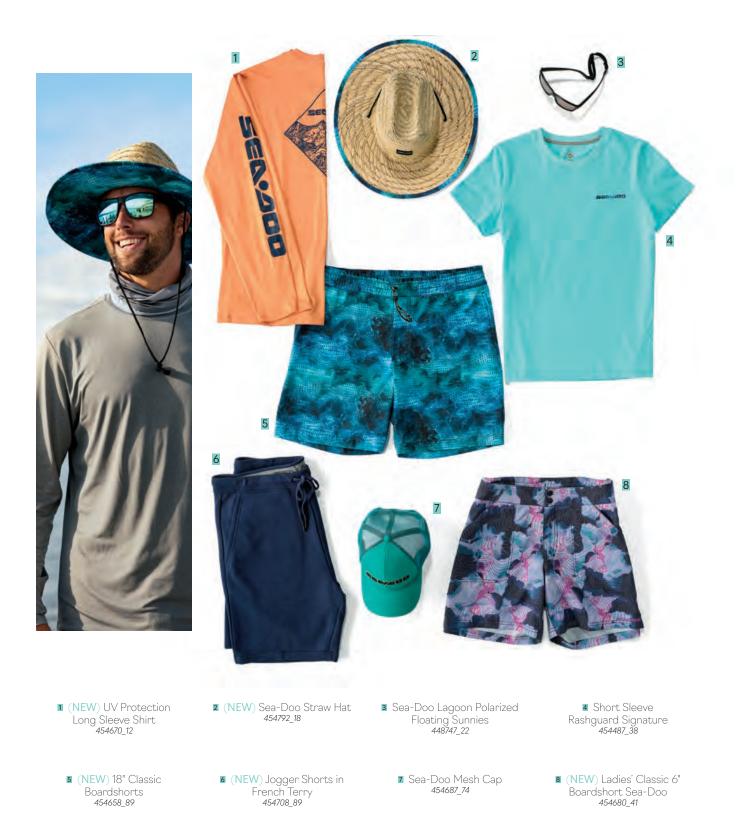
Royal Blue (83)

Sea-Doo Choppy Shorty Gloves 446333 XS, S, M, L, XL, 2XL, 3XL

Choppy Shorty Gloves perfect for Sea-Doo riding.

- Nylon material
- · Gloves with stretch fabric for ease of movement.
- Double stitching in high stress areas for durability.
- + Clarino<sup>†</sup> Nash palm material with 2 mm padding and rubberized Pro-Grip at palm to ensure a solid hold.
- Stretch neoprene cuffs.
- Lycra gussets at finger knuckles to maximize ergonomy.
- Wrist puller with silicone print.

## FUN IN THE SUN COMFORTABLE AND STYLISH PROTECTION FROM THE SUN.



## A DAY ON THE BOAT COMFORT ON AND OFF THE WATER.



### MEN

WOMEN

T-Shirts & hoodies: 1 454664\_97 2 454692\_57 8 454704\_74 4 454679\_25 Pants & shorts: 5 454709\_90 6 454703\_74 Sunnies: 7 448747\_11 Hats & caps: 8 454686\_90 9 454624\_41 10 454686\_01 Windproof jacket: 11 454700\_77 12 454712\_26

## Sportswear

### **MEN'S - SPORTSWEAR**



Black (90)

Sea-Doo Windproof Jacket 454700 S, M, L, XL, 2XL, 3XL

Windproof light jacket.

- 100% polyester.
- Water resistant, windproof and quick dry.
- Adjustable and stowable hood.
- · 2 exterior hand pockets.
- Chest pocket.



Black (90)

### Sea-Doo Sunset Tech Zip-up 454667 S, M, L, XL, 2XL, 3XL

Tech hoodie with full-length zipper.

• 95% polyester, 5% spandex.

- 280 gsm.
- Brushed back fabric.
- Anti-microbial and anti-pilling finishes.
- · Adjustable hood.
- 2 hand pockets and 1 elbow hidden pocket.
- · Sea-Doo logo at left chest.



Ivory (97) Lava Red (17)

### Sea-Doo Hoodie Signature 454664 S, M, L, XL, 2XL, 3XL

Comfortable Sea-Doo Hoodie.

- · 60% cotton, 40% polyester.
- 280 gsm.
- Relaxed fit.
- Rib at cuffs and hem.
- Kangaroo pocket.
- Sea-Doo logo at center front.



Charcoal Grey (07)

Smoke (57) Teal (74)

### Sea-Doo Tech Short Sleeve Polo 454750 S, M, L, XL, 2XL, 3XL

- Casual polo for everyday wear. • 85% polyester, 15% spandex.
- Relaxed fit.
- · Quick dry.
- 2 buttons placket on neck line.
- UV protection 30 UPF..



**Pullover Hoodie** 454692 S, M, L, XL

Relaxed French Terry Pullover Hoodie.

- · 55% cotton, 45% polyester.
- Adjustable hood.



Royal Blue (83)

Smoke (57)

Surf Report T-Shirt 454668 S, M, L, XL, 2XL, 3XL

Relaxed T-Shirt with round neck.

- 100% cotton.
- 160 gsm.
- Rib collar.
- Square artwork at left chest and wave artwork at back.

Smoke (57) **NEW** French Terry

Light Blue (81)

### **MEN'S - SPORTSWEAR**



Light Blue (81)

Smoke (57)

Retro Sea-Doo T-Shirt 454669 S, M, L, XL, 2XL, 3XL

Relaxed T-Shirt with round neck.

- 100% cotton.
- 160 gsm.
- Rib collar.
- Sea-Doo Life artwork at left chest and at back.



Blue (80) White (01) NEW Ocean View T-Shirt

454714 S, M, L, XL, 2XL, 3XL

Casual T-Shirt for everyday wear. • 100% cotton.



Navy (89)

White (01)

NEW Muscle Tank Top 454711 S, M, L, XL, 2XL

Casual tank for everyday wear. • 100% cotton.



### Sea-Doo Signature T-Shirt 454663 S, M, L, XL, 2XL, 3XL

Relaxed T-Shirt with round neck.

- 100% cotton.
- 160 gsm.
- Rib collar.
- Sea-Doo logo at center front chest.



### **NEW** French Terry Jogger 454709 S, M, L, XL, 2XL, 3XL

All day comfort French Terry Jogger.

- · Elastic waistband with drawcord adjustment.
- Welt side pockets + back pocket.
- Lightweight, stretchable French terry.
- Elastic at cuff.



Smoke (57)

Navy (89)

### NEW French Terry Jogger Shorts 454708 S, M, L, XL, 2XL, 3XL

All day comfort French Terry Jogger Shorts.

- Elastic waistband with drawcord adjustment.
- Welt side pockets + back pocket.
- Lightweight, stretchable French terry.
- Elastic at cuff.
- Outseam: 20".



### Smoke (57)

Brown (04)

### Adventure Cargo Shorts 454661 S, M, L, XL, 2XL, 3XL

Cargo Short functional and comfortable.

- · 92% nylon, 8% spandex.
- · Outseam: 20".
- Straight leg.
- Water repellent (3M Teflon coating).
- · Breathable fabric.
- UV protection 50 UPF.
- Stretch inner waistband with inside and out drawstring.
- · 2 hand pockets, 2 cargo pockets and 2 back pockets with velcro closure.



Black (90) Navy (89)

• Outseam: 20".

Key loop at back.

454662 S, M, L, XL, 2XL, 3XL

• 77% polyester, 16% cotton.

Water-repellent coating.

• UV protection - 50 UPF. • Button closure and zip fly.

NEW 20" Sea Walkshorts

· 2 hand pockets, 1 welt pocket and 1

LADIES' - SPORTSWEAR

waterproof pocket at back.

Stretch walkshort with multi pockets feature

### Army Green (77)

Army Green (77)

Black (90) Blue (80)

### NEW 20" Classic Boardshort Sea-Doo

454671 S, M, L, XL, 2XL, 3XL

Boardshort with 20" outseam.

- 90% polyester, 10% spandex.
  - Outseam: 20".
  - Water-repellent coating.
  - UV protection 40 UPF.
  - · Lace-up front closure.
  - 2 hand pockets and 1 back zipped pocket.
- Key loop at back.





### Navy (89)

Hi-Vis Yellow (26)

### **NEW** 18" Classic Boardshorts 454658 S, M, L, XL, 2XL, 3XL

18" Classic Boardshorts made super soft for your everyday adventures.

- 90% polyester, 10% spandex.
- UV protection 40 UPF.
- 4-way stretch.
- · Quick dry.
- · Elastic drawcord at waistband.
- Side pockets.
- · Zipped pocket at back with key loop.
- Soft plastisol Sea-Doo print.



### Hi-Vis Yellow (26)

Violet (41)

### Ladies' Windproof Jacket 454712 XS, S, M, L, XL, 2XL

- Ladies' Windproof jacket.
- 100% polyester.
- Water resistant, windproof and quick dry.
- UV protection 40 UPF.
- · Adjustable and stowable hood.
- 2 exterior hand pockets.
- Reflective elements.



### White (01)

Lilac (25)

### Ladies' Pullover Hoodie Sea-Doo 454679 XS, S, M, L, XL, 2XL

Comfortable Sea-Doo Pullover Hoodie.

- · 60% cotton, 40% polyester.
- Rib at cuffs and hem.
- Kangaroo pocket.
- Sea-Doo logo at center back and cuff.

### LADIES' - SPORTSWEAR



Black (90)

Ladies' Racerback Tank 454701 XS, S, M, L, XL, 2XL

Ladies' Racerback Tank with a relaxed fit.

- 77% polyester, 18% Tencel, 5% spandex. • Breathable, lightweight and comfortable fabric.
- · Moisture wicking & quick dry.
- Relaxed fit.
- Longer at back.



Navy (89) Smoke (57) lce (38)

### NEW Ladies' Sunset T-Shirt 454681 XS, S, M, L, XL, 2XL

Ladies' casual T-Shirt for your everyday look.

- · 95% cotton, 5% spandex.
- 180 gsm.
- Rib collar.
- Artwork at back.
- Sea-Doo logo at chest.



White (01) Ladies' Sea-Doo Signature T-Shirt 454678 XS, S, M, L, XL, 2XL

Fitted feminine T-Shirt with round neck.

- 95% cotton, 5% spandex.
- 180 gsm.
- Rib collar.
- · Sea-Doo logo at center front.



Teal (74)

Violet (41)

### **NEW** Ladies' Crew Terry 454704 XS, S, M, L, XL, 2XL

Ultra soft crew shirt for your everyday adventures.

- 60% polyester, 40% rayon.
- 210 gsm.
- Regular fit.
- · Quick dry.
- Cuff and bottom hem in rib.
- Ski-Doo logo embroidery at forearm.



Teal (74)

Violet (41)

### NEW Ladies' Shorty Terry 454703 XS, S, M, L, XL, 2XL

Ultra soft short for your everyday adventures. · 60% polyester, 40% rayon.

- 210 gsm.
- Regular fit.
- Quick dry.
- Ski-Doo logo embroidery at bottom leg.



Black (90) Royal Blue (83)

Violet (41)

NEW Ladies' Classic 6" **Boardshort Sea-Doo** 454680 XS, S, M, L, XL, 2XL

### Classic Boardshort.

- · 90% polyester, 10% spandex.
- 4-way stretch.
- UV protection 40 UPF.
- Inner drawcord for adjustment.
- Quick dry.
- Water repellent.

### KIDS'/TEEN - SPORTSWEAR



Turquoise (Aqua) (76) Royal Blue (83)

### NEW Youth Mesh Cap 454677 Onesize

Youth mesh cap.

- 100% cotton.
- Backstrap for adjustment.
- Sea-Doo 3D puff embroidery at front.



Royal Blue (83)

NEW Youth Sea-Doo Zip-up Hoodie 454685 3-4, 5-6, 7-8, 10-12, 14-16

Casual Youth Sea-Doo Zip-up Hoodie.

- 60% cotton, 40% polyester.
- 280 gsm.
- Rib at cuff and bottom hem.
- Artwork at back.
- Sea-Doo logo at front.



Royal Blue (83)

Lilac (25)

### NEW Youth Long Sleeve Rashguard 454676 3-4, 5-6, 7-8, 10-12, 14-16

UV Protection Youth Long Sleeve Rashguard ideal for keeping your child safe and comfortable.

- 87% polyester, 13% spandex.
- 210 gsm.
- Loose fit.
- UV protection 50 UPF.
- Raglan sleeve.
- Sea-Doo logo at front.



Lava Red (17)

White (01)

### Youth Sea-Doo T-Shirt 454684 3-4, 5-6, 7-8, 10-12, 14-16

Casual Youth Sea-Doo T-Shirt.

- 100% cotton.
- 160 gsm.
- Rib neck collar.
- Sea-Doo Life logo at center front.



## **Play & Licensing Products**



### **Towable Tube Ropes** B104860000 B104770000

- · Solution-dyed and sun-resistant polyethylene
- to protect against UV rays.
- · Loops on both ends.
- · Conveniently store in webbing handle
- equipped with eyelet to hang on wall. B104860000
- 60' (18.3 m) rope for 1 passenger tube.
- 1,500 lb (680 kg) tensile strength.

### B104770000

- 60' (18.3 m) rope for 2 to 4 passenger towable tube.
- · 4,100 lb (1860 kg) tensile strength.



### Floating Lounger B104300000

- · Soft, comfortable and easy to clean floating mat.
- 100% NBR vinyl closed-cell 1 <sup>1</sup>/<sub>2</sub>" foam.
- · Designed for comfort with a cool and refreshing ripple surface.



### Stand Up Paddle Board B104570000

- Inflatable, light and easy to carry.
- Heavy-duty PVC and soft EVA traction pad.
- · Tail D-ring for attaching ankle leash.
- · Bungee system for securing gear.
- Single fin system for enhanced mobility.
- · Removable injection-molded tail fin.
- · Carry handle facilitates transportation of board to and from water.
- · Kit includes: paddle board, adjustable 3-piece paddle, backpack with wheels, fin, 8' ankle leash, repair kit, and dual-action pump for fast and easy inflation.
- Maximum weight capacity: 286 lb (130 kg).
- Dimensions: 10'5" L x 30" W x 6" T (3.2 m L x 76 cm W x 15 cm T).



### Bodyboard (36") B104990000

- · Ideal for beginners looking to catch their first waves
- EPS core lightweight, durable and buoyant.
- XPE deck construction.
- · HDPE bottom, rear channels and crescent tail design.
- · Leash-equipped neoprene wrist strap.



### Bodyboard (41 <sup>1</sup>/<sub>2</sub>") B10500000

- Ideal for beginners looking to catch their first waves.
- EPS core lightweight, durable and buoyant.
- XPE deck construction.
- · HDPE bottom, rear channels and crescent tail design.
- · Leash-equipped neoprene wrist strap.



### Sea-Doo Inflatable Stand Up Paddle Board 11'6" B106660000

- Inflatable, light and easy to carry.
- PVC drop stitch fabric and EVA anti-sliding foot pad.
- · Can be rolled into a packable size and inserted in a backpack.
- Kit includes: paddle board, paddle, backpack with wheels, 3 fins, foot leash, repair kit, and dual action hand pump.
- Maximum weight capacity: 286 lb (130 kg).
- Dimensions: 11'6" L x 34.5" W x 6" T
- (3.5 m L x 88 cm W x 15 cm T).



### Sea-Doo One-Person Triangle Tube (48" x 50") <sup>B106670000</sup>

- · Designed for one person.
- Sit-in design.
- 24-gauge robust PVC bladder with 420-denier partial heavy-duty nylon cover.
- Double webbing foam handles with knuckle guards to avoid chafing.
- Self-bailing drain vents.
- Reinforced tow system.
- Quick-connect tow hook.
- Padded valve cover.
- Puncture repair kit.
- Boston valve for bladder and normal air valve in floor.
- Diameter: 48" x 50" when inflated.



### Sea-Doo Two-Person Two-Way Sit-in Tube (68" x 67") <sup>B107090000</sup>

- Designed for two people.
- Multiple sit-in riding positions.
- Can be pulled from the front or the rear.
- Construction boasts a heavy-gauge PVC
- bladder and rugged partial nylon cover with self-bailing drain vent.
- Includes soft foam area for sitting and foam knuckle-protection pads to avoid chafing.
- 4 self-bailing drain vents.
- Reinforced tow system.
- Quick-connect tow hook.
- Padded valve cover.
- Puncture repair kit.
- 2 Boston valves.
- Dimensions: 68" x 67" when inflated.



### Sea-Doo Three-Person Two-Way Sit-in Tube (70" x 87") <sup>B107100000</sup>

- Designed for up to three people.
- Multiple sit-in riding positions.
- Can be pulled from the front or the rear.
- Construction boasts a heavy-gauge PVC bladder and rugged partial nylon cover with 4 self-bailing drain vents.
- Includes soft foam area for sitting and foam knuckle-protection pads to avoid chafing.
- Reinforced tow system.
- Quick-connect tow hook.
- Padded valve cover.
- Puncture repair kit.
- 2 Boston valves.
- Dimensions: 70" x 87" when inflated.



### Sea-Doo Two-Person Deck Tube (69" x 72") B107110000

- Designed for up to two persons and to ride lying down.
- 26-gauge robust PVC bladder with 420-denier heavy-duty full nylon cover.
- Double webbing soft foam handles with knuckle guards to prevent chafing.
- Comfortable foam pad.
- 1 self-bailing drain vent.
- Reinforced tow system.
- Quick-connect tow hook.
- Padded valve cover.
- Puncture repair kit.
- Boston valve.
- Dimensions: 69" x 72" when inflated.



### Sea-Doo Three-Person Sit-on-Top Tube (79" x 88") <sup>B107120000</sup>

- Designed for up to three persons sitting with their back against the backrest.
- Construction boasts a heavy-gauge PVC bladder and rugged full nylon cover with selfbailing drain vent.
- Includes soft foam area for sitting and foam knuckle-protection pads to avoid chafing.
- 4-point reinforced tow system.
- Quick-connect tow hook.
- Padded valve cover.
- Puncture repair kit.
- 2 Boston valves.
- Dimensions: 79" x 88" when inflated.



### Replacement Ankle Leash B107340090

- Replacement Ankle Leash for Sea-Doo Inflatable Paddle Boards.
- Fits Sea-Doo Paddle Boards (B106660000, B104570000).

### PLAY & LICENSING PRODUCTS



### NEW Topo Quick-Dry Towel by Slowtide<sup>†</sup> B107440077

- Made from 100% recycled materials
- $\cdot\,$  Highly absorbent, fast drying, sand free
- $\cdot\,$  Compact and ultra-lightweight
- $\cdot \,\, {\sf Double-sided \ print}$
- $\cdot$  Hanging loop
- Sustainable design



### NEW Sea-Doo Ripples Beach Blanket by Slowtide<sup>†</sup> B107470080

- $\cdot$  100% cotton Turkish weave blanket
- Oversized
- Ultra-lightweight
- $\cdot$  Woven design
- Fringe at hems



### NEW Abstract Quick-Dry Towel by Slowtide<sup>†</sup> B107450041

- Made from 100% recycled materials
- + Highly absorbent, fast drying, sand free
- Compact and ultra-lightweight
- $\cdot$  Double-sided print
- Hanging loop
- Sustainable design



### NEW Sea-Doo Medusa Beach Towel by Slowtide<sup>†</sup> B107460089

- Super soft and absorbent 100% cotton
- Premium material that helps prevent fading.
- One-sided print
- Lightweight
- Hanging loop





### NEW Sea-Doo Depths Quick-Dry Changing Poncho by Slowtide<sup>†</sup> B107427274 S/M

B107427374 L/XL

- Made from 100% recycled materials
- $\cdot\,$  Highly absorbent, fast drying and sand free
- Makes changing in and out of your wetsuit or swimwear easy, comfortable and warm
- Double-sided print
- Kangaroo pocket
- Hidden internal access opening
- Double-layer hood
- Snap front placket with drawcords
- Easy change short sleeve design



### NEW Sea-Doo Ripples Xtra Warm Changing Poncho by Slowtide<sup>†</sup> B107437289 S/M

B107437389 L/XL

- Ultra soft and absorbent
- Makes changing in and out of your wetsuit or swimwear easy, comfortable and warm
- Woven design
- Kangaroo pocket
- Hidden internal access opening
- Double-layer hood
- Snap front placket with drawcords
- Easy change short sleeve design



### Replacement Fin B107350090

- Replacement fin for Sea-Doo Inflatable Paddle
  Boards
- Fits Sea-Doo Paddle Boards (B106660000, B104570000)



### Replacement Paddle B107360010 · Yellow

 Replacement paddle for Stand up Paddle Board (B104570000)



 Replacement paddle for Sea-Doo Inflatable Stand up Paddle Board 11'6" (B106660000)



### Replacement Manual Pump B107380090

 Replacement manual pump to inflate Sea-Doo Paddle Boards (B106660000, B104570000)



Replacement Carrying Backpack B107390009

 Replacement backpack with wheels to carry Sea-Doo Inflatable Paddle Boards (B106660000, B104570000)



Replacement Valve and Wrench B107400009

 Replacement valve and wrench for Sea-Doo Inflatable Paddle Boards (B106660000, B104570000)



Replacement Boston Valve B107410090

Fits Sea-Doo towable tubes

## **Sizing Chart**

### HOW TO MEASURE

For best results, have someone else take measurements. Measure body in swimsuit or undergarments. Tape must be snug but not tight. If measurements fall between two sizes, order the larger size.

### Chest

Measure under your arms, around the fullest part of your chest.

### Waist

Measure around your waist at the narrowest place.

### Hips

Stand with legs together, measure around the widest part of your hips, ensuring the tape is level.

### Arm Length

Let your arms hang down at your sides in a slightly bent position. Measure from the center of the back of your neck, along the length of your arm, to the wrist.

### Inseam

Without shoes, from crotch to the floor.

### What code represents your size?

- 1 Find your size.
- 2 The corresponding code is THE CODE you use to complete the part number on your order. Example: 440227\_90

### Size: M = Code "06", therefore 4402270690

	Арј		Foo	twear	
Size	Code	Size	Code	Size	Code
ONE SIZE	00	2XL	14	5	24
2XS	01	3XL	16	6	25
XS	02	4XL	18	7	27
S	04	XS/S	90	8	28
М	06	S/M	72	9	29
L	09	L/XL	73	10	30
XL	12	2XL/3XL	74	11	31
		-		12	32
				13	33

### PERSONAL FLOTATION DEVICE

Men's Sizes	XS	S	М	L	XL	2XL	3XL	4XL		
Ladies' Sizes conversion	S	м	L	XL	2XL	3XL	4XL	5XL		
Chest (in)	30-33	33-37	37-41	41-45	45-49	49-53	53-57	57-61		
*please refer to the product for size availability.										
Adult Naviga	tor									
Sizes >	s	s/r	M	L/XL	2	XL/3X	L 4XL	/6XL		

Chest (in)	28-32	32-40	40-52	50-60	61-66
Jr. Explor	er	Kids' Sa	ndsea		
Sizes	L	Sizes	S	м	L
Weight	55-88 lb	Weight	0-30	b 30-50	) lb 50-90 lb

### GLOVES (MEASURE PALM WIDTH)

Sizes	XS	S	М	L	XL	2XL	3XL
Palm (in)	3	3¼	31⁄2	4	4 1⁄2	5	51⁄2

### WETSUITS, ATHLETIC-FIT RASHGUARDS AND NEOPRENE SHORTS

Men's Sizes	xs	s	м	L	XL	2XL	3XL
Chest (in)	34-38	3 36-40	-		42-46	44-48	46-50
Waist (in)	28-32	30-34	32-36	34-38	36-40	38-42	40-44
Hips (in)	34-38	36-40	38-42	40-44	42-46	44-48	46-50
Height	5'4"-5'6"	5'5"-5'7"	5'8"-6'	5'9"-6'1"	6'1"-6'3"	6'2"-6'4"	6'3"-6'5"
Weight (lb)	110-160	120-170	130-180	150-200	170-220	190-240	210-270
Ladies'							
Sizes	XS	S	м	L		XL	2XL
Chest (in)	32-35	34-37	36-39	9 38-	-41	40-43	42-45
Waist (in)	24-26	26-28	28-30	30	-32	32-34	34-36
Hips (in)	34-34	36-38	38-40	0 40	-42	42-44	44-46
Height	5'2"-5'4"	5'3"-5'5	" 5'5"-5	5'7" 5'6	"-5'8"	5'7"-5'9"	5'9"-6'1"
Weight (lb)	90-140	100-150	) 110-10	60 130	0-180	150-200	170-220

### RIDING JACKET, RELAXED-FIT RASHGUARDS AND SPORTSWEAR

Men's - Regular 5' 7"- 6' 0"										
Sizes	XS	S	М	L	XL	2XL	3XL	4XL	5XL	
Chest (in)	33-35	35-38	38-41	41-45	45-49	49-53	53-57	57-61	61-65	
Waist (in)	27-29	29-32	32-35	35-39	39-43	43-48	48-52	52-57	57-62	
Hips (Seat) (in)	33-35	35-38	38-41	41-45	45-49	49-53	53-57	57-61	61-65	
Arm length (in)	30	31	32	33	34	35	35	36	36	
Inseam (in)	31	31 ½	32	32	32	32	32	32	32	
Ladies' - Regular	5' 3"- 5'	8"								
Sizes	xs	S	м	L	XL	2XL	3XL	4XL	5XL	
Chest (in)	32-35	35-37	37-40	40-43	43-47	47-51	51-55	55-59	59-63	
Waist (in)	26-29	29-31	31-34	34-37	37-42	42-46	46-51	51-55	55-60	
Hips (Seat) (in)	35-38	38-40	40-43	43-46	46-50	50-54	54-58	58-62	62-66	
Arm length (in)	29	30	30	31	31	32	32	33	33	

### FOOTWEAR (MEASURE FOOT LENGTH)

### Sea-Doo Riding Boots and Water Shoes

<b>U</b>										
US Men's Size*	5	6	7	8	9	10	11	12	13	
US Women's Size	6	7	8	9	10	11	12	13	14	
EU Sizes	361⁄2	371⁄2	39	40	41½	421⁄2	44	451⁄2	461/2	
Foot Lenght from Heel to Toe (Inches)	9	9.2	9.6	10.0	10.4	10.6	11.0	11.2	11.6	
Foot Lenght from Heel to Toe (cm)	23.0	23.5	24.5	25.5	26.5	27.0	28.0	28.5	29.5	
*Use US codes to complete the part	*Use US codes to complete the part number on your order.									

### Sea-Doo Neoprene Boots and Neoprene Shoes

US Men's Size*	5	6	7	8	9	10	11	12	13
US Women's Size	6	7	8	9	10	11	12	13	14
EU Sizes	36	37-38	39	40-41	42	43-44	45	46-47	48
Foot Lenght from Heel to Toe (Inches)	8.8	9.2	9.6	10.0	10.4	10.8	11.2	11.6	12
Foot Lenght from Heel to Toe (cm)	22.5	23.5	24.5	25.5	26.5	27.5	28.5	29.5	30.5
*Use US codes to complete the part	numb	per on y	your o	rder.					

### EXPLORE AN ENTIRE WORLD OF ADVENTURE WITH ALL OF OUR BRP PRODUCTS. **BRP.COM**









**ski-doo lynx** seredoo con-om rotax alumacast Manitou QUINTREX

