

VIVOTEK Mounting Accessories AM-71G Junction Box

Installation Guide

Revison History:

Part no.: 5019034100

Accessory Ordering part no.: VIO100000003



Compatible VIVOTEK Cameras

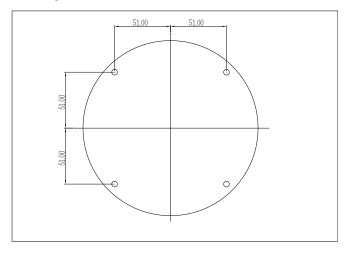
Compatible cameras/brackets

Rev. 1.0: Initial release

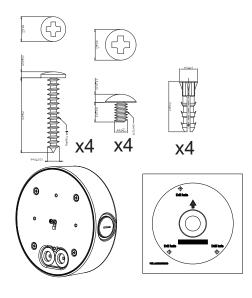
FFD9167-HT-v2, FD9367-EHTV-v2, FD9365-EHTV-v2, FD9391-EHTV-v2, IB9367-EHT-v2, IB9367-EHT-v2 (5-50MM), IB9365-EHTV-v2, IB9391-EHTV-v2

Compatible accessory models: AM-312, AM-412, AM-522

Mounting Dimensions



Package Contents

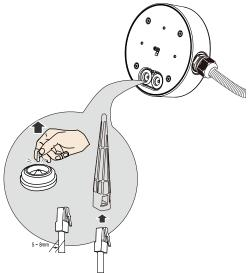




Pass cables through the center hole on the top cover. Secure the top cover by driving screws.



Remove the dome cover and waterproof connectors.



Connect cables to the Ethernet port and terminal block.

Note that the silicon waterproof seals should also be properly installed on the camera. Insert the cables through the waterproof seals.

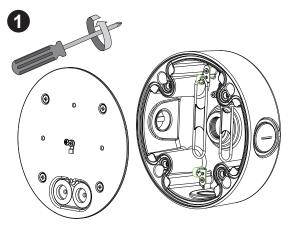


Remove the top cover and unhook the tether wire.

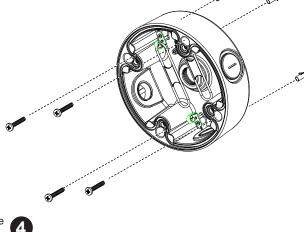


NOTE: If you have a POE extender or EPoC device, install them now. Refer to the later section for details.

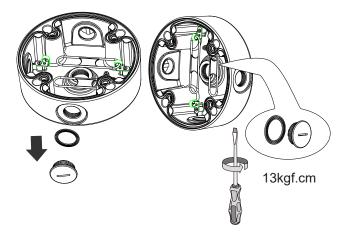
Attach the included alignment sticker to a preferred position. Drill holes on the wall and install the junction box. If space behind the wall allows, you may also pass cables through the wall.

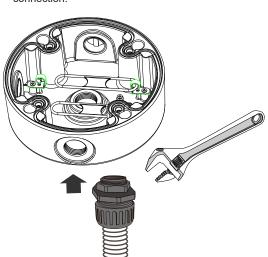


Remove the plastic cover and seal ring from the conduit hole you want to use, and install them the conduit hole you don't want to use to make sure the bracket is waterproof.



A 3/4" conduit is required for routing the cables with waterproof

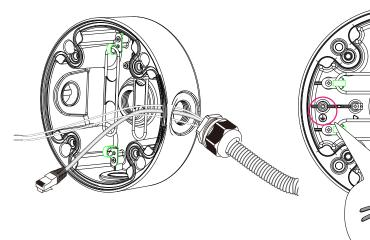




Install the cable gland and pass cables through it.



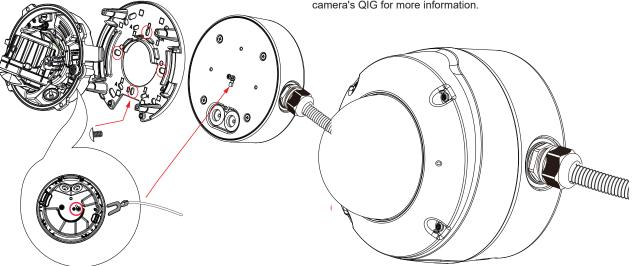
Pass cables through the routing holes and install the camera to box by



Secure the camera top cover. Connect a ground wire to this position.



Open a live view console and adjust the shooting direction. Refer to the camera's QIG for more information.



Surge Protection

Connect a ground wire to a surge protection device using the grounding hole on the EPoC Tx module so that the device is protected.

