

# **Installation Guide**

## SpeedFace-V3L (Lite)

Version: 1.0

Due to regular upgrades of systems and products, ZKTeco could not guarantee exact consistency between the actual product and the written information in this manual.

## How to install the device?

#### Installation Environment

Please refer to the following recommendations for installation.









INSTALL INDOORS ONLY

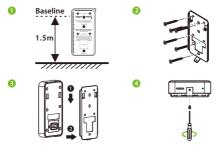
AVOID INSTALLATION NEAR GLASS WINDOWS

AVOID DIRECT SUNLIGHT AND EXPOSURE

AVOID USE OF ANY HEAT SOURCE NEAR THE DEVICE

#### Installation on the wall

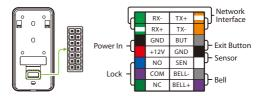
- Attach the mounting template sticker to the wall, and drill holes according to the mounting paper.
- Fix the backplate on the wall using wall mounting screws.
- ③ Attach the device to the backplate.
- ④ Fasten the device to the backplate with a security screw.



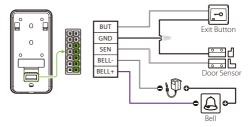
## How to connect the device?

Refer to the following wiring to connect the device.

#### Terminal Block



Exit Button, Door Sensor & Bell Connection



### Power Connection



- Recommended AC adapter: 12V ± 10%, at least 1500mA.
- Use an AC adapter with a higher current rating to share power with the other devices.

#### Ethernet Connection

Connect the device and the computer software over an Ethernet cable. As shown in the example below:



Default IP address: 192.168.1.201 Subnet mask: 255.255.255.0

IP address: 192.168.**1**.130 Subnet mask: 255.255.255.0

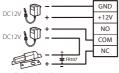
Click [COMM.] > [Ethernet] > [IP Address] to change the IP address and then click [OK].

Note: In LAN, the IP addresses of the server (PC) and the device must be in the same network segment while connecting to the software.

#### Lock Relay Connection

The system supports **Normally Opened Lock** and **Normally Closed Lock**. The **NO LOCK** (normally opened at power on) is connected with '**NO**' and '**COM**' terminals, and the **NC LOCK** (normally closed at power on) is connected with '**NC**' and '**COM**' terminals. Take NC Lock as an example below:

Device not sharing power with the lock



Normally Closed Lock

#### **Download Center**

Scan the QR Code to download the User Manual, Installation Guide and Quick Start Guide.



ZKTeco Industrial Park, No. 32, Industrial Road,

Tangxia Town, Dongguan, China.

Phone :+86 769 - 82109991

Fax :+86755-89602394

www.zkteco.com



Copyright © 2022 ZKTECO CO., LTD. All Rights Reserved.