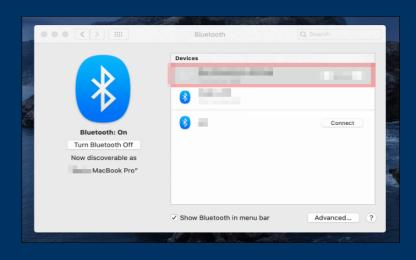


## PINE PRO INSTRUCTION


How to pair the Pine Pro to your Bluetooth host computer



1. First, set the Bluetooth on your MAC or PC to OFF



2. Then Press and hold "Fn" key and then press B1/B2/B3 (any one of these keys) for three seconds



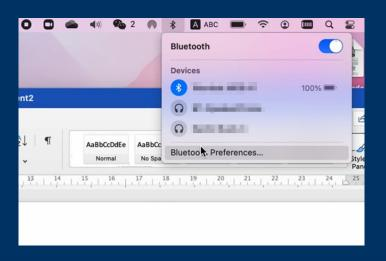




3. Indication LEDs will blink

4. Now please set the Bluetooth on your MAC or PC to ON, and click the Bluetooth setup







5. Find the device named "Pine Pro #1/#2/#3"

6. Click "Connect" and your Pine Pro is good to go

