



FINANCIAL LITERACY FOR KIDS

Cut and paste the picture to match each word.

penny

nickel

dime

quarter


half dollar

dollar



















FINANCIAL LITERACY FOR KIDS

Cut and paste the picture to match each word.

| 1¢ | 5¢ | 10¢ | 25¢ | 50¢ | \$1















Name: _____

Coin Matching

Direction: Match the COIN and the words.



•

DIME



•

PENNY



• DOLLAR



NICKEL



• HALF DOLLAR



• QUARTER

Name:

Coin Matching

Direction: Match the coin front to it's back.



























The Penny



FINANCIAL LITERACY FOR KIDS

Trace the words and paste the coin inside the bank































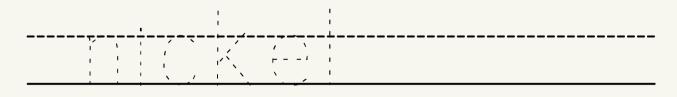
The Nickel

5¢

FINANCIAL LITERACY FOR KIDS

Trace the words and paste the coins inside the bank































The Dime

FINANCIAL LITERACY FOR KIDS

Trace the words and paste the coins inside the bank


























The Quarter

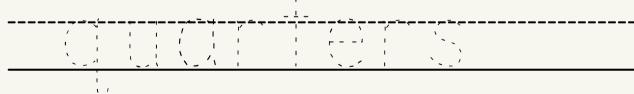
25¢

FINANCIAL LITERACY FOR KIDS

Trace the words and paste the coins inside the bank











FINANCIAL LITERACY FOR KIDS

Cut out each coin. Laminate each if possible and use as a visual aid and play manipulative.





