

SCIENTIFIC REPORT, YEAR ONE (6th MARCH 2017-31st NOVEMBER 2018)

Authors: Steven Cummins, Jennifer Banfield-Zanin, David George

Date: 28th Feb 2019



CONTENTS:

INTRODUCTION	
Background	03
Aims and objectives	04

ON-FARM VALIDATION	05
Validation trials at STC and Hessleskew Farms	05
Methodology & Materials	07
Results & Discussion	08
FLORA	08
FAUNA	14
ABIOTICS	16
Conclusions	20

KNOWLEDGE TRANSFER	21
WP2: Industry demonstration	21
WP4: Peer-to-Peer Exchange	21

APPENDIX

The results and conclusions in this report are based on a single replicated experiment. The conditions under which the experiment was carried out and the results have been reported with detail and accuracy. However, because of the nature of the work it must be borne in mind that different circumstances and conditions could produce different results. Therefore, care must be taken with interpretation of the results especially if they are used as the basis for commercial production.

INTRODUCTION

Background

As reviewed by Hartwig & Ammon (2002), prior research supports that living mulches can address multiple key challenges being faced by the arable sector, noted by Hartwig & Ammon (2002) as: erosion control, reduction in surface water pollution, added organic matter, improved soil structure and tilth, fixing of atmospheric nitrogen, recycling of unused soil nitrogen, greater soil productivity and weed control. Research since further supports that leguminous living mulches can improve soil fertility (Duda et al. 2003), main crop nutrient uptake (Deguchi et al. 2007), soil biotic health (Schmidt et al. 2003 and Pelosi et al. 2009 re: earthworms; Brévault et al. 2007 re: various macro-fauna; Nakamoto & Tsukamoto 2006 re: various micro-fauna) and water retention (Siller et al. 2016), also suppressing weeds (Hiltbrunner et al. 2007a), contributing to pest population control (Prasifka et al. 2006; Schmidt et al. 2007), protecting soils from erosion (Siller et al. 2016) and nutrient losses (Siller et al. 2016). Research from the horticultural sector also supports that living mulches can promote onfarm pollinator conservation where appropriate flowering understories are used (Saunders et al. 2013), which if repeatable within arable systems could greatly increase the conservation potential of production within this sector. In addition, living mulches can play a role in carbon storage, potentially having a significant impact on climate change if widely adopted across arable land areas. According to the outcomes of a recent global conference on soil carbon sequestration in France, the potential for living mulches to lock up carbon is greater than for any other agro-forestry land management technique (Sequestering Carbon in Soil Summary Report, 2017). The ability of living mulches to negate climate change is further improved where leguminous mulches are used, as these can simultaneously reduce N2O emissions by replacing or reducing N fertiliser use (e.g. Deguchi et al. 2007). Living mulches therefore represent a potentially 'multifunctional' solution, both for future arable production and for the environment, with focus on the latter likely to be especially key to both driving market competitiveness post-Brexit and achieving sustainable intensification. Adoption of multifunctional solutions will be critical to realising the sustainable intensification agenda, and thus validation of production techniques that provide high levels of such additionality should be prioritised for nearmarket validation.

Despite their demonstrated benefits, to date commercial uptake of living mulches in UK arable farming has been prevented by production conflicts and practical difficulties in the management of 'polycultural' systems. Recent work by Siller et al. (2016), for example reports significant benefits of living mulches to US corn production, but at the expense of crop yield, with similar yield suppression also reported elsewhere (e.g. Carof et al. 2007). Though measures to mitigate yield suppression have been attempted, for example through varying seed rates of the main crop (Hiltbrunner et al. 2007b), these have yet to resolve this issue in any commercially meaningful way. Using commercially available machinery and precision agricultural technologies (PAT), however, affords an innovative opportunity to overcome the restrictions that have prevented commercial uptake of living mulches to date. The proposed project aims to make use of these innovations to demonstrate and commercially validate that living mulches are compatible with, and both profitable and beneficial for, UK arable production. Of particular importance to demonstrating compatibility of living mulches to modern arable production is state of the art strip-tillage machinery, allowing crops and clover to be simultaneously sown into cultivated bands in a single pass, or for crops to be drilled/cultivated in strips into preexisting clover understories. As Core Partners of the Innovation Centre for Crop Health and Protection (CHAP), STC have access to one of the UKs only Baertschi Oekosem ROTOR Strip Tillers, a CHAP asset

based on site that has the capacity to revolutionise drilling into permanent ground cover (specifications are included in the supporting material), or simultaneous sowing of multiple crop/noncrop bands in a single machinery pass. Manterra Ltd are the UK importer for this Swiss-based machinery.

Funds were secured through the current project to incorporate this new-to-market machinery to allow commercial validation (farm sites), demonstration (STC/Manterra) and dissemination (STC/Manterra and farm sites) of living mulch production, and overall project management (STC) to ensure that the work meets its requirements for reporting and data sharing.

Though the multiple benefits of living mulches per se are already available to farmers and not especially innovative in their own right, delivering a viable means for farmers to realise these benefits by incorporating living mulches into profitable, conventional arable cropping is highly innovative. The project innovation will thus be to utilise recent research and development into drilling techniques (i.e. strip-tilling/band-sowing) and precision machinery steering solutions to demonstrate that these practises can deliver living mulches as a viable alternative to standard arable 'monocultures'. Combining precision steering with strip-tilled and band-sown plantings (crops grown in 25cm bands at 50cm centres to produce 25cm rows between crops) should permit establishment and long-term persistence of clover understories to deliver key inputs during the crop growing cycle (particularly N), whilst also protecting soils and improving water/nutrient/OM retention post-harvest. Using PAT, coupling of tractor and implement steer can already provide the required sub-inch accuracy needed to repeat drill into inter-clover strips year after year through GPS/RTK auto-steer, though strip-tilled band-sowing could theoretically be undertaken independently of PAT uptake. Though PAT assisted strip-tilling/band-sowing to promote polyculture is especially innovative, the benefits of polyculture per se are well-established and the production method proposed is achievable with commerciallyavailable machinery and technologies.

Aims and objectives

The aim of the proposed project is to demonstrate and validate living mulches as a viable, achievable and profitable option for arable farmers in the UK. As such a primary outcome from this project will give evidence that living mulches are compatible with current cereal production, across PAT uptake spectra, and can provide multiple-benefits to farmers which would encourage their use. A further outcome, crucial to the project's success, is engagement of the arable sector with the project. This will be assured through a series of selected outward-facing events coupled with zero-cost opportunistic dissemination and engagement of a broader industry network via 'Early Adopters' and a Factsheet.

ON-FARM VALIDATION

Validation trials at STC and Hessleskew Farms

In order to validate the use of strip-tilled living mulches in cereal production the project is being run at both STC farm (just outside Cawood, North Yorkshire) and Hessleskew farm (near Sancton, North Yorkshire). Results from both sites will be compared, allowing validation across soil types, production systems and winter and spring crops.

Stockbridge farm (53°49'10.6"N 1°08'57.2"W)

Stockbridge farm sits on 200 acres of mixed soils comprised mainly of sandy loam, sandy clay loam and clay loam. The sand in the clay loam helps improve drainage while still retaining moisture and nutrients. Though benefits of living mulches could still be expected across these soil types, wider environmental gains of this approach are also a key focus on site. As a mixed cropping research farm with a strong history in agri-environmental projects, a key driver for living mulch validation at STC, alongside improvements to soil, is promotion of soil-dwelling beneficial organisms and insect pollinators. Thus this platform was run as low-input conventional in 2018, applying inputs (i.e. N and fungicide) equally across the clover and conventional plot.

Hessleskew farm (53°51'09.2"N 0°34'52.7"W)

This 172ha commercial farm produces a mixture of potatoes, cereals and vining peas in rotation, on Yorkshire Wolds soils mainly comprised of clay loam (see Results section). In general such soils are good for water and nutrient retention, and as such can be a good growing medium. Lack of drainage can become a problem if too much precipitation occurs, however, meaning the land can be hard to work at certain times of the year. Simultaneously, sitting over chalk adds pressure to improve N use efficiencies to limit N entering the water table. Regular additions of Organic Matter (OM) can nevertheless improve nutrient accessibility and drainage, with living mulches being a potential means to achieve this input (see Results for OM%). Thus inputs at Hessleskew varied according to plot type, with clover plots receiving few to no inputs, *vs* control plots receiving N and fungicide as per standard practice.

Plot areas and crops

The project plot at STC covers 3.1ha, with 2.65ha of this grown as a living mulch (see Fig 1), with a white clover (variety Aberpearl) mulch being validated with spring barley under a low-input regime in terms of nutrient addition and fungicide use. The plot at Hessleskew (Fig 2) covers 23ha overall, with white clover (1:1 mix of the varieties Crusader and Liflex) used as a mulch with winter wheat under a low/zero input production model covering 8ha. Crop inputs for both sites are shown in Appendix 1.



Figure 1. STC plot map (Google maps).



Figure 2. Hessleskew plot map (Google maps).

Methodology and Materials

Validation platform descriptions

The STC site was sown with a malting spring barley (Propino), which has been in the recommend list since 2010 and according to Syngenta "remains the main-stay of the English brewing market." This variety's robust disease profile and suitability to grow in any region and soil type were further reasons why it was chosen over others in the recommended list. Propino was drilled at 180kg/ha to reach a target plant population of 250 - 300 plants/m² in both treatments. White clover Aberpearl was sown at 10kg/ha (in the same pass) and the whole plot was then rolled to reduce moisture loss, improve pre-emergence herbicide efficiency and improve establishment via seed to soil contact. Sowing was undertaken using the CHAP Baertschi Oekosem ROTOR strip till cultivator, following initial shallow cultivation of the plot.

Crop nutrition was delivered by application of broadcast N, applied across the whole plot at a relatively low rate (220 kg/ha Nitram; 80 kg/ha N), this model having been selected for use at STC in an attempt to show benefit of the clover living mulch to crop production, particularly in later years once clover had become well established.

A fungicide programme was applied to whole plot on the 19th June 2018, consisting of application of Cello @ 0.75L/ha (for eyespot, powdery mildew, yellow rust, brown rust, ear disease complex, *Fusarium* ear blight and reduction of sooty moulds (Bayer Crop Science)) and Amistar Opti @ 0.5L/ha (to prevent and control brown rust, net blotch, *Ramularia* and *Rhynchosporium*). Both applications were made at a water rate of 200L/ha (see Appendix 2 for timings).

At Hessleskew, winter wheat (var. Zyatc) was drilled at 120 seeds/m² in both conventional and clover plots on the 10th October 2017, pre-establishing these plots ahead of the project start. Clover was also pre-established at Hessleskew, having been co-sown with OSR in a single machinery pass in August 2016, at a rate of 4 kg/ha (a higher rate being used at STC to sow clover in 2018 to provide some insurance against poor establishment, given that the plot here was not pre-existing prior to the start of the project).

The conventional plot at Hessleskew had been ploughed and power-harrowed pre-drilling, with the CHAP Baertschi Oekosem ROTOR strip till cultivator used to cultivate strips for winter wheat within clover, which was sown with a precision drill mounted behind the strip-till. The clover/wheat plot received no N or fungicide (zero input) in 2017/18, whereas the conventional control plot received N at 220 kg/ha (split equally across two applications in mid-March and mid-April 2018) and standard fungicide applications at T1 and T2. No T3 fungicide was applied as 2018 was notably dry and a T3 not considered necessary.

Assessments

Field assessments were carried out on both trial sites, though more extensive data collection was undertaken at STC. Data sampling points were initially GPS marked at STC and Hessleskew (see Appendix 1 for dates) and each site then had soil samples (x15) taken at the start of the trail, providing baseline figures for soil to be compared back to at the end of the growing season, and in later years of the project. Data collection then continued throughout the season at both sites, with all assessments that were carried out at Manterra and STC shown in Table 1, and specific methodologies used for all assessments provided in the Appendix.

Category	Assessment	STC	Hessleskew
FLORA	Crop emergence	1	1
	Ground cover	3	3
	ATleaf	2	1
	Leaf tissue nitrogen	2	1
	Canopy height	2	1
	Ear length	0	2
	Ear and tiller count	1	2
	Harvest biomass	1	1
FAUNA	Worm counts	1	0
	Visual transect	5	3
	Slug and Carabid	11	0
	Insect Quadrat	0	1
	Avian count	0	1
	Pest and disease	3-4	0
ABIOTICS	Soil moisture	9	1
	Soil analysis - N	1	1
	Soil analysis – health and OM	1	1
	Soil compaction	1	0

Table 1. Data collected across STC and Hessleskew farms in the 2018 growing season. Numbers show the number of assessment occasions. For details and dates of assessments see Appendix 1 and 2.

Results and Discussion

FLORA

Crop emergence

Emergence of barley was higher at STC when drilled with clover, yet lower at Hessleskew when drilled into a pre-existing clover mulch (Figs 3 and 4). Decreased emergence in the bare soil plot at STC may have resulted from the relatively poorer soil structure observed in parts of the bare soil plot, though it deserves note that sampling was avoided in the worse-affected areas at the far edge of the field. Lower emergence at Hessleskew within the living mulch plot, and particularly the contrast here with results from STC, might be explained by the pre-established nature of the clover at Hessleskew, as well as the autumn-sown nature of the crop; a pre-established living mulch being more likely to have competed with a more slowly emerging crop, particularly in a notably dry year, with a notably mild winter (which would have allowed the clover to continue growing post crop drilling). Data were also collected later in the year at Hessleskew, by which point any competition effects could have been exacerbated *vs* earlier season counts at STC.

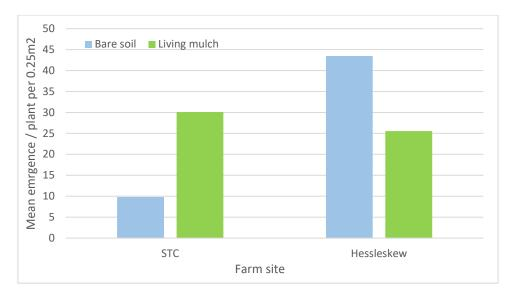


Figure 3. Mean crop emergence count (mean plants per 0.25m²) for spring barley at STC (01.06.18) and for winter wheat at Hessleskew (03.07.18).

Ground cover

Ground cover of clover and weeds were assessed at both sites throughout the season (Tables 2 and 3). As clover was pre-established at Hessleskew, ground cover was already high for clover early in the season, demonstrating the protective effect that living mulches can exert post crop drilling. Clover cover remained high at Hessleskew over the season, seemingly providing a level of weed surpression. Having been co-sown with the crop, clover cover at STC increased slowly throughout the season, though had reached levels of cover seen at Hessleskew by the end of the year (data not shown, but to be included in the next report). A similar pattern of clover development was seen previously at Hessleskew in 2016/17 - i.e. where clover developed slowly at first, but rapidly post-harvest of crop in the autumn.

Table 2. STC - Ground cover (n	mean percentage) of clover and	weeds (various dates).
--------------------------------	--------------------------------	------------------------

	Clover cover		Clover cover Weed cover		Tota	al cover
Date	Bare soil	Living mulch	Bare soil	Living mulch	Bare soil	Living mulch
12.06.18	0	0	2	5	2	5
07.08.18	0	7.5	4	12	4	19.5
04.09.18	0	17.5	7	15	7	32.5

Table 3. Hessleskew - Ground cover (mean percentage) of clover and weeds (various dates).

	Clover cover		Clover cover Weed cover		Total cover	
Date	Bare soil	Living mulch	Bare soil	Living mulch	Bare soil	Living mulch
20.07.18	0.0	94.3	3.1	0.0	3.1	94.3
01.08.18	0.0	93.0	2.7	1.4	2.7	94.4
31.08.18	0.0	88.0	2.7	1.6	2.7	89.6

Leaf chlorophyll

Leaf chlorophyll was assessed at the two sites using a handheld AtLeaf meter (Fig 4). At both sites a consistent trend was seen for reduced leaf chlorophyll under the living mulch *vs* bare soil treatment, though differences were relatively small. Given the lack of clover early in the season at STC it is possible that other factors may explain this result – e.g. banding of the crop in the living mulch treatment leading to higher per plant competition for N per unit area. Should future data support this, it would suggest benefit to utilising N placement techniques in living mulch systems. It is also worth noting that it has been suggested that during initial establishment, clover may be a net N user, despite being a legume. This might also explain this result, and would support benefit of N application to clover postsowing.

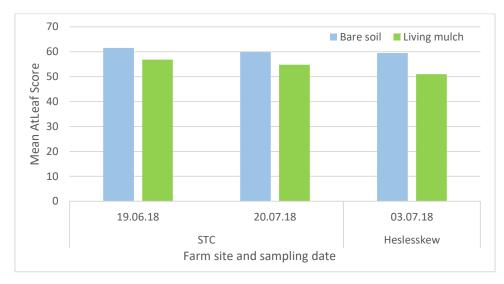


Figure 4. Mean crop AtLeaf scores for spring barley at STC and for winter wheat at Hessleskew (various dates).

Leaf Tissue Nitrogen

Leaf tissue N was assessed at both sites in early July (Fig 3), and again at STC on the 23rd July 2018 (Fig 5). Results showed little difference between treatments, particularly later in the season, though a trend for reduced leaf N was observed, supporting results obtained for leaf chlorophyll content above.



Figure 5. Mean leaf tissue N (%) for spring barley at STC and for winter wheat at Hessleskew (various dates).

Canopy height

Canopy height appeared slightly increased under the living mulch treatment at STC, but decreased under this treatment at Hessleskew (Fig 6). It is possible that the more advanced stage of the clover at Hessleskew, along with the dry year and variable approach to crop inputs, led to increased competition between clover and crop at this site *vs* STC.



Figure 6. Mean crop height (cm) for spring barley at STC and for winter wheat at Hessleskew (various dates).

Ear length

At Hessleskew data were collected on ear length on two separate occasions, on both of which ear length was increased in the crop when grown with a living mulch (Fig 7).

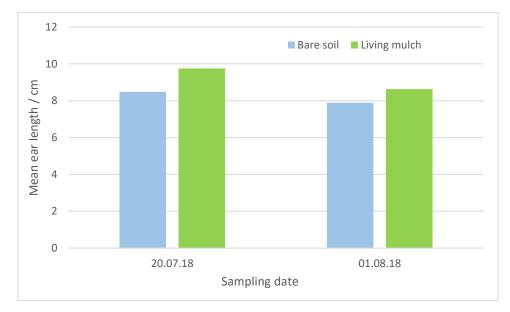


Figure 7. Mean ear length (cm) for winter wheat at Hessleskew (various dates).

Ear and tiller count

At both sites ear and tiller number were reduced under the living mulch treatment (Figs 8 and 9), this being far more pronounced at Hessleskew. As for other variables above, it is possible that the more advanced stage of the clover at Hessleskew, along with the dry year and varying input regime followed, led to increased and unexpectedly high levels of inter-specific competition between clover and crop at this site *vs* STC.

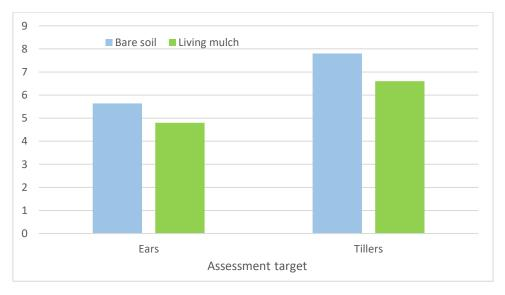


Figure 8. Mean ear and tiller number for spring barley at STC, as assessed on the 17.08.18.

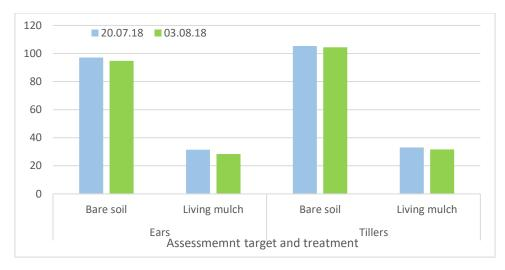


Figure 9. Mean ear and tiller number for winter wheat at Hessleskew (various dates).

Harvest biomass

Fresh weights of both ears and straw were taken at the two farm sites at point of harvest (01.08.18 Manterra; 17.08.18 STC) (Fig 10). For STC, where clover was less mature but beginning to develop by this time, increased crop biomass was recorded under the living mulch treatments, particularly for straw. However, the opposite was true at Hessleskew, with a steep reduction in crop biomass observed for ears and a less significant reduction seen for straw. As mentioned above, in an extremely dry year it is possible that excessive competition with clover at Hessleskew, coupled with varying inputs – especially for N, gave rise to this result. The earlier sowing of the crop could have also played a role, allowing for clover to close-in around the young crop ahead of the crop being able to grow away (particularly with the mild winter of 2017/18). If these results were to be repeated, this might support use of living mulches in fast-developing spring crops, but caution against use in winter-sown crops. Cropping at Hessleskew in 2019 will be to spring barley in order to try to demonstrate improved performance of spring cropping under living mulches on site, though work on a separate H2020 project at STC will look to investigate whether late-sown winter wheat in 2019 will compare more favourably to autumn sown winter wheat under living mulch production.

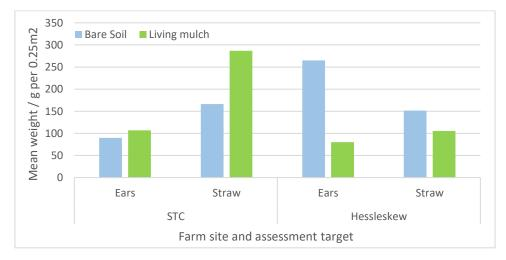


Figure 10. Mean crop biomass for spring barley at STC and for winter wheat at Hessleskew.

FAUNA

Worm counts

Worm counts were only made at STC in 2018, on the 12th June 2018. Counts were relatively low and found an average of 1.65 worms per sample in the living mulch plots *vs* twice as many in the bare soil plots. This early in the season differences between treatments in worm counts were not expected (as worms would not have time to respond to treatment by this time), with this representing baseline data for comparison against in future years.

Visual transect

Visual transects were walked across the season at both sites (5 times at STC, 3 at Hessleskew) and the numbers of individuals belonging to key insect groups observed, with counts corrected for sampling effort before comparing total figures. At STC (Fig 11) there was little difference in bumblebee and butterfly/moth visitation between treatments, though as clover had yet to fully establish in 2018 this was not unexpected and will be compared against future transects in 2019 when clover cover / flowering will have increased. Interestingly, numbers of hoverflies and ladybirds appeared higher in bare soil plots at STC. Reasons for this remain unknown, though a potential edge effect could explain this pattern (particularly if repeated in future years).

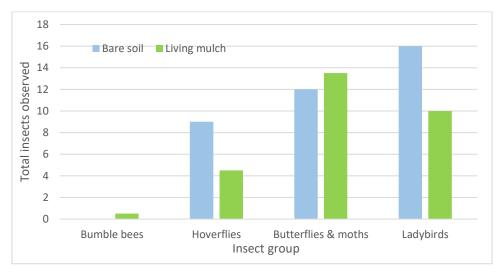
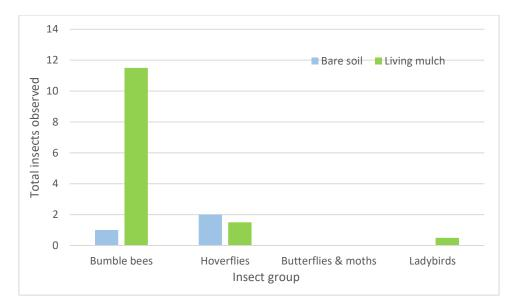
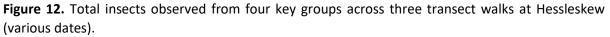


Figure 11. Total insects observed from four key groups across five transect walks at STC (various dates).

Fewer insects were observed at Hessleskew throughout the season (Fig 12), though this was not surprising given that STC is a generally more biodiverse site. The one exception was for bumblebees, where at Hessleskew far more of these key pollinators were observed and there was a clear pattern for increased bee visitation in the living mulch plots *vs* the clover plots. This likely reflects the fact that clover at Hessleskew was fully developed in 2018, and thus provided not only good ground cover (see above), but also good provision of floral resources (with clover being a preferred species for bumble bee foraging). Floral provision was assessed at Hessleskew on three dates in July/August 2018, finding that on each occasion between 5 and 8 flowers were present on average in a 0.25m² quadrat. Scaled-up this equates to a significant bee foraging resource of between 200,000 and 320,000 flowers per ha.





Slugs and Carabids

Slug and carabid counts were undertaken at STC throughout the 2018 season (Fig 13). As a probable result of dry weather, slug counts remained low throughout the sampling period. However, following heavy rainfall in mid-Aug increased trap catches were recovered from living mulch plots, supporting that slugs may pose increased risk under living mulches in much the same way that they pose a threat where cover crops are used. Given the potential significance of this pest, particularly in light of the recent metaldehyde withdrawal, slugs will continue to be monitored in future years. Carabids (a potential predator of slugs) were not observed in 2018, though this not unexpected given that, a). carabids are only monitored here via their occurrence in slug traps (which is not the optimal means to assess their populations), b). low slugs counts support that carabid prey numbers were low, and c). it could be expected that carabids would take longer than slugs to respond to living mulches in terms of population build-up.

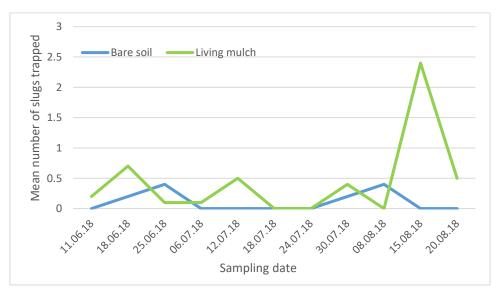


Figure 13. Mean total slugs trapped at STC (various dates).

Insect Quadrat

At Hessleskew only spiders were observed in any numbers during insect quadrat sampling on the 31st August 2018, with an average of 0.8 spiders per quadrat observed in the living mulch, over no spiders at all in the bare soil plots. Though this figure in itself appears low, this equates to over 30,000 spiders per ha in the living mulch treatment, *vs* none in the bare soil treatment.

Avian count

Casual observations of the living mulch plot at Hessleskew had suggested that more birds may have been visiting this *vs* the bare soil plot. A bird count was undertaken on the 31st August 2018 and found 9 corn buntings visiting living mulch plots (in a 15 minute assessment window) *vs* none visiting bare soil plots. An avian count was only made at Hessleskew in 2018, though will be repeated at both sites in 2019.

Pest & disease incidence and severity

Pest and disease assessments were made at STC on multiple (4 and 3, respectively) occasions throughout 2018, though data have yet to be fully processed to produce indices from raw figures on incidence and severity. Given that clover did not begin to establish until late in the season, it is unlikely that differences between treatments will be seen in this data, though it will serve as a useful baseline for comparison in future years.

ABIOTICS

Soil moisture

Soil moisture at STC across the season varied little between bare soil and clover treatments (Fig 14), especially early in the year, though this was not surprising given that clover did not begin to establish until later into the summer. Soil moisture was also typically low in what was a notable dry year (with it being impossible to assess soil moisture on site during the height of the summer due to the ground being too hard for the moisture probe to be inserted), though peaked following heavy rainfall on the 14th August 2018 (12.5 mm). On this sampling date reduced moisture levels under the living mulch treatment were apparent. By this date clover coverage was approaching 10%, potentially supporting that clover coverage, even at this relatively low level, might help to dissipate heavy rainfall and thus increase soil workability during periods of wetter weather. The ability of higher levels of clover cover to potentially exert an even clearer effect on soil moisture levels will be assessed in future years, when (likely) increased rainfall should help to discern differences between treatments.

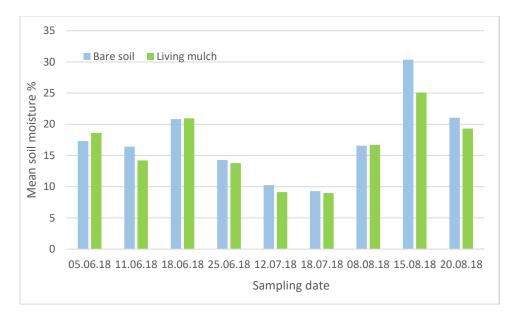


Figure 14. Mean soil moisture (%) at STC (various dates).

At Hessleskew, soil moisture was only assessed on the 20th July 2018, following a period of more than a month with very little (if any) precipitation. Soil moisture was understandably low at this time, though apparently increased under the living mulch treatment, potentially supporting that mature clover mulches are able to help soils retain moisture under very dry conditions, either through improved OM content or some other factor (e.g. microclimate creation).

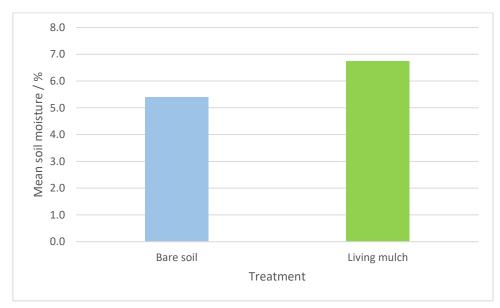


Figure 15. Mean soil moisture (%) at Hessleskew, assessed on the 20.07.18.

Soil analysis

Soil mineral nitrogen

Soil ammonium and nitrate were assessed early in the 2018 growing season at both sites (Fig 16). There appeared to be little difference between treatment areas at STC in either variable, though this was to be anticipated based on clover having only just been sown and N being applied evenly to both plots. At Hessleskew, greater differences were apparent, with both ammonium and nitrate increased in the bare soil treatment. This was not unexpected, however, as the two plots were managed independently in terms of N application (i.e. with the bare soil treatment receiving standard artificial N application, and the living mulch treatment not). Application of artificial N to the bare soil treatment could also help to explain earlier results for leaf chlorophyll and leaf N at Hessleskew, particularly in a year that may have biased any overall interaction between the crop and clover away from 'facilitation' and more towards 'competition' (again, see earlier).

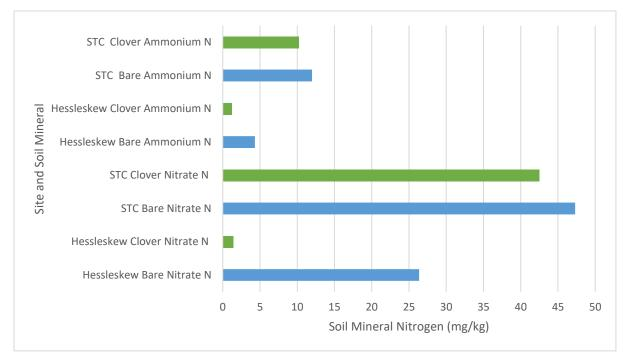


Figure 16. Mean soil Mineral Nitrogen (mg/kg) at STC and Hessleskew Farm, as assessed on the 11.06.18 at STC and the 14.06.18 at Hessleskew.

Soil Health and Soil Organic Matter (%)

Encouragingly, soil health scores, as assessed at the end of the 2018 season, were higher at both sites where crops had been grown in clover living mulches (Fig 17). Absolute differences were slightly higher at Hessleskew (+0.6 on average) than STC (+0.5), though this could have been expected based on the longer presence of the clover living mulch here.

Soil Organic Matter at STC was similar across the two treatments (Fig 17), varying by only 0.3% on average, though this was not unexpected given that clover had yet to fully establish and be mown. Where clover had been pre-established in 2016/17 at Hessleskew, OM content of the soil appeared to have increased (from 3.7% to 5.0% on average), though data in future years should confirm if this is the case (i.e. by comparing to past OM content in the clover on the same plot).

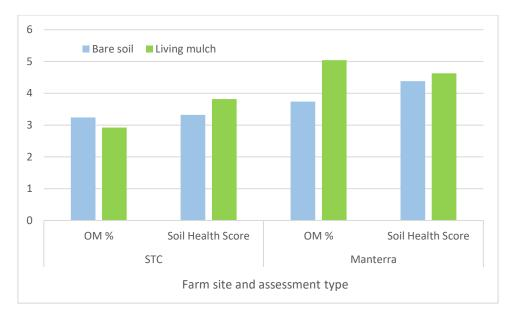


Figure 17. Mean Soil Health Score Organic Matter % at STC and Hessleskew Farm, as assessed on the 05.09.18.

Soil compaction

Soil compaction at STC could only be reliably measured on the 8th June 2018, due to very dry conditions preventing assessment on later dates (i.e. the compaction probe could not be inserted into the soil without damage). This data was somewhat variable depending on depth (Fig 18), but nevertheless provides a baseline assessment for comparison against in future years.

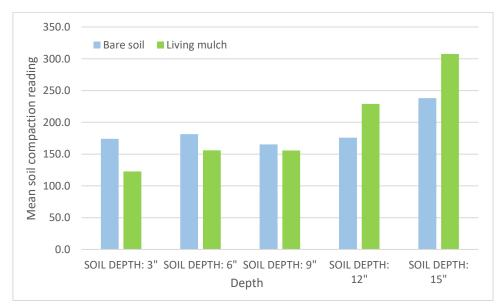


Figure 18. Mean Soil compaction readings at varying depths at STC, as assessed on the 08.06.18.

Conclusions

<u>STC</u>

Clover establishment at STC was slow during 2018, as a likely result of notably dry conditions prevailing throughout the summer period. Nevertheless, clover had begun to establish by the end of the season, with early 2019 assessments supporting good clover cover with no need to re-sow the living mulch for 2019. This same pattern of establishment has been observed previously at Hessleskew with autumn sown crops and supports that crop and clover can be effectively established in both spring and winter crops in a single pass operation with appropriate machinery. This also suggests, however, that if following this approach only low levels of clover cover are likely to be attained in the first season, particularly if weather conditions are sub-optimal for establishment.

Given the slow establishment of clover, it was not unexpected that few differences would be observed between bare soil and living mulch treatments at STC in 2018, where for most variables recorded 2018 data represent a 'baseline' against which future measurements will be compared. Nevertheless, for selected later season data benefits appeared to be emerging within the living mulch plot, particularly in terms of soil moisture management and, potentially, soil health. At the same time, however, possible negative effects of living mulches were also highlighted at this time – e.g. for slug risk and biomass.

<u>Hessleskew</u>

At Hessleskew the potential risk of living mulches to crop biomass was more pronounced, though 2018 results may have been exacerbated by weather conditions from the winter of 2017/18 and the spring/summer of 2018, which could have been expected to drive more pronounced inter-specific competition between the crop and clover than would be expected in a more 'normal' year. Absence of applied N would have also impacted crop performance *vs* the conventional plot, particularly in a 'high-stress' year for crop growth *per se*, though it deserves note that crops still yielded in clover plots under a zero input regime, potentially deriving natural N inputs from the clover. Although improved biomass etc. could have been expected had N been applied to the living mulch plot, a potential risk of living mulches to winter crops has been suggested here, and results may support that this approach is better suited to spring cropping where crops are able to advance faster post-sowing to establish themselves more firmly before clover is able to 'close-in' around them. Spring crops will be sown at Hessleskew in 2019 in the hope that crop biomass results will be more positive, though the possibility of improving results in winter cereals through late sowing and N provision will be investigated as part of a separate project at STC.

Data collected on the environmental gains of living mulches at Hessleskew were more positive than those collected on crop performance. The potential for living mulches to encourage pollinators and predators was particularly evident, with bumblebee visitation more than an order of magnitude higher where clover was present, and spiders only observed in living mulch plots. Results on soil condition and health were equally encouraging, with marked gains in soil organic matter, and smaller improvements in 'soil health', seemingly existing for production under living mulches at Hessleskew. Although the NRM soil health assessment scores do not allow further comment on which elements of 'soil health' might be being promoted here, further work is planned for 2019 that will hopefully allow comment on this in future years of the project.

KNOWLEDGE TRANSFER

WP2: Industry demonstration

An initial 'Demonstration Event' at STC was planned to take place early in the project (by the 31st March 2018), but was delayed, now being scheduled to run in June 2019. The event was initially delayed due to the start date of the project being put back until the 6th March 2018, leaving insufficient time to organise a large event for the end of March, at which time the event was rescheduled for November 2018. However, following a difficult year for clover establishment under very dry conditions post-sowing, it was felt that it would be beneficial to postpone this event until the following June, by which time it was hoped that the clover should be better established (this now being confirmed as being the case).

Over the course of the reporting period it was also confirmed that the project would feature at LAMMA 2019, using project resources to part-fund an exhibition stands under Milestone 2.3. Planning for this activity took place during the reporting period, though the event itself, which ran in January 2019, will be reported on in the next Scientific Report.

WP4: Peer-to-Peer Exchange

Event*	Location	Date(s)	Audience	No. engaged
Anderson's Agri-	STC	14.03.18	Agronomists;	25
Consultants Event (Pr/Pl)			Farmers; Policy;	
Manterra Open Days 2018 (Pl)	Hessleskew Farm	29-31.05.18	Farmers	100
ARUP/Yorkshire Water Meeting (Pr/Pl)	STC	05.06.18	Agronomists; Farmers; Policy;	5
Bayer Open Day (Pr)	STC	07.06.18	Agronomists; Farmers;	100
Procam Open Day (Pr)	STC	08.06.18	Agronomists; Farmers;	70
CIH Conference (Pr/Pl)	STC	16.06.18	Growers	25
NFU Open Day (Pr)	STC	21.06.18	Agronomists; Farmers; Policy;	20
Cockrill's Open Day (Ex/Pr)	STC	02.08.18	Agronomists; Farmers;	40
Delegation of Argentine Farmers Meeting	STC	20.08.18	Farmers; Academia	5
AHDB Senior Staff Visit (Pr)	STC	05.09.18	Policy	2
KTN Masterclass (Pr/Pl)	STC	11.09.18	SMEs	60
CHAP Open Day (Ex/Pr/Pl)	STC	12.10.18	Agronomists; Farmers; Policy; Academia; Press	70
HortScience Live (Ex/Pr/Pl)	STC	17.10.18	Agronomists; Farmers	80
Press Visit by YP (Pr/Pl)	STC	20.11.18	Press	1

Over the course of the reporting period the project was featured at the following on-farm events for peer-to-peer exchange.

*Ex=Exhibit; Pr=Presentation; PI=Plot tour

The project was also included at the following off-site events, making use of marketing material produced during the reporting period, including a project leaflet (draft), flier/poster/signage and 'mini strip-till tractor' (see Appendix 3).

Event*	Location	Date(s)	Audience	No. engaged
Northumberland Show (Ex)	Northumberland	28.05.18	Public; Farmer	50
Great Yorkshire Show (Ex)	Yorkshire Showground	10-12.07.18	Public; Farmers	150
Bert's Barrow Farmer Day (Ex)	Bert's Barrow, Yorkshire	12.08.18	Public	50
FDF Agronomists Meeting (Pr)	Fera, Sand Hutton, Yorkshire	21.08.18	Agronomists	25
BASF/CHAP Agronomists day (Pr)	Fera, Sand Hutton, Yorkshire	03.10.18	Agronomists	25
Countryside Live (Ex)	Yorkshire Showground	20-21.10.18	Public	100
YFFRN Defining a Future for Yorkshire Farming conference (Ex/Pr)	Fera, Sand Hutton, Yorkshire	15.11.18	Agronomists; Farmers; Policy; Academia; Press	150
Harper Adams Invited Lecture (Pr)	Harper Adams University	29.11.18	Academia	20

*Ex=Exhibit; Pr=Presentation; PI=Plot tour

Finally, the project has been covered on a regular basis in the Yorkshire Post, both as part of STC's regular column and independently by Chris Berry ('Putting heart into saving our soil' - published on the 1st December 2018). STC's broader work on clover mulches was also published in the journal Food Science and Technology (Vol. 32: pp. 32-35), though without specific named reference to the current project.

OUTPUTS AND MILESTONES

		Originally proposed		Revis	ed if needed	
Work Package	Milestone/output/outcome	Start (01.02.18)	End (31.12.20)	Start (01.02.18)	End (31.12.20)	Code*
	1.1 Kick-off meeting	-	01.03.18	-	01.03.18	С
	1.2 Annual Meeting Yr1	-	14.12.18	-	14.12.18	С
WP1: Project	1.3 Annual Meeting Yr2	-	14.12.19	-	14.12.19	Р
Management	1.4 Annual Final Meeting Yr3	-	14.12.20	-	14.12.20	Р
-	1.5 Ongoing planning meetings (all yrs by request)	01.02.18	31.12.20	01.02.18	31.12.20	ο
WP2: Industry Demonstration	2.1 Demonstration event Yr1 (winter wheat)	-	31.03.18	-	Delayed to 31.06.19 to ensure good platform establishment after a. later than planned start, and b. poor year for establishment due to drought	D
Demonstration	2.2 End of project conference Yr3 (winter barley)	-	31.03.20	-	31.03.20	Р
	2.3 Presence at external industry event (x1)	01.03.18	31.03.20	01.03.18	31.03.20	CP
	3.1 Commercial validation Yr2	31.03.18	30.09.18	31.03.18	30.09.18	С
WP3:	3.2 Commercial validation Yr2	31.03.19	30.09.19	31.03.19	30.09.19	Р
Commercial	3.3 Commercial validation Yr3	31.03.20	30.09.20	31.03.20	30.09.20	Р
Validation	3.4 Commercial feedback/survey	30.09.20	30.11.20	30.09.20	30.11.20	Р
WP4: Peer-to-	4.1 Yr1 peer-to-peer on-farm workshops (x3)	31.03.18	30.09.18	31.03.18	30.09.18	С
Peer Exchange	4.2 Yr2 peer-to-peer on-farm workshops (x3)	31.03.19	30.09.19	31.03.19	30.09.19	Р
	4.3 Yr3 peer-to-peer on-farm workshop (x3)	31.03.20	30.09.20	31.03.20	30.09.20	Р
	5.1 Yr1 Report	-	31.12.18	-	Delayed to 31.01.19 due to staff changes at STC	D
WP5:	5.2 Yr2 Report	-	31.12.19	-	31.12.19	Р
WP5: Reporting and Publication	5.3 Yr3 Final Report	-	31.12.20	-	31.12.20	Р
	5.4 End of project press article for dissemination to industry press	-	31.12.20	-	31.12.20	Р
	5.5 Co-production of project leaflet	30.09.20	31.12.20	30.09.20	31.12.20	Р

*C=Complete; O=Ongoing; P=Planned; D=Delayed; X=Cancelled. Dark green=achieved as planned; Light green=achieved despite delay; Orange=not achieved

REFERENCES

Brevault, T., Bikay, S., Maldes, J. and Naudin, K. (2007). Impact of a no-till with mulch soil management strategy on soil macrofaunal communities in a cotton cropping system. *Soil and Tillage Research*, **97**: 140-149.

Carof, M., de Tourdonnet, S., Saulas, P., Le Floch, D. and Roger-Estrade, J. (2007). Undersowing wheat with different living mulches in a no-till system. I. Yield analysis. *Agron. Sustain. Dev*, 27: 347-356.

Deguchi, S., Shimazaki, Y., Uozumi, S., Tawaraya, K., Kawamoto, H. and Tanaka, O. (2007). White clover living mulch increases the yield of silage corn via arbuscular mycorrhizal fungus colonization. *Plant and Soil*, **291**: 291-299.

Duda, G.P., Guerra, J.G.G., Monteiro, M.T., De-Polli, H and Teixeira, M.G. (2003). Perennial herbaceous legumes as live soil mulches and their effects on C, N and P of the microbial biomass. *Scientia Agricola*, **60**: 139-147.

Hartwig, N. and Ammon, H. (2002). Cover crops and living mulches. Weed Science, 50: 688-699.

Hiltbrunner, J., Jeanneret, P., Liedgens, M., Stamp, P. and Streit. B. (2007a). Response of weed communities to legume living mulches in winter wheat. *Journal of Agronomy and Crop Science*, **193**: https://doi.org/10.1111/j.1439-037X.2007.00250.x

Hiltbrunner, J., Streit, B. and Liedgens, M. (2007b). Are seeding densities an opportunity to increase grain yield of winter wheat in a living mulch of white clover. *Field Crops Research*, **102**: 163-171.

Nakamoto, T. and Tsukamoto, M. (2006). Abundance and activity of soil organisms in fields of maize grown with a white clover living mulch. *Agriculture, Ecosystems and the Environment*, **115**: 34-42.

Pelosi, C., Bertrand, M. and Roger-Estrade, J. (2009). Earthworm community in conventional, organic and direct seeding with living mulch cropping systems. *Agronomy for Sustainable Development*, **29**: 287-295.

Prasifka, J.R., Schmidt, N., Kohler, K.A., O'Neal, M. and Hellmich, R.L. (2006). Effects of living mulches on predator abundance and sentinel prey in a corn-soybean-forage rotation. *Environmental Entomology*, **35**: 1423-1431.

Saunders, M.E., Luck, G.W. and Mayfield, M.M. (2013). Almond orchards with living ground cover host more wild insect pollinators. *Journal of Insect Conservation*, **17**: 1011-1025.

Schmidt, O., Clements, R.O. and Donaldson, G. (2003). Why do cereal–legume intercrops support large earthworm populations? *Applied Soil Ecology*, **22**: 181-190.

Schmidt, N.P., O'Neal, M.E., Singer, J.W. (2007). Alfalfa living mulch advances biological control of soybean aphid. *Environmental Entomology*, **36**: 416-424.

Anon (2017). Sequestering Carbon in Soil Summary Report. Summary Report from May 3-5, 2017 Conference Chantilly, France. Conference produced by Breakthrough Strategies and Solutions.

Siller, A.R., Albrecht, K.A. and Jokela, W.E. (2016). Soil erosion and nutrient runoff in corn silage production with kura clover living mulch and winter rye. *Agronomy Journal*, **108**: 989-999.

APPENDIX

Appendix 1. Details of assessment methodologies used

Assessment	Materials	Method
Emergence count.	Quadrat.	Place the quadrat at random near the
		sample plot, count the number of emerged
		plants and input the data.
Growth stage.	BBCH- Growth stage Guide.	Look at 5 – 10 random plants at a sample
		point, use the BBCH- Growth Stage Guide to
		assess the average growth stage of the crop.
Ground cover biomass	Quadrat, crop scissors, sample	Place the quadrat at random near the
(weed/clover).	bags, balance (accurate to two	sample plot, use the crop scissors to harvest
	decimal places), foil trays and a	any weeds. Once harvested place in to a
	drying oven.	sample bag, after collecting all the samples
		use a balance to give the biomass. Empty
		contents into foil trays, place into drying
		oven for 24 hours and then reweigh each
		sample.
Ground cover (Weed/clover	Quadrat and camera.	Place the quadrat at random, take an over
cover %).		view picture of the quadrat and estimate the
		percentage cover.
Atleaf chlorophyll	Atleaf reader.	At random select a leaf on the crop and use
measurement.		the atleaf chlorophyll reader. Repeat these 5
		times per plot.
Canopy height.	Meter ruler and 1-meter cane.	Use the cane to indicate where the top of
		the canopy is, then measure the height with
		the meter ruler.
Habit/Lodging.	Quadrat.	Place the quadrat at random and estimate
		the percentage of the crop that has lodged.
Slug and carabid count.	Plant pot saucers, bricks, bucket,	Place some chicken feed on the ground near
	trowel and chicken feed	a sample point, place the plant pot saucer
		upside down over the feed. Use the trowel
		to create a channel for the slugs to enter and
		place a brick on top. Collect data weekly and
		move/replace feed when necessary.
Worm count.	Spade and two trays.	Dig a hole half a foot by half a foot and a
		foot deep, place onto tray. Go through the
		removed soil and count the number of
		worms. Replace all the worms and soil back
		into the hole and reconsolidate the soil.
Leaf sample.	Quadrat, crop scissors and	Place the quadrat at random near the
·	sample bags.	sample plot, use the crop scissors to harvest
		the sample. Place into sample bags, return
		to the field lab and prepare the samples to
		be sent to NRM for analysis.
Soil moisture and	Delta-T soil moisture,	Insert the Delta-T soil probe at each sample
temperature.	temperature and EC probe.	point, input the temperature and moisture
		on a data sheet.

Soil Nitrogen (N) / soil health.	Trowel, NRM sample boxes.	Collect soil from selected data points, ensure enough soil is collected to completely fill the NRM sample box.
Avian and Mammal assessment.	Binoculars, bird book (if needed)	While slowly walking between plots, look around for any avian or mammalian animals.
Insect quadrat.	Quadrat	Place the quadrat at random near the sample point, then count the number of insects visible in the quadrat, write them in to the correct order e.g. Diptera, Hymenoptera. This can be taken future to family or genus even species.
Harvest assessment (fresh weight ears and straw, dry weight ears and straw, No. of ears, straw height).	Quadrat, crop scissors and sample bags. Balance and drying oven.	At each data point the quadrat will be placed randomly, use the crop scissors to harvest the contents of the quadrat. Once harvested place each sample in to a bag, after collecting all the samples return to the field lab. Remove all the ears and count them, then measure the length of ten random straws. After this use a balance to obtain the weight of all the straws and ears. Place the straw and ears separately into foil trays, place into drying oven for 24 hours and then reweigh each sample and repeat the process a final time.

Appendix 2. Crop diary

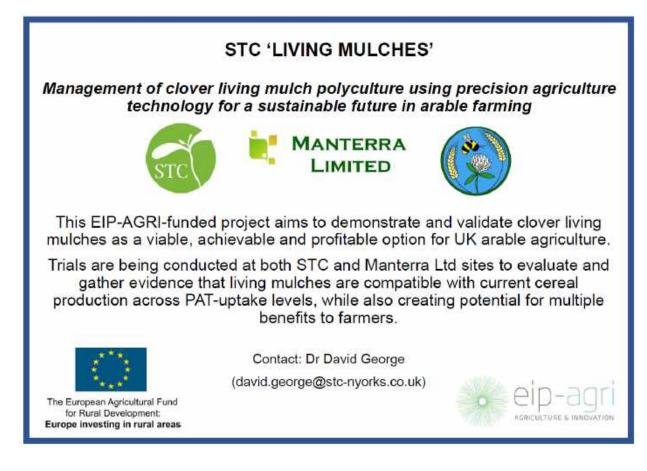
Data collected / activity		Date
Sampling points marked out and GPS taken.	Manterra	08.06.18
Soil samples taken (x15 nitrogen).	Manterra	11.06.18
Leaf sampling NRM – plant foliar suite x 10 samples Manterra		
Data collection: disease assessment and severity.		03.07.18
Data collection: canopy height, AtLeaf, germination,		
Data collected: tiller number, ear number, internode length, canopy	Manterra	
temp, ear disease, weeds %, clover %, no. of clover flowers, ear		20.07.2018
length, soil moisture, soil temperature, insect visual and transect.		
Data collected: tiller number, ear number, internode length, canopy	Manterra	
temp, ear disease, weeds %, clover %, no. of clover flowers, ear		01.08.18
length, insect visual and transect. Harvest samples taken.		
Harvest samples processed. Data collected; Fresh and dry weight of Manterra		02.08.18- 09.08.18
straw and ears, ear numbers, straw diameter and straw height.		
Soil samples taken (x15 soil health).	Manterra	22.08.18
Data collected: Weed cover%, clover cover%, clover flower no.,	Manterra	
clover growth stage, pictures taken (overview/each plot),		31.08.18
soil/clover temperature, insect visual transect, insect invertebrate		51.00.10
and avian/mammal assessment. Photographs taken.		
Drilled platform – spring barley ('Propino', 180kg/ha); white clover	STC	
('Aberpearl', 10kg/ha). Total area 3.1ha made up of 2.65 ha planted		17-18.05.18
clover/barley and the remainder of 0.47ha sown with barley only.		

Platform rolled.	STC	18.05.18
Sampling points marked out and GPS taken.	STC	23.5.18
220kg/ha Nitram applied across whole field area (equal to 80 kg/ha N)		27.5.18
'No clover' sampling points moved to capture more crop emergence (moved closer to the clover plot and shortened). New GPS taken. Crop emergence recorded with a 0.25m ² quadrat (1x per/sampling point) (BBCH 12).		01.6.18
Slug traps set out.	STC	04.06.2018
Data collected: Soil moisture, soil temperature.		05.06.2018
Soil samples taken (x15 nitrogen) at STC field Data collected: growth stage (on data sheet from 5/6/18).		06.06.18
Data collected: soil compaction tests (PSI).	STC	08.06.18
Data collected: slugs, carabids, temperature, moisture and BBCH growth stage.		11.06.18
Data collected: worm count and weed cover %.	STC	12.06.2018
Data collected: slugs, carabids, temperature, moisture and BBCH growth stage.		18.06.2018
Data collected: AtLeaf	STC	19.06.2018
Fungicides applied to whole plot. Cello @ 0.75L/ha. Amistar Opti @ 0.5L/ha. Water rate 200L/ha.		19.06.2018
Data collected: invertebrate assessment.	STC	21.06.2018
Data collected: visual transect.	STC	22.06.2018
Data collected: slugs, carabids, temperature, moisture and BBCH growth stage.		25.06.2018
Data collected: disease incidence and severity.	STC	26.06.2018
Leaf sampling NRM – plant foliar suite (STC) x 10 samples	STC	02.07.18
Data collected: slugs, carabids, temperature, moisture and BBCH growth stage.		06.07.2018
Data collected: slugs, carabids, temperature, moisture and BBCH growth stage.		12.07.2018
Data collected: slugs, carabids, temperature, moisture and BBCH growth stage.	STC	18.07.2018
Leaf sampling NRM - plant foliar suite (STC) x 10 samples	STC	18.07.18
Data collected: invertebrate assessment.		19.07.2018
Data collected: AtLeaf and visual transect.		20.07.2018
Data collected: slugs carabids, growth stage.		24.07.2018
Data collected: temperature, moisture and disease incidence and severity.		25.07.2018
Data collected: slugs, carabids, growth stage, invertebrate assessment and visual transect. Data collected: canopy height, plant length and internodes.		30.07.2018
Data collected: weed and clover %age cover, fresh biomass weight.		07.08.2018
Data collected: slugs, carabids, soil temperature and moisture, BBCH growth stage.		08.08.2018
Data collected: disease incidence and severity, invertebrate assessment and visual transect.		14.08.2018
Data collected: slugs, carabids, soil temperature and moisture, BBCH growth stage, growth habit, canopy height, lodging.	STC	15.08.2018

Harvest assessments: samples collected from each plot and data taken. Plant length, internodes, straw width, ears and tillers per plant, net weight of straw and ears, samples of each plot straw and ears.	STC	17.08.2018
Data collected: slugs, carabids, soil temperature and moisture, BBCH growth stage.	STC	20.08.2018
Harvest assessments: dry weights recorded for ground cover and first weighing of straw and ear samples from assessment on 17.08.18.	STC	22.08.2018
Soil samples taken (x15 soil health) at STC's field.	STC	23.08.18
Data collected: dry biomass weight.	STC	23.08.2018
Harvest assessments: final dry weight of samples collected 17.08.18.	STC	30.08.2018
Data collected: visual transect, clover and weed %age cover. GPS points taken.	STC	04.09.2018
Data collected: soil compaction.	STC	05.09.2018

Appendix 3. Marketing material

Project signage



Project leaflet (draft)





THE CHALLENGE

The need to produce food and reduce the impact of farming on the environment is a universally recognised issue. Living mulches have significant potential as a sustainable means of anable production; creating a natural ecosystem of ground cover which supresses weeds and lowers soil erosion whilst improving water holding capacity and increasing beneficial predatory insect diversity. Leguminous living mulches, such as clower used in this research, aid soil fertility by making atmospheric nitrogen available to crops. The research carried out at STC will give growers confidence to manage polyculture systems using precision agricultural sechnologies (PAT) so that sustainable practices can be adopted while maintaining ar improving crop yield and quality.



THE OPPORTUNITY

RPA is primarily overseen by STC who are working in collaboration with Manterra Ltd. The three year project focuses on spiring barley and clover; where precision assisted sowing techniques to strip/band till will be implemented to confirm the valuable benefits of these polyculture systems in modern day farming. The research will be carried out at STC and Hessleskew Farm (Manterra Ltd) and will be supported by pre-existing living midch platforms which includes a range of arable crops and under-sown crops into permanent ground cover.



THE SOLUTION

Technological advances in drilling mean that living mulch strategies are becoming more compatible in arable production. The Swiss made Baertachi Dekosem ROTOR Strip Tiller (imported by Manterra Ltd) overcomes past restrictions as it can under sow directly into permanent ground cover and also be used in multi-crop drilling; such as strip tillage where the arable crop and clover are sown simultaneously in a single machinery pass. This research will velidate that fiving mulches along with (OSS guided strip tilling/band sowing techniques can be beneficial both sustainably and for profitability. Project 'mini-tractor' (pictured in use at 'Hort Science Live' 2018)

