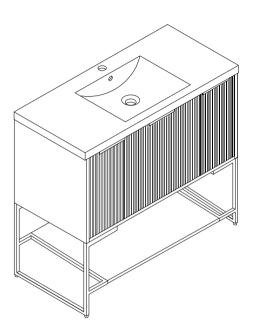
Installation Manual-BV A01148



THANKS FOR WATCHING

Your feedback is invaluable to us and we would love to hear about your experience. Please take the time to leave us a review.



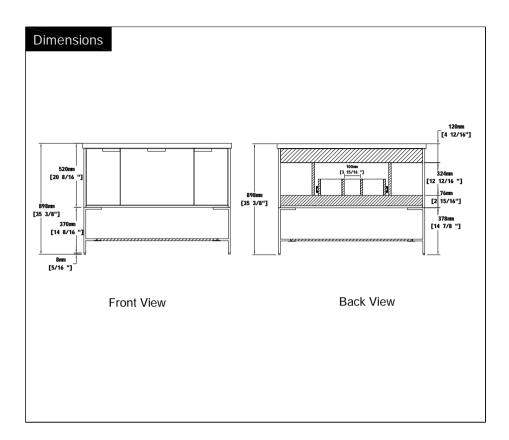


Thank you for shopping with us!

We encourage you to take a few minutes to go through this booklet. It contains important information on installation and care tips to keep your furniture looking as good as new.

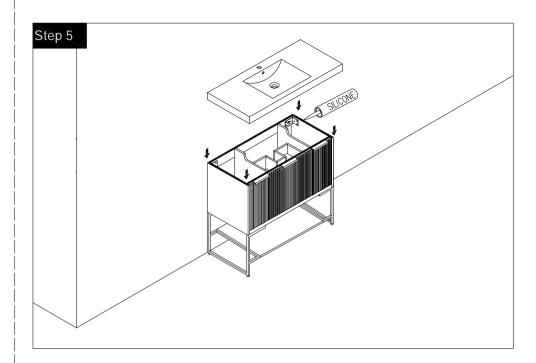
Item NO.:BV A01148

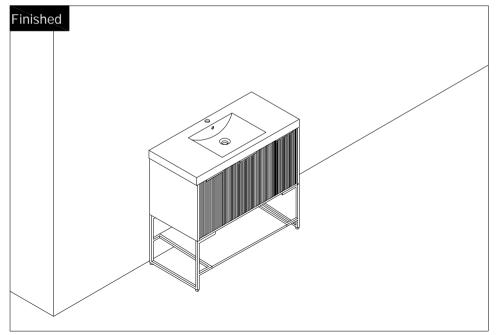
Hardware Tools Description QTY NO. M4X12 12 Screws M4x12mm 2 В Expansion Bolts SILICONE) Screws for fix on the wall M5.5x60 [46 14/16 "] 48Ómm [18 14/16 "]

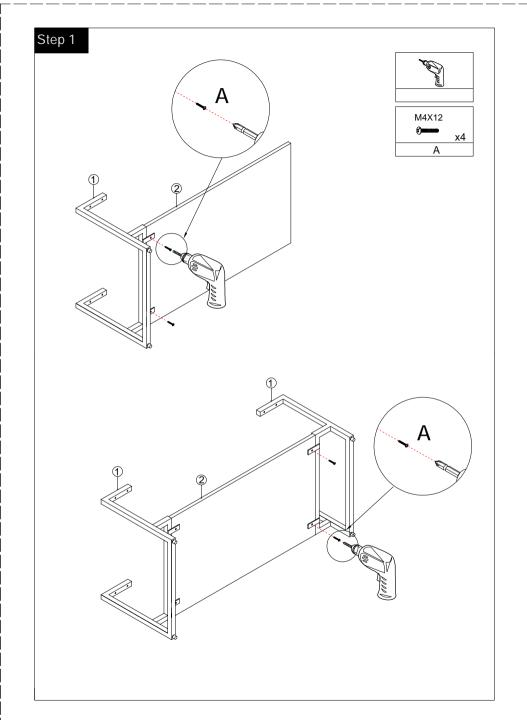


CARE CLEANING AND MAINTENANCE

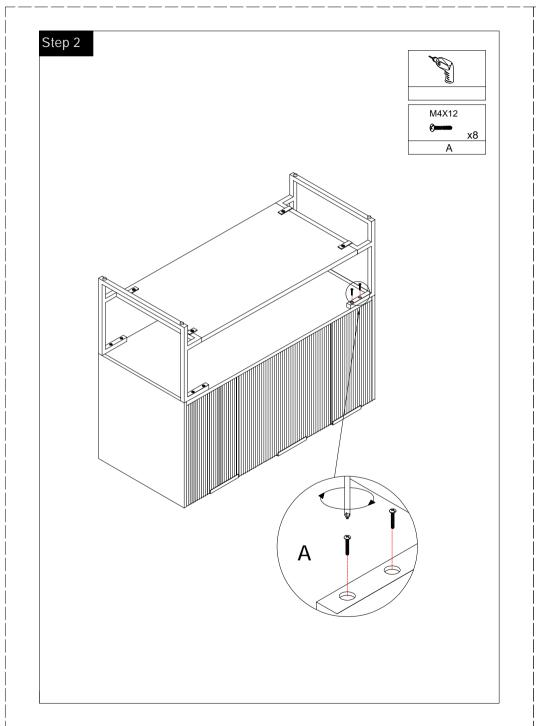
- 1. Dust regularly with a soft, dry cloth.
- 2. Avoid the use of all chemicals household cleaners, abrasives, or cleaners that contain lemon, vinegar, or other acids that may damage the finish.
- 3. Excessive exposure to sunlight and extreme changes in temperature and moisture can damage wood furniture.
- 4. The sink top is resilient, but care needs to be taken to preserve its appearance.
- 5.Do not place hot appliances, such as curling irons and hot hair dryers directly on the countertop. Wipe spills immediately.

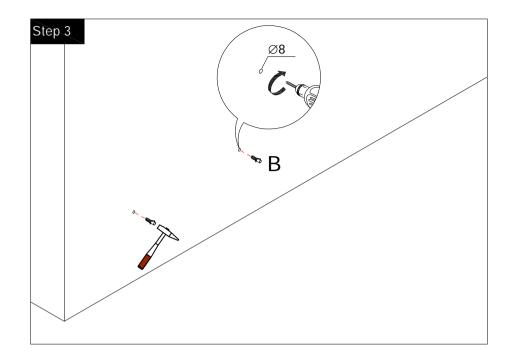


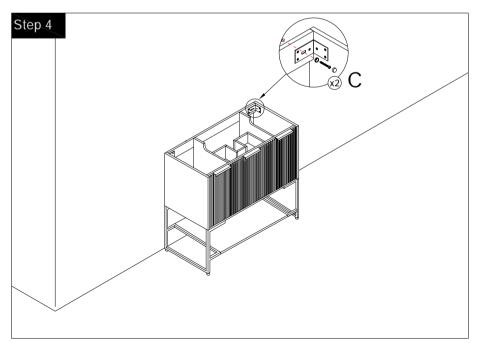




Page 5







Page 3