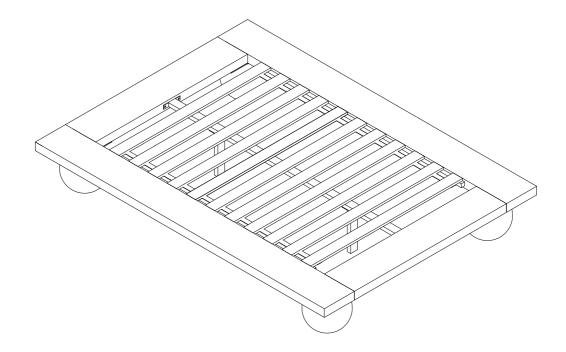
## **Assembly Instructions**

#### **Ballico Series**



# Lifely\*

Product Code
BLC-BBK-OAK Ballico Bed Base King
BLC-BBQ-OAK Ballico Bed Base Queen
Dimensions(W x D x H)

1870x2070x325mm 1570x2060x305mm

#### **Important**

Please read through instruction carefully Before assembly and keep for future reference.

For our full catalogue of assembly instructions, Visit: lifely.com.au/assembly.

### Important Tips and Maintenance





1.

Keep children and animals away from working area as smaller parts may cause choking if swallowed.



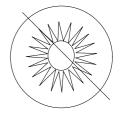
2.

Never place liquids or anything damp upon furniture as it will mark. Ensure a coaster or running is beneath.



3.

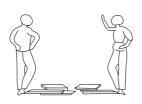
Never use ammonia based cleaning products as it will damage the finish.



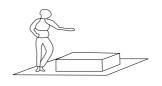
To avoid fading, keep furniture out of direct sunlight.



Use a soft or damp cloth(dry cloth)when wiping or cleaning surfaces.



Two person are required.



Lay a soft matt down to protect the furniture piece before and during assembly. So your relationship is strong. But is it flat-pack furniture strong? Unless you're an aerospace engineer, assembling furniture can be slightly stressful. We recommend meditating quietly, pouring yourself a herbal tea(or slightly less herbal wine) and tackling things one step at a time. If you feel a passive aggressive remark coming on, try a compliment instead. E.g. "You're so good looking"

This 8-step assembly should take around 2.5 hour with an Allen Key - or 1.5 hour with and electric drill. Godspeed.

Designed for everyday

#### Component Hardware

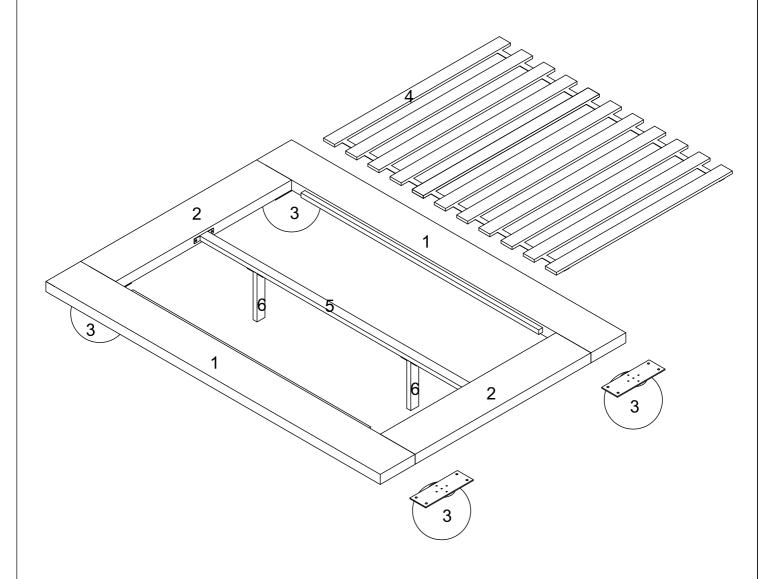
Please check you have all the fittings part or tools are listed in below.

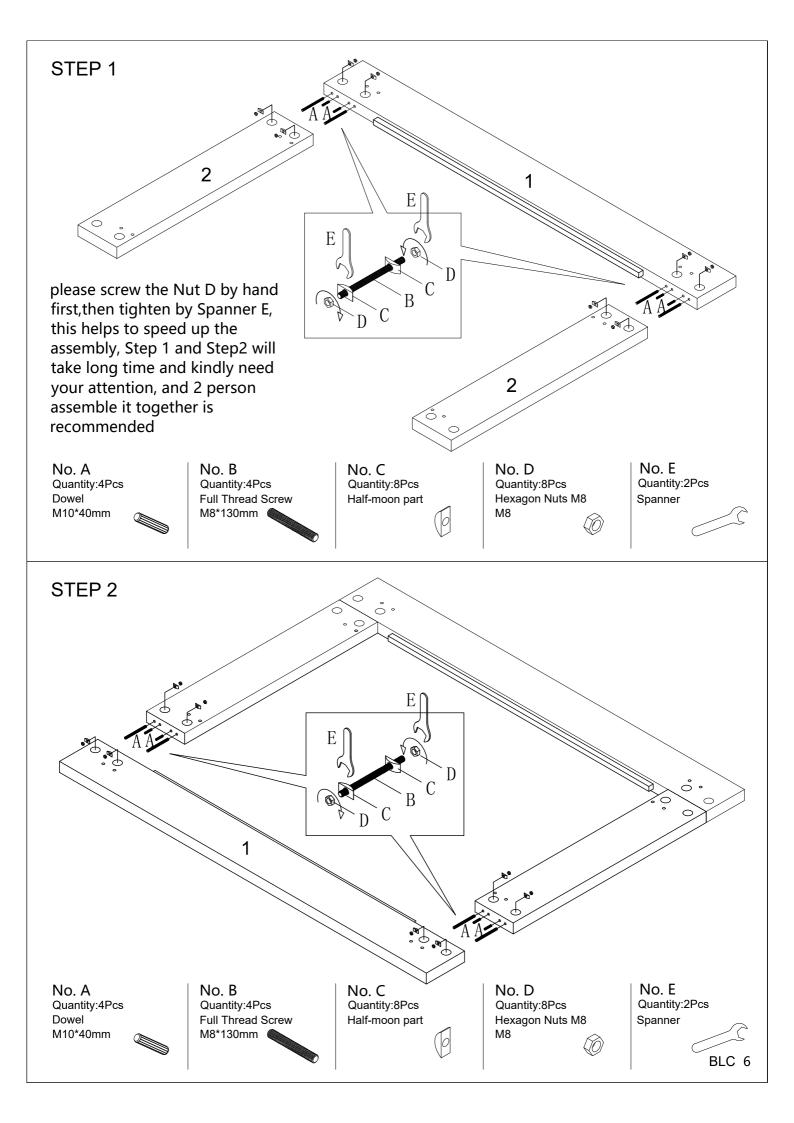
No. E No. A No. B No. C No. D Quantity:4Pcs Quantity:8Pcs Quantity:8Pcs Quantity:16Pcs Quantity:16Pcs Full Thread Screw Dowel Half-moon part Hexagon Nuts M8 Spanner M10\*40mm M8\*130mm No. F No. H No. I No. G No. J Quantity:24 Pcs Quantity:24Pcs Quantity:2 Pcs Quantity:4Pcs Quantity:4 Pcs Screw Screw Allen Key Metal Plate Foot Pad M8\*25mm φ22 5# φ25 No. K No. L No. M Quantity:22Pcs Quantity:20 Pcs Quantity:8Pcs Screw Screw Shim 4\*30mm 4\*25mm φ50

#### Component Panels & part List

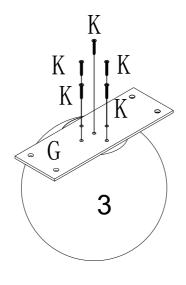
Please check you have all the panels are listed below.

- 1. SIDE RAIL x2 CTN 2/3
- 2. BED END x2 CTN 1/3
- 3. LEG x4 CTN 3/3
- 4. BED SLATS x11 CTN 1/3
- 5. MIDDLE SUPPORT TUBE x1 CTN 2/3
- 6. MIDDLE SUPPORT LEG x2 CTN 1/3





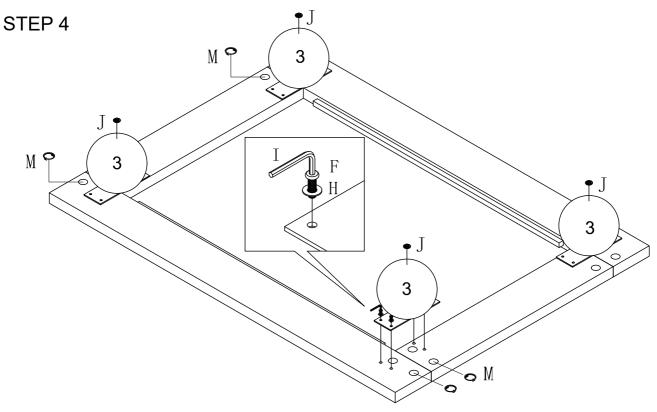
#### STEP 3







No. K Quantity:20 Pcs Screw 4\*25mm



No. F Quantity:16 Pcs Screw M8\*25mm



No. H Quantity:16Pcs Screw φ22



No. I Quantity:1 Pcs Allen Key 5#

No. J Quantity:4 Pcs Foot Pad φ25

No. M Quantity:8Pcs Shim φ50

BLC 7

