Constant Voltage LED Power Supply Phasecut Dimmable

SLD30-12VL-E SLD30-24VL-E

Phasecut Dimmable



⊕ ♥ ♥ ♥ □ SELV (€ ④

Product description:

This type of dimmable power supply is an exclusively designed stabilized power supply for LED lamp. With constant voltage (CV) technology, it is suitable for constant voltage lamps(12//24Vdc) connected in parallel. The output current of the converter could be dimmed between 5%-100% by trailing or leading edge dimmers.

The built-in protection circuit will shut down the power supply in case of such faults as: open circuit, short circuit, over load or over temperature. The power supply will restart automatically after fault correction.

Standards:

EN61347-1

EN61347-2-13

EN61547

EN55015

EN61000-3-2

EN61000-3-3

EN62384

EN62493

Characteristics:

- Independent power supply for constant voltage LED lamp
- Terminal block for quick connection
- Class II protection against electric shock from direct and indirect contact
- SELV output
- Open circuit, short circuit, over load and over temperature protection
- Auto restart after fault conditions removal
- The output current of the power supply could be dimmed between 5%-100% by trailing edge or leading edge dimmers.
- Efficiency:83% (AC230V, full load)

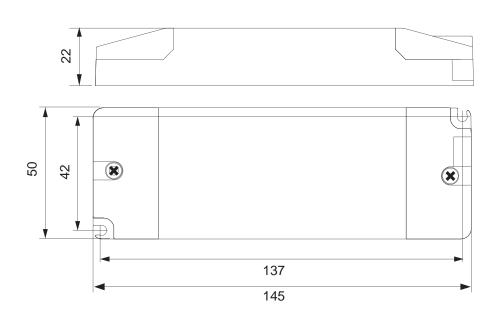


Specifications:

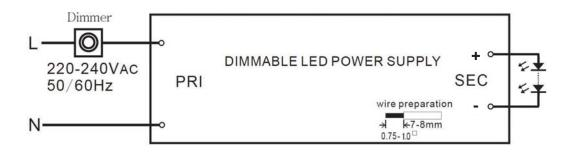
Model		SLD30-12VL-E	SLD30-24∨L-E					
Output	turn on time(S)	≤0.5	≤0.5					
	output power(W)	30	30					
	output votage(V)	12	24					
	output voltage tolerance	±5%	±5%					
	ripple voltage(mV)	300	300					
	working current range(A)	0-2.5	0-1.25					
	dimming interface	trailing or leading edge or Intelligent dimming system						
	dimming range	5%-100%, the minimum dimming proportion will be impacted by the phase angle of the dimmer						
	rated supply voltage(Vac)	220-240	220-240					
_	voltage range(Vac)	198-264	198-264					
	line frequency(Hz)	50/60	50/60					
Input	input current(mA)	180	180					
	efficiency 2	81.0%	83.0%					
	average efficiency 📀	77.0%	79.0%					
_	power factor 🥹	0.95	0.95					
	inrush current(lpk)	20A/200us	20A/200us					
	over voltage protection	YES	YES					
	short circuit protection	YES	YES					
Protection	over temperature protection	YES	YES					
FIDIECIION	automatic restart	YES	YES					
	over load protection	YES	YES					
	surge capacity	L-N: 1000V	L-N: 1000V					
	Та(℃)	-2045	-2045					
	Tc max.(C)	90	85					
	Storage Temperature(C)	-3080						
Ambient	ambient humidity range	5%85%RH, Not condensing						
and Life	nominal life-time(hrs)	30'000@Ta=45 C						
	failure rate	0.1%/1000h						
	weight(g)	195						
	dimensions (L×W×H)(mm)	145×50×22						
Other	casing material	Plastic						
Oner	housing colour	White						
	type of protection	IP20						
	protection class	ClassII						
Note	 Tolerance: includes set up tolerance, line regulation and load regulation. Tested at full load,230Vac. Refer to "Power Factor" and "EFFICIENT"curve graphs. Calculate the model's average efficiency for each test voltage by testing at 100%, 75%, 50%, and 25% of rated current and then computing the simple arithmetic erage of these four values. All parameters NOT specially mentioned are measured at nominal voltage input, rated load and 25 of ambient temperature. The power supply is considered as a component that will be operated in combination with final equipment. Since EMC performance will be affected by the complete installation, the final equipment manufacturers must re-qualify EMC Directive on the complete installation again. 							



Dimensions(mm):



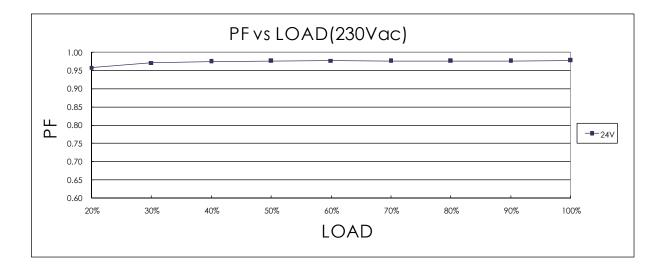
Wiring diagram:

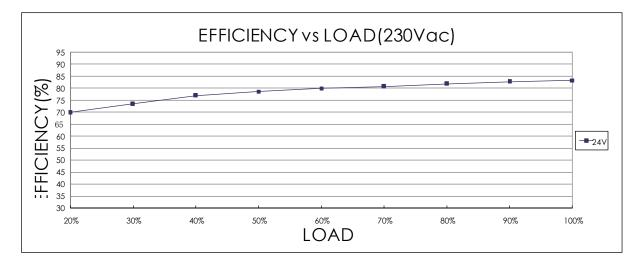




www.self-ecg.com

Electrical curves:





note

For constant current power supply,"LOAD" means the percentage of the maximum rated output voltage. For constant voltage power supply,"LOAD" means the percentage of the maximum rated output current.



MCBS information:

Miniature circuit breaker Model Model	B10	B13	B16	B20	C10	C13	C16	C20
SLD30-12VL-E	23	30	36	46	38	46	62	76
SLD30-24VL-E	23	30	36	46	38	46	62	76

Order information:

Order.No.	Model	Carton quantity(pcs)	Carton dimension(mm)	G.W./CTN(kg)
1001-610161-0131	SLD30-12VL-E	48	330x230x190	10.3
1001-610159-0131	SLD30-24VL-E	48	330x230x190	10.3

Sales & Technical Support:

SELF Electronics Co., Ltd. (Headquarters)

Add: No. 1345 JuXian Road,Ningbo Hi Tech Park, Ningbo,China 315103 Phone: +86-574-2880-5765, +86-574-2880-5658 (for English assistance) +86-574-2880-5678 (for Chinese assistance) Fax: +86-574-28805656

E-mail: sales@self-electronics.com http://www.self-electronics.com

SELF Electronics Germany GmbH

August-Horch-Str. 7,51149 Cologne Phone: +492203-18501-0 Fax: 492203-18501-199 E-mail: saleseu@self-electronics.com

Self Electronics Co., Ltd., Shenzhen Office

Add:Room2007, Xinglang Xuan, Xinghemingju, Fuming Rd., Futian District, Shenzhen Tel:+86-755-8355-8850 Fax:+86-755-8355-8840 E-mail:szsales@self-electronics.com

*Due to continuous improvements and innovations, specifications are subjected to change without notice.

