

80 Series Parts Manual





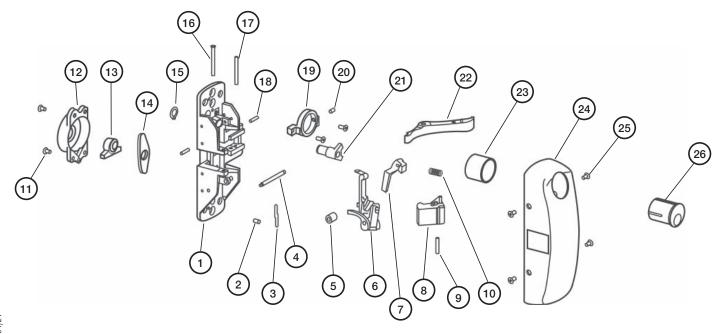
This product can expose you to lead which is known to the state of California to cause cancer and birth defects or other to cause cancer and birth defects or other reproductive harm. For more information go to www.P65warnings.ca.gov.

SARGENT ASSA ABLOY

ltem	Part No.	Description	Qty.	Sellable
1	68-2400	Chassis Assembly (LHRB)	1	No
	68-2401	Chassis Assembly (RHRB)	•	
2	01-0008	Groove Pin	1	No
3	97-0050	Spring Knob Return	1	Yes
4	68-0271	Pivot Pin Knob Lever	1	Yes
5	68-0273	Bushing Knob Lever	1	Yes
	68-4236	Knob Lever Assy (LHRB)	1	Yes
6	68-4235	Knob Lever Assy (RHRB)	1	Yes
7	68-0237	Latchbolt Lever (LHRB) ²	1	Yes
	68-0238	Latchbolt Lever (RHRB) ²	1	Yes
8	98-2034	Latchbolt Assy	1	Yes
9	97-0040	Bushing Latchbolt	1	Yes
10	98-0028	Spring Latchbolt	1	Yes
11	01-3384	Screw 8-32 x 5/16	4	Yes
12	68-0367	Knob Hub Cover	1	Yes
13	97-0042	Knob Hub	1	Yes
14	97-0043	Knob Hub Retainer	1	Yes
15	01-0005	Retaining Ring	1	Yes
16	01-0013			Yes
17	01-4512	Pivot Pin Left Arm	Pin Left Arm 1	

Item	Part No.	Description	Qty.	Sellable	
18	98-0011	Pivot Pin Latchbolt Lever		Yes	
19	98-0020	Inside Cylinder Retainer	1	Yes	
20	01-1095	Set Screw #8-32 x 1/4 Cup Point		Yes	
21	98-0018	Outside Cylinder Hub	1	Yes	
22	68-0241	Lift Arm	1	Yes	
23	98-0021	Blocking Ring ¹	1	Yes	
24	68-0408	Cover (LHRB) ¹	1	\/	
24	68-0409	Cover (RHRB) ¹	'	Yes	
25	68-3908	Cover Screw Pack ¹	1	Yes	
_	68-2143	Screw Pack 1		Yes	
26	_	Cylinder ^{1,3}	1	Yes	
_	649	Strike Pack	1	Yes	

- 1. Specify finish
- 2. Order opposite hand from door
- 3. Specify #44 cylinder by keying requirements

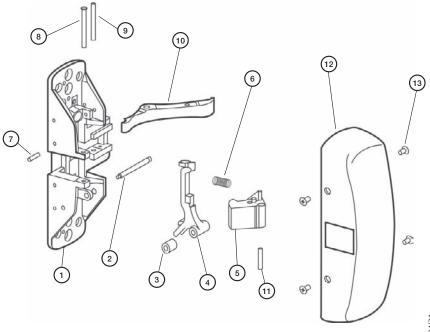




Function	Assembly No.	Description	Sellable
0070	68-2106	LHRB	Vos
8828	68-2107	RHRB	Yes

Item	Assembly No.	Part No.	Description	Qty.	Sellable
1		_	Chassis (LHRB)	1	No
1		_	Chassis (RHRB)	1	No
2		68-0271	Pivot Pin Thumb Lever	1	Yes
3		68-0273	Bushing Thumb Lever	1	Yes
4		68-0260	Thumb Piece Lever (LHRB)	1	Yes
4		68-0261	Thumb Piece Lever (RHRB)	1	Yes
5	See chart above	98-2034	Latchbolt Assy	1	Yes
6		98-0028	Spring Latchbolt	1	Yes
7		01-0008	Groove Pin	1	No
8		01-0013	Screw Latchbolt Pivot	1	Yes
9		01-4512	Pivot Pin Lift Arm	1	Yes
10		68-0241	Lift Arm	1	Yes
11		97-0040	Bushing Latchbolt	1	Yes
12	N/A	68-0406	Cover ¹	1	Yes
13		68-3908	Cover Screw Pack ¹	1	Yes
Not		68-2143	Screw Pack	1	Yes
Shown		649	Strike Pack	1	Yes

1. Specify finish



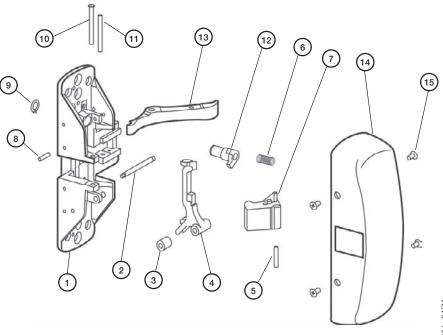
A8231:L 04/21



Function	Assembly No.	Description	Sellable
8863	68-2109	LHRB	Yes
8863	68-2110	RHRB	Yes

ltem	Assembly No.	Part No.	Description	Qty.	Sellable
1		_	Chassis Assembly (LHRB)	1	No
'		_	Chassis Assembly (RHRB)	1	No
2		68-0271	Pivot Pin Thumb Lever	1	Yes
3		68-0273	Bushing Thumb Lever	1	Yes
4		68-0260	Thumb Piece Lever LHRB	1	Yes
4		68-0261	Thumb Piece Lever RHRB	1	No
5		97-0040	Bushing Latchbolt	1	Yes
6	See chart above	98-0028	Spring Latchbolt	1	Yes
7		98-2034	Latchbolt Assy	1	Yes
8		01-0008	Groove Pin	1	No
9		01-0005	Retaining Ring	1	Yes
10		01-0013	Screw Latchbolt Pivot	1	Yes
11		01-4512	Pivot Pin Lift Arm	1	Yes
12		98-0018	Outside Cylinder Hub	1	Yes
13		68-0241	Lift Arm	1	Yes
14		68-0406	Cover ¹	1	No
15	N/A	68-3908	Cover Screw Pack ¹	1	Yes
Not		68-2143	Screw Pack	1	Yes
Shown		649	Strike Pack	1	Yes

1. Specify finish



The warranty on SARGENT® products becomes void if the product is modified in any way, regardless of whether the modification causes or contributes to any alleged defect. If a SARGENT product is modified it may no longer meet industry certification and quality control standards applicable to the original product and is no longer a genuine SARGENT product.

SARGENT ASSA ABLOY

Item	Part No.	Description	Qty.	Sellable
1	-	Chassis Assembly	1	No
_	68-0260	Thumb Piece Lever LHRB	1	Yes
2	68-0261	Thumb Piece Lever RHRB	1	Yes
3	68-0271	Pivot Pin	1	Yes
4	68-0273	Bushing	1	Yes
5	98-0018	Outside Cylinder Hub	1	Yes
6	98-2034	Latchbolt	1	Yes
7	97-0040	Bushing, Latchbolt 1		Yes
8	97-0028	Spring, Latchbolt	1	Yes
9	01-3384	Screw #8-32 x 5/16	2	Yes
10	01-1095	Set Screw	1	Yes
11	98-0020	Inside Cylinder Retainer	1	Yes
12	68-0241	Lift Arm	1	Yes
13	98-0011	Pivot Pin (Lift Lever)	1	Yes
14	01-4512	Pivot Pin (Lift Arm)	1	Yes
15	01-0013	Latchbolt Screw	1	Yes

ltem	Part No.	Description	Qty.	Sellable
16	01-0005	Retaining Ring	1	Yes
17	01-0008	Groove Pin	1	No
18	98-0021	Blocking Ring ¹	1	Yes
19	68-0237	Lift Lever LHRB	1	Yes
	68-0238	Lift Lever RHRB	1	Yes
20	68-0408	Cover ¹	1	Yes
	68-0409	Cover ¹	1	Yes
21	-	Inside Cylinder ^{1,2}	1	Yes
22	68-3908	Cover Screw Pack ¹	1	Yes
Not Shown	68-2143	Screw Pack	1	Yes
	649	Strike Pack ¹	1	Yes

- 1. Specify finish
- 2. Specify #44 cylinder by keying requirements

