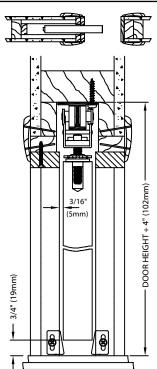




ORDERING DATA



Item No.	Max Door Size	Lbs./Case
200481DR	One 2'0" Door	Bulk Only/
200601DR	One 2'6" Door	5/Carton
200721DR	One 3'0" Door	7/1
200961DR	One 4'0" Door	9/1

200PD Components

Qty	Part #	
1	200 Track	
2	2020 Hangers	
1	1550 Guides	
1	1513 Bumper	

200PD Hardware Set

A deluxe commercial grade hardware set. Can be used for pocket doors or in combination with itself to make special installations of sliding doors. Heavy duty I-beam aluminum track. Four wheel (1" dia.) ball bearing hangers. Plated steel parts. Tracks can be cut down for smaller applications.



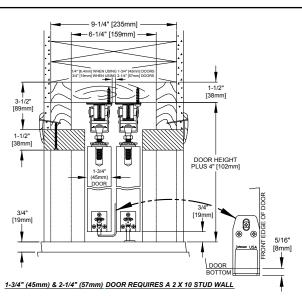


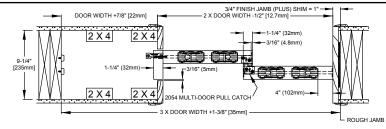


200BP Commercial Grade Bypass Pocket Door Hardware for 134" or 214" Doors to 400 lbs./each



ORDERING DATA





Item No.	Max Door Size	Lbs./Case
20BP0722	Two 2'0" Doors 1¾" Thick	Bulk Only
20BP0723	Two 2'0" Doors 21/4" Thick	5/Carton
20BP0962	Two 2'8" Doors 1¾" Thick	Bulk Only
20BP0963	Two 2'8" Doors 21/4" Thick	5/Carton
20BP1062	Two 3'0" Doors 1¾" Thick	Bulk Only
20BP1063	Two 3'0" Doors 21/4" Thick	5/Carton
20BP1442	Two 4'0" Doors 1¾" Thick	Bulk Only
20BP1443	Two 4'0" Doors 21/4" Thick	5/Carton

An extra heavy duty bypass commercial pocket door hardware set. This set can carry heavy duty solid core doors up to 400 lbs each. No bottom track required. It utilizes trackless guide posts that allow the doors to guide each other. The tracks are precision extruded heavy gauge aluminum I-beam track that will not allow the wheels to "jump" the track. It utilizes fully adjustable/removable door hangers for precision fit and finish. The wheels themselves have smooth rolling nylon exteriors with individually caged ball-bearings around the axle. This is quite simply our best line of hardware that we make.

For converging doors, 2 doors going right and 2 doors going left, meeting in the middle, just order two hardware sets. One for each side.

