Conventional Key Systems

Mortise Cylinders

For use with all mortise locks and DL3000 Deadlocks. IC: page 15. Security: page 17. Master Ring: page 20. Pyramid: page 24.



Туре Length Cam Pins Keyway Finish CR1000 100 1" 605 (see pages (see page 40) 5 (1" length only) (5 pin only) 31-39) 118 1-1/8" A01 Cloverleaf 6 (standard) 606 (standard) (available for 7 114 1-1/4" A02 Straight 611 1-1/4"-3") 138 1-3/8" A03 Adams Rite® MS and 612 112 1-1/2" DL3000 Deadlock 613 134 1-3/4" A04 DL4000 Deadlock 622 200 2" A05 Adams Rite 4070 625 214 2-1/4" A06 Schlage[®] Cloverleaf 626 A07 DL4100 212 1-1/2" 629 A62 MR Straight / CR900 630 234 2-3/4" Series Mullion A92 Exit Grip Trim 01 & 300 3" 722 02 A93 Obsolete deadlocks: 314 3-1/4" Corbin[®] 610 Series and BSP Russwin® 1403 Series 312 3-1/2" WSP 334 3-3/4"

Flexible Head Mortise Cylinders

Use Flexible Head mortise cylinders only with sectional trim mortise locks. The head is spring-loaded to adjust for minor variations in door thickness. See page 20 for Master Ring



Concealed Shell Mortise Cylinders

Concealed shell cylinders are for mortise locks using "Plug Only to Show" escutcheon trim.

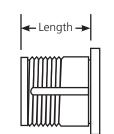
Туре	Length	Cam	Pins	Keyway	Finish
CR1100	100 1" (6-pin std.)	(see page 40)	6 (standard)	(see pages 31-39)	605
	118 1-1/8"	A01 Cloverleaf	7 (available for 1-1/4"- 1-1/2")		606
	114 1-1/4"	A02 Straight			611
					612
					613
					618
					619
					625
					626
					722
					BSP
					WSP
Turne	Lonoth	Cam	Pins	Kerner	Finish
Type CR1200	Length 1001" (6-pin std.)	(see page 40)	5 (1" length only)	Keyway (see pages 31-39)	Finish 606
CIVIZOO	1001 (0-pin stu.)	(see page 40)	5 (Triengthoniy)	(see payes 31-39)	000

A01 Cloverleaf

A02 Straight

0	
114	
	il t





1181-1/8"

1141-1/4"

138 1-3/8" 112 1-1/2"

Length is measured from behind the cylinder head to the end of the cam.

For cam illustrations and applications, see page 40.

Experience a safer and more open world Key Systems.8 Copyright © 2001-2020, ASSA ABLOY Access and Egress Hardware Group, Inc. All rights reserved. Reproduction in whole or in part without the express written permission of ASSA ABLOY Access and Egress Hardware Group, Inc. is prohibited. Patent pending and/or patent www.assaabloydss.com/patents.

6 (standard)

7 (available only for

1-1/4" - 1-1/2")

626

Mortise

Keyway Types

Keyways Key Systems

Multiplex/Simplex Keyways

Multiplex keyways can be used together to expand a keying system. A simplex keyway is independent, stands alone and cannot be tied into any other keyway to expand a keying system.

All/Multi-Section/Single Section Keys

All/Multi-section keys can be used on more than one cylinder with different sections. For example: a key cut on the L41 multisection keyblank will pass cylinder in the L1, L2, L3 and L4 keyways. Single section keys can be used with cylinders of the same section. For example: a key cut on the L4 single section keyblank will only pass a cylinder in the L4 keyway.

Active Keyways

Keyways which are available for new Corbin Russwin keying systems are considered active. In the case of new master key systems, the factory reserves the right to select the keyway from a range of standard keyways, based on usage in a particular geographical area.

Inactive Keyways

Many older Corbin Russwin keyways are designated inactive. **No new systems** shall be established on these keyways. However, they continue to be available to support existing keying systems.

Restricted Keyways

For security reasons, these keyway profiles are not shown.

Protected Keyways

Key Systems Administration reserves the final decision as to which protected keyway family will be selected. A notice of acceptance showing the facilities name, address and contact information is required before orders can be processed For security reasons, these keyway profiles are not shown.

Pyramid Keyways

Pyramid keyways are only available for Pyramid cylinders and separate specifications are used from conventional Corbin Russwin keying systems. For security reasons, these keyway profiles are not shown. All new Pyramid systems will require a completed System Information Document (orders cannot be entered without this document). The fully executed original document will be kept on file at Corbin Russwin Key System Administration. For all subsequent orders a letter of authorization will be required if the product is shipped to an address other than what is recorded on the System Information Document and/ or if the address on the purchase order is different than what is listed on the System Information Document. Note that Key System Administration will not keep blanket letters of authorization on file.

Bitting Classes

Corbin Russwin has several sets of dimensional standards for bitting (cutting) keys. If the wrong specifications are used when making keys on code machines in the field, they will not operate in conjunction with factory supplied cylinders and keys. The bitting class is given for each group of keyways. All bitting specs are available in the Corbin Russwin cylinder manual.

L Series (Corbin Russwin)

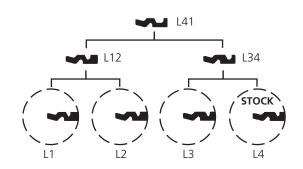
4 keyway multiplex system. Available 5-, 6- and 7-pin. Z Class bitting. Reverse of D Series.



All-Section Key

Multi-Section Key

Cylinder Keyway and Single Section Key



Keyways Key Systems

Z and DH Class Keyways

D Series (Russwin[®])

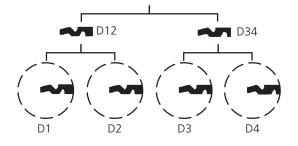
4 keyway multiplex system. Available 5-, 6- and 7-pin. DH Class bitting. Reverse of L Series.

Multi-Section Key

All-Section Key

Section Key

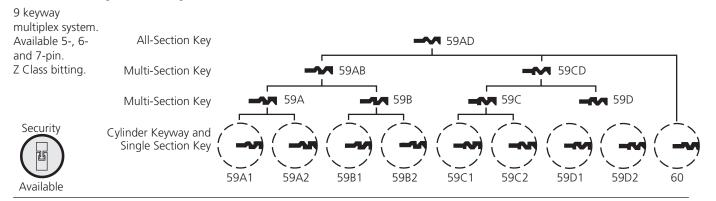
Cylinder Keyway and Single



D41

Available 59 Series (Corbin®)

Security



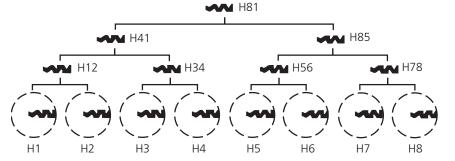
H Series (Russwin)

8 keyway multiplex system. Available 5-, 6and 7-pin. DH Class bitting.

All-Section Key Multi-Section Key Multi-Section Key



Cylinder Keyway and Single Section Key



70 Series (Corbin)

Simplex Keyway. Z Class bitting. Reverse of 60.



Experience a safer and more open world Key Systems.32

Copyright © 2001-2020, ASSA ABLOY Access and Egress Hardware Group, Inc. All rights reserved. Reproduction in whole or in part without the express written permission of ASSA ABLOY Access and Egress Hardware Group, Inc. is prohibited. Patent pending and/or patent www.assaabloydss.com/patents.

ASSA ABLOY

Restricted

Keyways Key Systems

62 Series (Restricted)

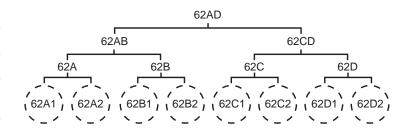
Keyway profiles not shown for security reasons. 8 keyway multiplex system. Available 5-, 6- and 7-pin. Z Class bitting.



All-Section Key

- Multi-Section Key
- Multi-Section Key

Cylinder Keyway and Single Section Key

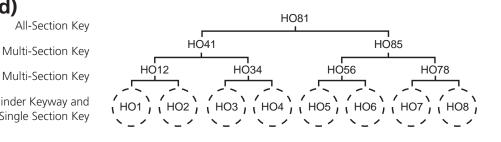


HO Series (Restricted)

Keyway profiles not shown for security reasons. 8 keyway multiplex system. Available 5-, 6- and 7-pin. DH Class bitting.



Cylinder Keyway and Single Section Key



Keyways **Key Systems**

93 Series (Protected)

Keyway profiles not shown for security reasons. 8 keyway multiplex system. Available 5-, 6- and 7-pin. Z Class bitting.

Multi-Section Key

Multi-Section Key Cylinder Keyway and

Single Section Key

All-Section Key



39 Series (Protected)

Keyway profiles not shown for security reasons. 8 keyway multiplex system. Available 5-, 6- and 7-pin. Z Class bitting.

Multi-Section Key Multi-Section Key

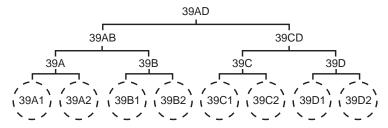
Cylinder Keyway and Single Section Key

All-Section Key

Multi-Section Key

Single Section Key

Cylinder Keyway and





F Series (Protected)

Keyway profiles not shown for security reasons. 4 keyway multiplex system. Available 5-, 6- and 7-pin. Z Class bitting



J Series (Protected)

Keyway profiles not shown for security reasons. 4 keyway multiplex system. Available 5-, 6- and 7-pin. Z Class bitting.



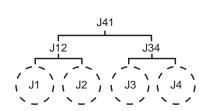
Experience a safer and more open world

Key Systems.34

All-Section Key

Multi-Section Key

Cylinder Keyway and Single Section Key



All-Section Key

93AD

93CD

>

93D

93C

(93B1), 93B2, 93C1, 93C2, 93D1, 93D2)

N_ /

×_ /

93AB

93A

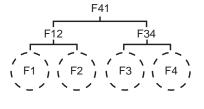
93A1, 93A2,

93B

 \mathbf{x}

_ /

>



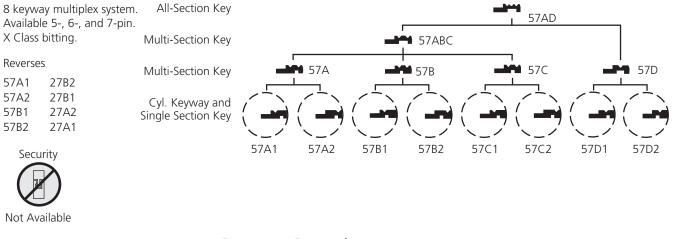
Copyright © 2001-2020, ASSA ABLOY Access and Egress Hardware Group, Inc. All rights reserved. Reproduction in whole or in part without the express written permission of ASSA ABLOY Access and Egress Hardware Group, Inc. is prohibited. Patent pending and/or patent www.assaabloydss.com/patents.

Corbin[®] X Class

Russwin Z

Keyways Key Systems

57 Series

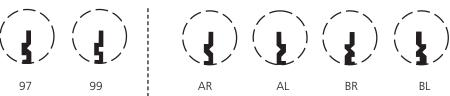


Simplex Keyways 6 independent keyways.

6 independent keyways. Available 5-, 6- and 7-pin. X Class bitting.



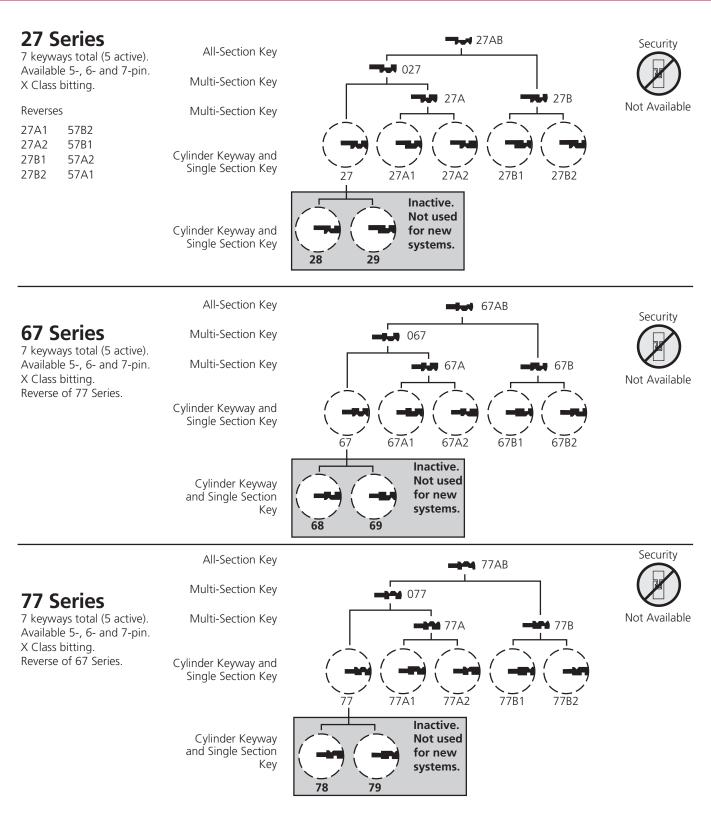
Not Available



Corbin 7

Keyways Key Systems

Corbin[®] X Class

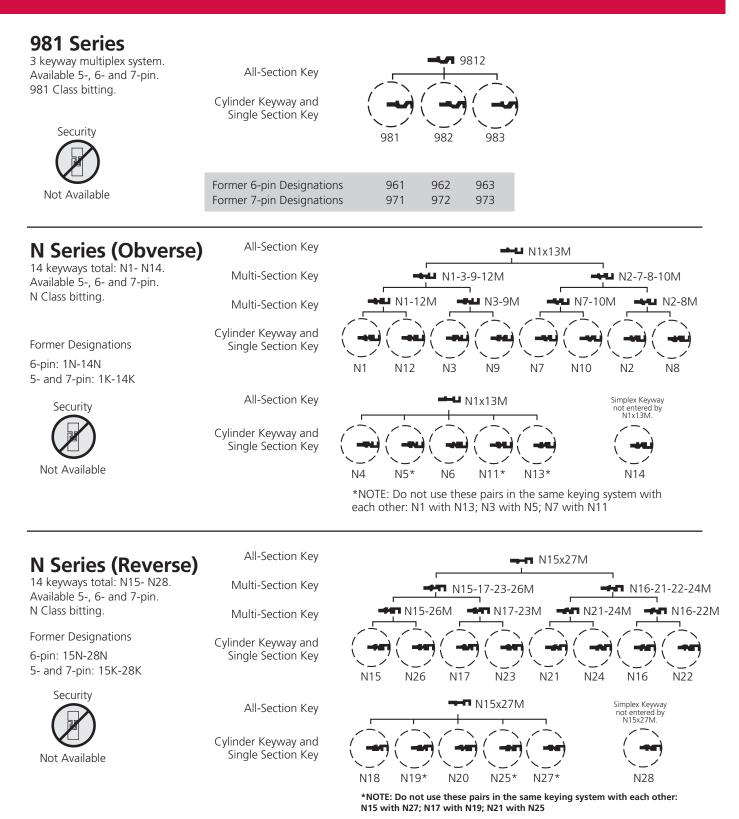


Copyright © 2001-2020, ASSA ABLOY Access and Egress Hardware Group, Inc. All rights reserved. Reproduction in whole or in part without the express written permission of ASSA ABLOY Access and Egress Hardware Group, Inc. is prohibited. Patent pending and/or patent www.assaabloydss.com/patents.

Corbin Russwin

Russwin[®] Inactive

Keyways Key Systems



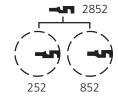
Copyright @ 2001-2020, ASSA ABLOY Access and Egress Hardware Group, Inc. All rights reserved. Reproduction in whole or in part without the express written permission of ASSA ABLOY Access and Egress Hardware Group, Inc. is prohibited. Patent pending and/or patent www.assaabloydss.com/patents. Experience a safer and more open world Key Systems.37

Keyways Key Systems

Russwin[®] Inactive

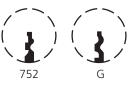
852 Series

2 keyway multiplex system. 5-pin standard, 6-pin special. Available with 10 Series bows only. No hotel function cylinders.



Simplex Keyways 5-pin only

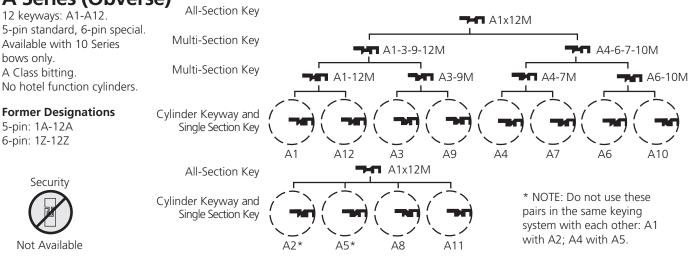
752 uses 752 Class bitting G uses 852 Class bitting Available with 10 Series bows only. No hotel function cylinders.





Not Available

A Series (Obverse)



A Series (Reverse)

12 keyways: A13-A24. 5-pin standard, 6-pin special. Available with 10 Series bows only. A Class bitting. No hotel function cylinders.

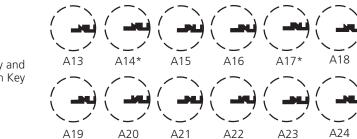
Cylinder Keyway and Single Section Key

Former Designations

5-pin: 13A-24A 6-pin: 13Z-24Z



Experience a safer and more open world



* NOTE: Do not use these pairs in the same keying system with each other: A13 with A14; A16 with A17.

Corbin 7 ASSA ABLOY

Pyramid

Keyways Key Systems

Pyramid (Protected)

P3C Series

Keyway profiles not shown for security reasons. 4 keyway multiplex

Multi-Section Key Cylinder Keyway and Single Section Key

All-Section Key

Multi-Section Key

Single Section Key

All-Section Key

Multi-Section Key

Single Section Key

Cylinder Keyway and

Cylinder Keyway and

P3AB Series

Keyway profiles not shown for security reasons. 4 keyway multiplex

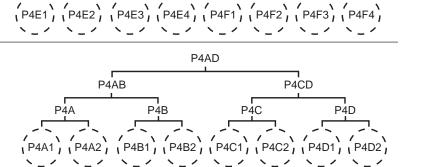
P4EF Series

Keyway profiles not shown for security reasons. 8 keyway multiplex

P4AD Series

Keyway profiles not shown for security reasons. 8 keyway multiplex

All-Section Key Multi-Section Key Multi-Section Key Cylinder Keyway and Single Section Key



P3C

P3C1, P3C2, P3C3, P3C4,

P3AB

~ 1

_

P4EF

P3A1, P3A2, P3B1,

1

N_/

P3B

P3B2

P4F

ヽ_/

P3A

P4E

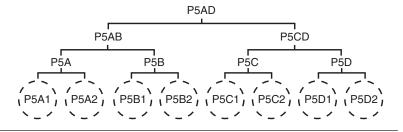
1

ヽ_ ノ

P5AD Series

Keyway profiles not shown for security reasons. 8 keyway multiplex

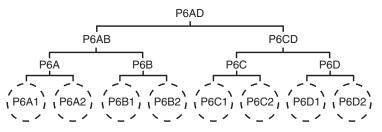
All-Section Key Multi-Section Key Multi-Section Key Cylinder Keyway and Single Section Key



P6AD Series

Keyway profiles not shown for security reasons. 8 keyway multiplex

All-Section Key Multi-Section Key Multi-Section Key Cylinder Keyway and Single Section Key



*Note: Each P6 keyway will have its own unique side pin code locations to be assigned by Key Systems Administration. The side pin code is not available with the other Pyramid keyway families.

Copyright @ 2001-2020, ASSA ABLOY Access and Egress Hardware Group, Inc. All rights reserved. Reproduction in whole or in part without the express written permission of ASSA ABLOY Access and Egress Hardware Group, Inc. is prohibited. Patent pending and/or patent www.assaabloydss.com/patents.

Experience a safer and more open world Key Systems.39