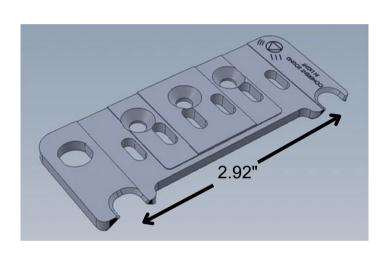


1. CHOOSING A TREMOLO BASEPLATE

The 2:92:

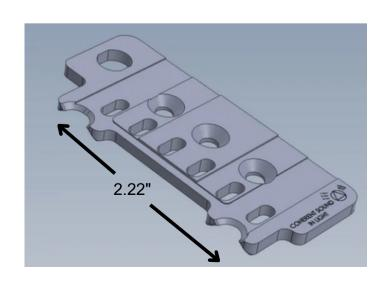
Features the same 2.92" tremolo post spacing as Floyd Rose





The 2:22:

Features the same 2.22" tremolo post spacing as Fender tremolo specs



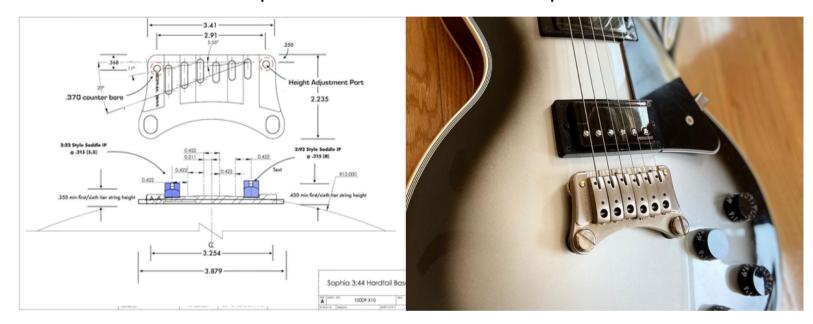




2. CHOOSING A HARDTAIL BASEPLATE

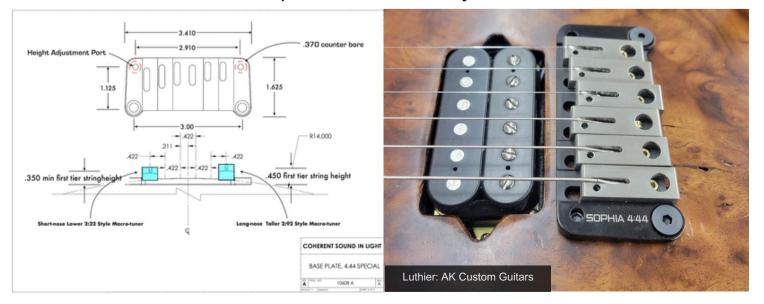
The 3:44:

Drop-in fit for Tune-O-Matic setups



The 4:44:

Lower profile design for Fender-type construction where strings run parallel to the body





3. CHOOSING THE SADDLES

Standard

ard Deluxe

Can be top-loaded or strung through Can be top-loaded or strung through the tremolo block the tremolo block





2:92 Macro-Tuners

2:22 Macro-Tuners

Longer length, higher intonation point Shorter length, lower saddle height



Recommended for the 3:44 baseplate TOM setup due to higher intonation point





4. CHOOSING YOUR TREMOLO BLOCK

The Sophia StopBlock

-CNC bell brass mid-sized tremolo block

-Choose from standard Tremstop (adjustable hard stop, not spring loaded) or the Sophia UNO springloaded, adjustable stabilizer

-Comes in 42, 37, 34 and 32mm heights









Standard Tremstop

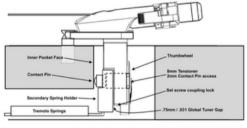
The Sophia Global Tuner Pro

-Global tuning wheel allows for spring adjustment on the fly without needed to adjust tremolo claw screws
-Dual spring-loaded stabilizers

-Comes in 42, 37, 34 and 32mm heights







Profile setup: base plate is 90° to Riser Posts and Contact Pins just touching Inner Pocket Face

