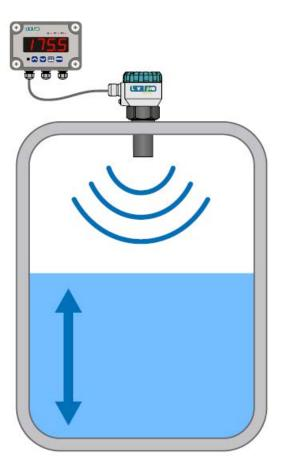


- Reliable
- Non-Contact

Narrow Beam Technology





FEATURES

- Accurate Non-Contact Continuous Level Measurement of liquids | Tanks | Sumps | Ranges up to 65 Feet
- Quick View Display
- Simple to Program | Easy Adjustment
- False Echoes Elimination | (Self Teaching)
- Automatic Temperature Compensation
- Explosion Proof | Option Available
- Analog Current output (4-20mA) with HART[®] protocol or output RS-485 Modbus
- Bright Yellow LED Display
- Lock-Out Feature

The UltraPro Ultrasonic level Sensors are 2-Wire loop powered sensors designed provide reliable accurate level measurement, flow monitoring, and volume of liquids in tanks, pits, sumps and open channels. The UltraPro series are very reliable and offer both 4-20mA analog output with HART[®] protocol or output RS-485 Modbus.

Key Applications : Chemical Storage Tanks | Waste Sumps | Bulk Storage | Tanker Truck | Day Tank | Process Tank | Neutralization Tank | Open Channel | Chemical Feed and Clarifier Applications. The UltraPro Series are designed to work with most types of remote instrumentation and provide enhanced functionality such as remote displays and remote monitoring solutions.

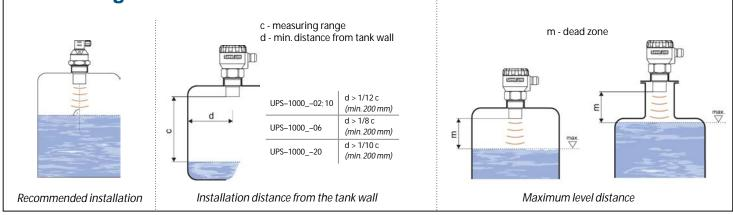


TECHNICAL SPECIFICATIONS

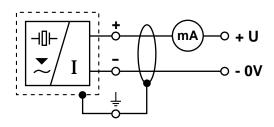
Display type		LED
Resolution		128 x 64 pixel
Character height Number of digits - measured value		9 mm 5 Digits
Display color		Yellow
Buttons		Membrane Type
Ambient temperature range		-40 +70 °C
Weight		46 g
Measuring range 1)	UPS-100001 UPS-100002 UPS-100006 UPS-100010 UPS-100020	0.1 1 m 0.2 2 m 0.2 6 m 0.4 10 m 0.5 20 m
Supply voltage	UPS-1000N UPS-1000Xi	18 36VDC 18 30VDC
Current supply	UPS-1000N(Xi)	4 20mA max. 22mA
Output	UPS-1000I UPS-1000M	4 20mA (Limit values 3.9 20.5mA), HART® RS-485 with protocol Modbus RTU
Current output UPS-500I Voltage output UPS-500NU Modbus output UPS-500NM		4 20mA (limit values 3.9 20.5mA) 0 10V (limit values 0 10.2V) Modbus RTU protocol
Resolution		< 1 mm
Accuracy (within the total range)	UPS-100001 in area 0,1-0,2 m 0,2-1,0 m UPS-100002;-06 UPS-100010;-20	0.3 % 0.2 % 0.15 % 0.2 %
Temperature error		Max. 0,04% K
Beamwidth (-3 dB)	UPS-100001;02;10 UPS-100006 UPS-100020	10° 14° 12°
Ambient temperature range	UPS-100001;02;06 UPS-100010;20	-30 +70° C -30 +60° C
Measuring period	UPS-100001:02 UPS-100006:10 UPS-100020 UPS-10002M	0,5 s 1,2 s 5,0 s adjustable via Modbus RTU
Averaging (can be modified according to agreement)	ULM-1000 ULM-1000M	4 measurement adjustable via Modbus RTU
Short time temperature stress resistance		+90°C 1 hod.
Max. operation overpressure (on transmission surface)		0,1 MPa
Max. internal values ²) (for the Xi version only)		Ui=30 V DC; li=132 mA; Pi=0,99 W; Ci=370 nF; Li=0,9 mH
Failure indication	echo failure – basic mode echo failure – inverse mode level in dead zone – basic mode level in dead zone – inverse mode	3,75 mA (0V) 22 mA (10,5V) 22 mA (10,5V) 3,75 mA (0V)
Protection class		IP67
Recommended cable		PVC 2 x 0,75 mm ² (3 x 0,5 mm ²)
Maximal current output load resistance	at U = 24VDC at U = 22VDC at U = 20VDC	R _{max} = 270 Ω R _{max} =180 Ω R _{max} = 90 Ω
Minimal voltage output load resistance		Rmin > 1 k Ω
Delay between supply power rise time and first measurement	UPS-100001;02;06 UPS-100010;20	5 s 9 s
Process connection	UPS-100001 UPS-100002 UPS-100006 UPS-100010 UPS-100020	thread ¾" thread 1" thread 1½" thread 2¼" aluminium alloy flange
Weight	UPS-100001 UPS-100002 UPS-100006 UPS-100010 UPS-100020	0,20 kg 0,20 kg 0,25 kg 0,65 kg 2,80 kg



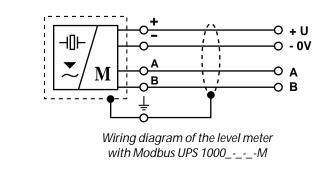
Mounting Recommendation



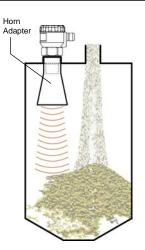
Electrical Connection



Wiring diagram of the level meter with current output UPS-1000_-_- I

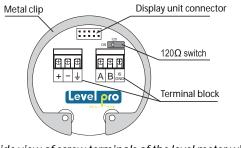


When measuring bulk solids or applications where foam may be present, the measurement range is reduced due to absorption of acoustic waves shortening of the measuring range occurs by up to 50%. We therefore recommend selecting a level meter with a greater range than the maximum range to measure the medium. It is also recommended to use the directional horn (option) which better concentrates the acoustic energy while preserving the same beam angle, and improves the sensitivity when receiving the reflected echo.

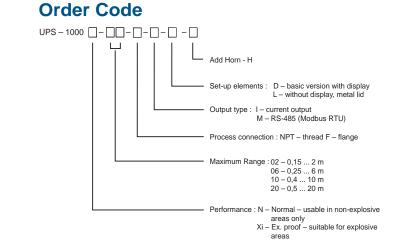


Metal clip Display unit connector

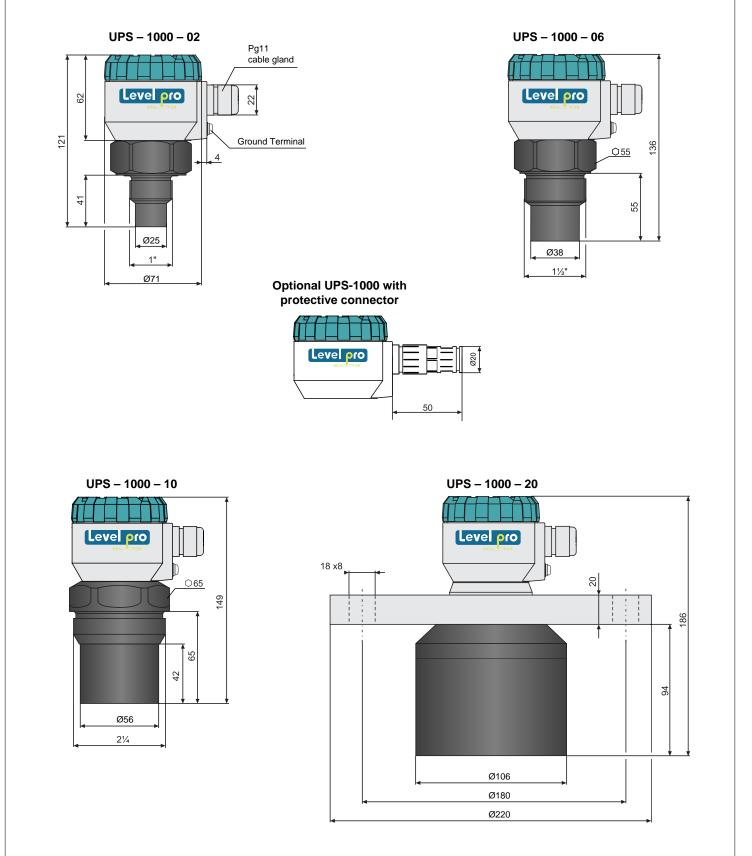
Inside view of screw terminals of the level meter with current output UPS-1000_-_-I



Inside view of screw terminals of the level meter with Modbus UPS-1000_-_-M



DIMENSIONS DRAWINGS



Level pro