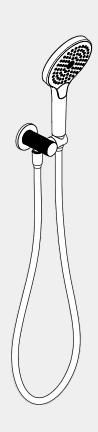
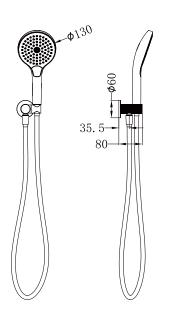
## Opal Shower On Bracket With Air Shower II





Versions:202401

#### Drawing



#### Specifications

Watermark License

WM-060093

**Temperature Rating** Min 1°C-Max 75°C

Pressure Rating Min 150kpa - Max 500kpa

#### Packaging Includes

1x Hand Shower (Built-In Check Valve) 1x Shower Bracket 1x 1.5m PVC Hose

#### Finish & SKU

Brushed Bronze NR251905fBZ **Brushed Nickel** NR251905fBN

NR251905fGR



**Brushed Gold** NR251905fBG

<sup>\*</sup>Dimensions are nominal measurements only.

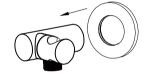
### **Important**

All products must be installed by licensed plumbers.

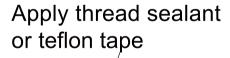
All pipework must be thoroughly flushed prior to installation, as foreign materials may block the flow regulating device and reduce the flow of water.

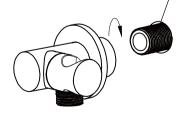


1.Apply thread sealant or teflon tape on outlet thread.

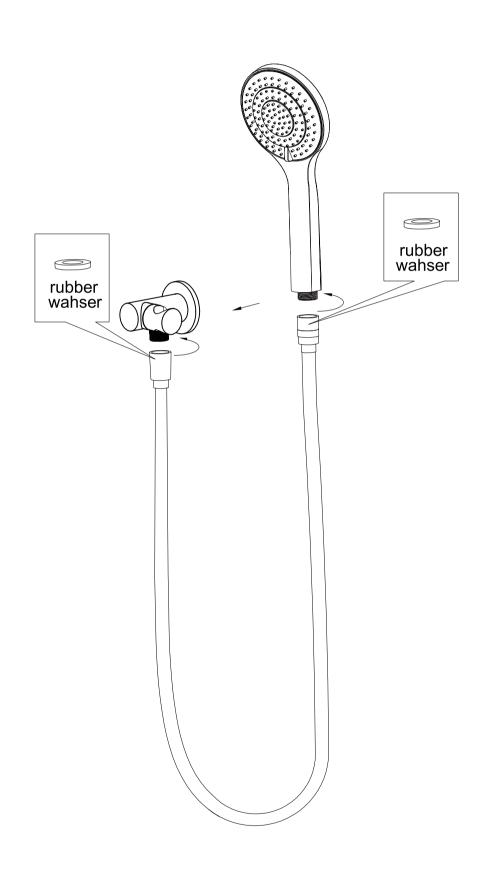


2.Pull back plate on together with bracket body.





3. Screw shower bracket body on to outlet. DO NOT OVERTIGHTEN. Slide the back plate against the wall/tile face properly.



4. Connect bracket and hand shower with hose. TEST & CHECK FOR LEAKS.

# Nero



