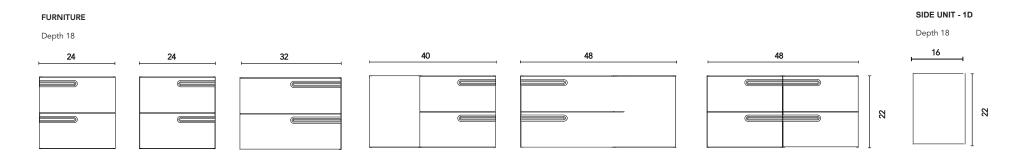
## ECONIC - TECHNICAL FEATURES

## FURNITURE AND AUXILIARIES



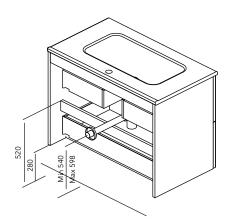


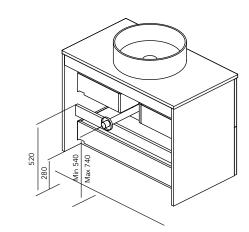
FOREST GREEN

Royo°

## Tube depth 2.75 in.

2 Drawers





| SIDE PANELS                  | FRONTS               | D R A W E R S              |                              |                               |               | HANDLE               | FINISHES                        | R A N G E |           |
|------------------------------|----------------------|----------------------------|------------------------------|-------------------------------|---------------|----------------------|---------------------------------|-----------|-----------|
| Agglomerate<br>TSCA<br>16 mm | DMC<br>TSCA<br>18 mm | Full extraction<br>Hettich | Smoky<br>leather<br>interior | Drawer.<br>organis <b>e</b> r | Soft<br>close | Integrated<br>handle | Lacquered / Water-based lacquer | D-18      | Suspended |

\* Dimensions indicated in the drawing are based on the level of the whole leg, in case of wall hanging the furniture dimensions. The measures of these schemes are represented in mm.