BAND

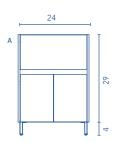
SETS & COMBINATIONS

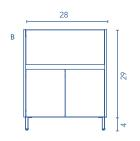
24 in · 1 Drawer 2 Doors

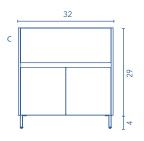
28 in · 1 Drawer 2 Doors

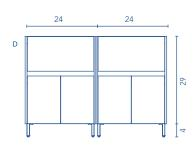
32 in · 1 Drawer 2 Doors

48 in · 2 Drawers 2 Doors

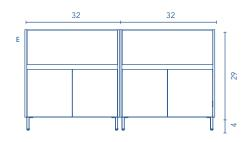








64 in · 2 Drawers 2 Doors



TECHNICAL INFORMATION

STRUCTURE: High gloss lacquered 5/8 in. board and melamine 5/8 in. board.

FRONT: High gloss lacquered 5/8 in. board and melamine 5/8 in. board.

HANDLE: Integrated in the front of the furniture.

HINGE: 105° opening, Ø 1 in. cap, easy assembly and soft closing system.

DRAWER: Drawers made in coconut textile interior coated board with high quality hidden parcial extraction runners with soft close system.

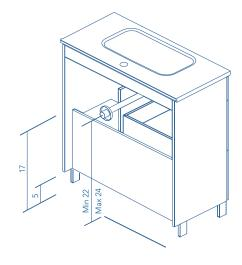
Drawer useful space (widexheightxdepth): 20x4x13 in. (unit 24 in.), 24x4x13 in. (unit 28 in.), 28x4x13 in. (unit 32 in.).

LEGS: ABS, metallic in the finish.

PIPE DEPTH: Space behind drawer is 3 inches.

SIPHON PLACEMENT

1 Drawer 2 Doors



FINISHES





