LMF320-23Bxx, LMF320-23Bxx-C, LMF320-23Bxx-Q, LMF320-23Bxx-CQ, LMF320-23Bxx-QQX Series











IEC60950-1











FEATURES

- Universal 85 305VAC or 120 430VDC Input voltage
- Accepts AC or DC input (dual-use of same terminal)
- ullet Operating temperature range: -30 $^\circ{\!}{}^\circ{}$ to +70 $^\circ{}^\circ{}$
- Built-in active PFC function
- High I/O isolation test voltage up to 4000VAC
- Output short circuit, over-current, over-voltage, over-temperature protection
- LED indicator for power on
- Built-in DC fan
- Emissions meets CISPR32/EN55032 CLASS B

LMF320-23Bxx series are one of Mornsun's enclosed AC-DC switching power supply. It features universal AC input and at the same time accepts DC input voltage, cost-effective, built-in active PFC function, high efficiency and high reliability. These converters offer excellent EMC performance and meet IEC/EN61000-4, CISPR32/EN55032, IEC62368, UL62368, EN62368, GB4943, IEC60950, EN60335 standards and they are widely used in areas of industrial, LED, street light control, electricity, security, telecommunications, smart home etc.

Certification	Part No.*	Output	Nominal Output Voltage	Output Voltage	Efficiency at	Max. Capacitive
Cermicanon	i dii ivo.	Power (W)	and Current (Vo/Io)	Adjustable Range (V)	230VAC (%) Typ.	Load (µF)
BIS	LMF320-23B04	240	4V/60A	3.6-4.4	83	5000
BIS/UL/EN/CCC	LMF320-23B05	300	5V/60A	4.5 - 5.5	84	5000
BIS/UL/EN/CCC/ IEC	LMF320-23B12	320.4	12V/26.7A	10 - 13.2	86.5	5000
DIO (1 II (EN 1000	LMF320-23B15	321	15V/21.4A	13.5 - 18	89	5000
BIS/UL/EN/CCC	LMF320-23B24	321.6	24V/13.4A	20 - 26.4	88.5	5000
	LMF320-23B27	321.3	27V/11.9A	26 - 31.5	88	5000
BIS/UL/EN/CCC	LMF320-23B48	321.6	48V/6.7A	41 - 56	89	5000

Input Specification	S						
Item	Operating Conditi	Operating Conditions		Min.	Тур.	Max.	Unit
Innert Voltage Depart	AC input	AC input		85		305	VAC
Input Voltage Range	DC input	DC input		120		430	VDC
Input Voltage Frequency				47		63	Hz
Input Current	115VAC			4	4.2		
inpui Curreni	230VAC		-	2	2.1		
law sala Command	115VAC	Caldahant			35		Α
Inrush Current	230VAC	Cold start			65		
D	115VAC	Full load			0.98	-	_
Power Factor	230VAC	Full load			0.95		
Hot Plug	Unavailable			ailable			

Output Specifications							
Item	Operating Conditions		Min.	Тур.	Max.	Unit	
O. da. d.) /- H A	Full le suel vernere	4V/5V		±2		o/	
Output Voltage Accuracy	Full load range	12V/15V/24V/27V/48V	-	±1		%	

MORNSUN®

MORNSUN Guangzhou Science & Technology Co., Ltd.

LMF320-23Bxx, LMF320-23Bxx-C, LMF320-23Bxx-Q, LMF320-23Bxx-CQ, LMF320-23Bxx-QQX Series



		4V/5V		±0.5		
Line Regulation	Rated load	12V/15V	-	±0.3	-	
		24V/27V/48V	-	±0.2	-	
Load Dogulation	0% - 100% load	4V/5V	-	±1		
Load Regulation	0% - 100% lodd	12V/15V/24V/27V/48V	-	±0.5		
Output Ripple & Noise*	20MHz bandwidth	4V/5V/12V/15V/24V		60	150	\/
Output Ripple & Noise	(peak-to-peak value)	27V/48V		60	200	mV
Temperature Coefficient				±0.03		%/℃
Minimum Load*			0			%
Hold-up Time	115VAC/230VAC			12		ms
Short Circuit Protection	Recovery time <5s after the short circuit disappear.		Hiccup, continuous, self-recover			
Over-current Protection*			105	105% - 150% Io, hiccup, self-recover		
	4V		≤5.3V (Hiccup, self-recover)			
	5V	≤7V (Hiccup, self-recover)				
	12V		≤16.2V (Hiccup, self-recover)			
Over-voltage Protection	15V	≤21.8V (Hiccup, self-recover)				
	24V		≤32.4V (Hiccup, self-recover)			
	27V		≤35.0V (Hiccup, self-recover)			
	48V		≤60.0V (Hiccup, self-recover)			
Over-temperature Protection*				Hiccup, se	elf-recover	

Note: 1.*The "Tip and barrel method" is used for ripple and noise test, output parallel 47uF electrolytic capacitor and 0.1uF ceramic capacitor, please refer to Enclosed Switching Power Supply Application Notes for specific information.

^{4.*}Over-temperature Protection needs to be tested under rated full load conditions.

Item		Operating Conditions		Min.	Тур.	Max.	Unit
	Input - 😩	Electric strength test for 1	Electric strength test for 1min., leakage current <3mA			-	
Isolation Test	Input - output	Electric strength test for 1	Electric strength test for 1min., leakage current <5mA			-	VAC
	Output - 😩	Electric strength test for 1	500				
Input - 😩		Ambient temperature: 25±5°C,		100		-	
Insulation Resistance	Input - output	Relative humidity : < 95%	RH, non-condensing	100		-	M Ω
	Output - 😩	Test voltage: 500VDC,	100				
Operating Temperature				-30		+70	°C
Storage Temperature				-40		+85	
Storage Humidity		Non-condensing		10		95	%RH
Operating Humidity				20		90	
Switching Fred	quency					-	kHz
		Operating temperature derating	+50 °C to +70 °C	2.5		_	%/℃
Power Deratir	na		85VAC - 100VAC@50Hz	2.0		_	0/ 0/40
Towor Bording		Input voltage derating	85VAC - 100VAC@60Hz	1.33		-	%/VAC
			120VDC - 140VDC	1.25		-	%/VDC
Safety Standard		4V		IS 13252 (Part 1) safety approved Design refer to IEC/EN/UL62368-1, GB4943.1, IEC60950-1, EN60335-1			4943.1,
		5V		UL62368-1, GB4943.1, IS 13252 (Part1) safety approved & EN62368-1 (Report)			

MORNSUN®

MORNSUN Guangzhou Science & Technology Co., Ltd.

^{2.*}Minimum load: When the product is working at a temperature above 50°C, the minimum load is 5% of the rated load, so that the fan could work at high temperature to reduce the temperature rise of the product.

^{3.*}Over-current Protection: Test at rated output voltage, lo is rated output current load.

LMF320-23Bxx, LMF320-23Bxx-C, LMF320-23Bxx-Q, LMF320-23Bxx-CQ, LMF320-23Bxx-QQX Series



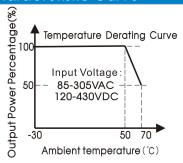
		Design refer to IEC62368-1, IEC60950-1
	12V	IEC/UL62368-1, IEC60950-1, GB4943.1, IS 13252 (Part1) safety approved & EN62368-1 (Report) Design refer to EN60335-1
	15V/24V/48V	UL62368-1, IS 13252 (Part1), GB4943.1 safety approved & EN62368-1 (Report) Design refer to IEC62368-1, IEC60950-1, EN60335-1
	27V	Design refer to IEC/EN/UL62368-1, GB4943.1, IEC60950-1, EN60335-1
Safety Class		CLASSI
MTBF	MIL-HDBK-217F@25°C	>250,000 h

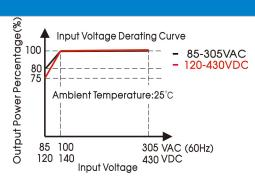
Mechanical Specifications				
Case Material	Metal (AL1100, SGCC)			
Dimensions	215.00 mm x 115.00 mm x 30.00 mm			
Weight	750g (Typ.)			
Cooling Method	Forced air cooling			

Electromagnetic Compatibility (EMC)						
	CE*	CISPR32/EN55032 CLASS B				
Emissions	RE*	CISPR32/EN55032 CLASS B				
ETHISSIOTIS	Harmonic current	IEC/EN61000-3-2 CLASS A and CLASS D				
	Voltage flicker	IEC/EN61000-3-3				
	ESD	IEC/EN 61000-4-2 Contact ±6KV/Air ±8KV	perf. Criteria A			
	RS	IEC/EN 61000-4-3 10V/m	perf. Criteria A			
leann in the	EFT	IEC/EN 61000-4-4 ±2KV	perf. Criteria A			
Immunity	Surge*	IEC/EN 61000-4-5 ±1KV/±2KV	perf. Criteria A			
	CS	IEC/EN 61000-4-6 10 Vr.m.s	perf. Criteria A			
	DIP	IEC/EN 61000-4-11 0%, 70%	perf. Criteria B			

Note: 1.*One magnetic bead (nickel-zinc ferrite) should be coupled with the output load line during CE/RE testing.

Product Characteristic Curve





Note: 1. With an AC input voltage between 85-100VAC and a DC input between 120-140VDC the output power must be derated as per the temperature derating curves:

2. This product is suitable for applications using forced air cooling; for applications in closed environment please consult Mornsun FAE.

MORNSUN®

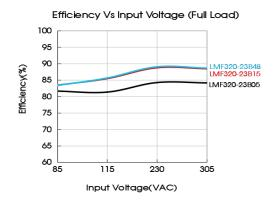
MORNSUN Guangzhou Science & Technology Co., Ltd.

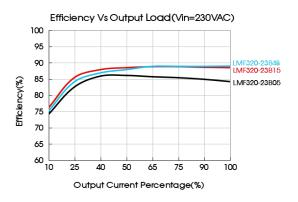
^{2.*}The power supply is considerated a component as part of system, all EMC items are tested on a metal plate (L x W x H, 450mm x 450mm x 3mm). Power supply should be combined with final equipment for EMC confirmation.

^{3.*}By adding Mornsun EMC filter FC-L06Wx can improve the surge level to meet 2KV/4KV or 4KV/6KV.

LMF320-23Bxx, LMF320-23Bxx-C, LMF320-23Bxx-Q, LMF320-23Bxx-CQ, LMF320-23Bxx-QQX Series

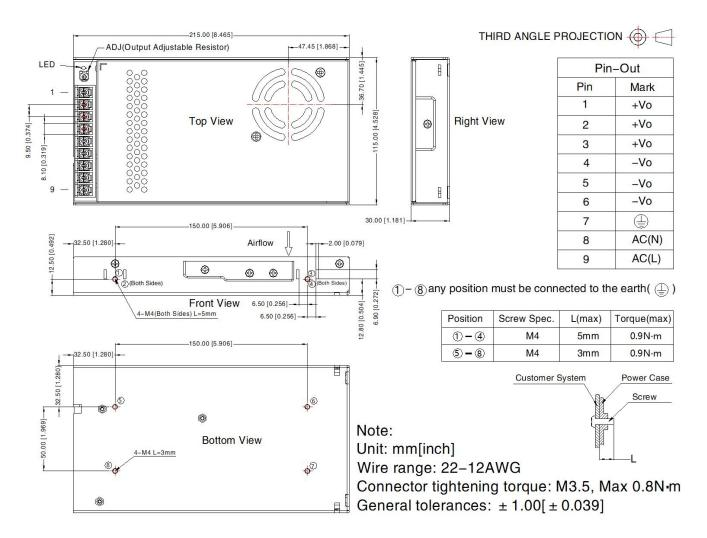






Dimensions and Recommended Layout

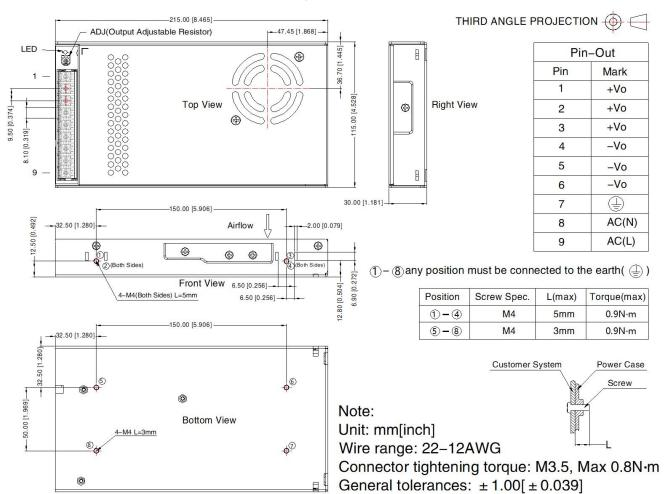
LMF320-23Bxx, LMF320-23Bxx-Q, LMF320-23Bxx-QQX Series



LMF320-23Bxx, LMF320-23Bxx-C, LMF320-23Bxx-Q, LMF320-23Bxx-CQ, LMF320-23Bxx-QQX Series



LMF320-23Bxx-C, LMF320-23Bxx-CQ Series



Note:

- 1. For additional information on Product Packaging please refer to www.mornsun-power.com. Packaging bag number: 58220115;
- 2. Unless otherwise specified, parameters in this datasheet were measured under the conditions of Ta=25°C, humidity<75% RH with nominal input voltage and rated output load;
- 3. The ambient temperature derating of 5° /1000m is needed for operating altitude greater than 2000m;
- 4. All index testing methods in this datasheet are based on our company corporate standards;
- 5. In order to improve the efficiency at high input voltage, there will be audible noise generated, but it does not affect product performance and reliability;
- 6. We can provide product customization service, please contact our technicians directly for specific information;
- 7. Products are related to laws and regulations: see "Features" and "EMC";
- 8. The out case needs to be connected to PE () of system when the terminal equipment in operating;
- The output voltage can be adjusted by the ADJ, clockwise to decrease;
- 10. Our products shall be classified according to ISO14001 and related environmental laws and regulations, and shall be handled by qualified units;
- 11. The power supply is considered a component which will be installed into a terminal equipment. All EMC tests should be confirmed with the final equipment. Please consult our FAE for EMC test operation instructions.

Mornsun Guangzhou Science & Technology Co., Ltd.

Address: No. 5, Kehui St. 1, Kehui Development Center, Science Ave., Guangzhou Science City, Huangpu District, Guangzhou, P. R. China

TTel: 86-20-38601850 Fax: 86-20-38601272 E-mail: info@mornsun.cn www.mornsun-power.com

MORNSUN®

MORNSUN Guangzhou Science & Technology Co., Ltd.

Tolk dualigation ocience & reciniology oo., Etc