KETTLER

PALMA 59" x 31" Table

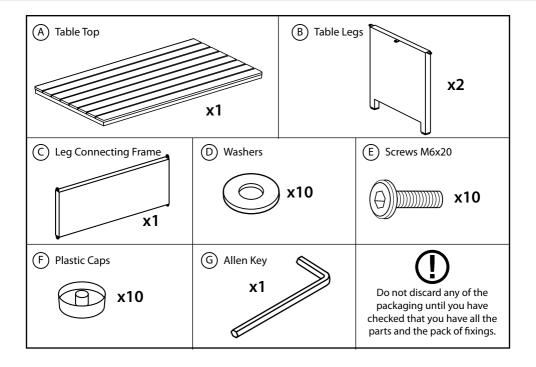
103334-2100 / 203334A-2100



IMPORTANT

PLEASE KEEP THIS BOOKLET FOR FUTURE REFERENCE.
THIS IS IMPORTANT INFORMATION REGARDING THE USE AND
CARE OF YOUR GARDEN FURNITURE.

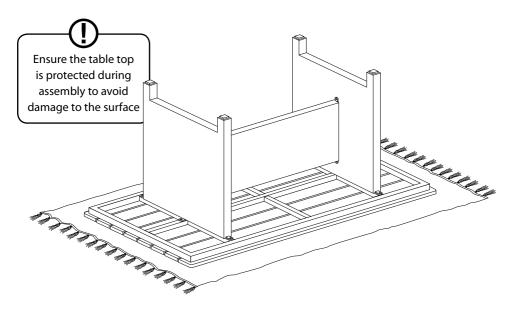
Parts List

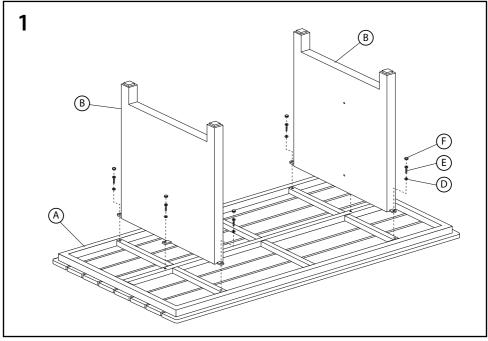


Helpful advice before you begin:

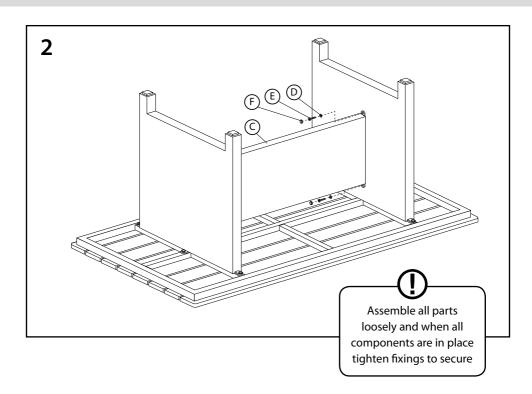
- 1. We suggest you spend a short time reading through this leaflet and then follow the simple step by step instructions.
- 2. Do not discard any of the packaging until you have checked that you have all the parts and the pack of fittings.
- 3. Assemble this product on a soft surface.
- 4. To ensure an easier assembly, we strongly advise that all fittings are only finger tightened during initial assembly. Only upon completion of the assembly should all fixing points be fully tightened.
- 5. We recommend a periodic check on all fixing points to make sure they remain fully tightened.
- 6. Keep fittings out of children's reach.
- 7. Do not use any other tools other than those recommended to build this product.
- 8. Please do not use substitute parts. Use only additional or replacement parts supplied by Kettler.
- 9. In the unlikely event that this product has missing or damaged parts, please visit our website www.kettlerusa.com

Assembly



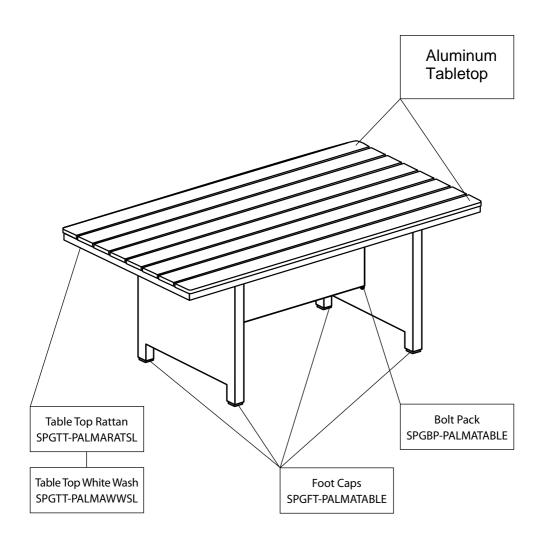


Assembly



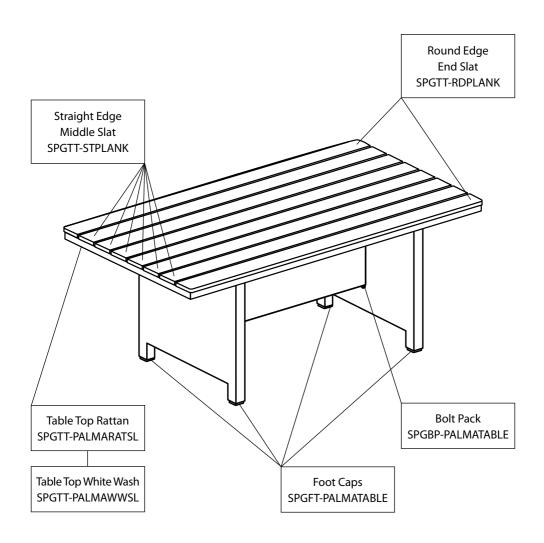


Spare Parts - Aluminum Top





Spare Parts - Poly Top





Parts Request Form

KETTLER International, Inc. Parts & Service Dept. 1355 London Bridge Rd. Virginia Beach, VA 23453 Phone - 866.804.0440 Fax - 757.427.0183

Email - parts@kettlerusa.com Web Site - www.kettlerusa.com

Model #		(Rec	quired)*		Model Name		
•	*Serien Ni	. or Baujahr					
Qty			Parts Descrip	tion			Item # (Optional)
			_			_	
Spare parts	do not inclu	ide mounting hard	dware. Please spec	cify "with ha	rdware" if needed.		
Is this a wa	rranty parts	order?					
Yes		•	Date of purchas	se:	Place of Pure	chase:	
	•	be required)					
No No	on for order:	Method of paym	nent: Checl	k·	CC:		
					y. Part orders are su	hiect to a	S&H fee
-						-	Seri ice.
	Last 3 digi	ts from security c	ode on back of CC	:	(Required)		
Ship to:	Name:						
Attn:				P.O./Refe	rence #:		
Address:							
City:					State/Prov:		
Zip/Postal	Code:			Country:			
Home Pho	ne Number:				_	Fax:	
Email:							
Billing Ade	dress for CC	: (If different from	n above address)				
Address:							
Zip/Postal	Code:						

Unit that parts are being requested for:

*Model numbers for toys and tennis table products can usually be found on a white sticker about 1 inch in diameter located on the underside of the unit; it will be the 08xxx-xxx or 07xxx-xxx #. Model number for fitness products can be found on the silver label located on the frame of the unit listed as a TYP # or ART. NR. Note: If a computer is being ordered for any Ergometer the BAUJAHR or the SERIEN NR. off of the unit MUST be included in the description; this can also be found on the silver label. If you cannot provide the model # a picture is required for product identification.

Any order placed without the model # supplied will be non - refundable.

Notes

	00
	7
	·

Maintenance and Care Instructions

- The table top conforms to the UK BS standard. We recommend that you follow these simple tips and instructions to ensure it retainsits good looks.
- This product may only be used for its intended purpose for residential premises.
- Kettler furniture is designed to be left outdoors all year round (excluding cushions).
- We recommend you clean your Kettler furniture at the beginning and end of the season.
- To clean your Kettler furniture, wash only with warm water and mild detergent. Do not use abrasive cleaners. Spray cleaners can and will cause the table to dis-colour.
- Remove food and drink residue, tree sap and bird droppings as soon as possible to avoid staining. Marks should be removed using neat mild detergent with a soft cloth and washed off with water.
- Do not leave hot items directly on the table. Coasters will protect your table from heat and water rings.
- Do not drop anything sharp or heavy onto the table.
- Take care when placing items onto the table to avoid scratches.
- Moving parts such as locking mechanisms, catches and joints need to be lubricated where necessary.
- Kettler furniture can be covered we recommend that you only use Kettler tailored covers (where available).
- This product is 100% recyclable. At the end of the products life, please dispose of responsibly.
- We recommend flipping cushion seats and backs to ensure even wear for added longevity.
- Some styles of wine glasses and other glass objects can act as a prism in strong sunlight. Take care to avoid contact of these items directly with the table surface.
- Colours may vary slightly.



Attention

Please be aware that painted/varnished surfaces can be damaged by sunscreens and oil based products. If the surface of your Kettler leisure furniture comes into contact with sunscreens, the surface is to be cleaned without delay as described above. Only in this way can lasting discolouration of the surface by the ingredients of the sunscreen be prevented.

Tel: 757.427.2400, Fax: 757.427.0183 Website: www.kettlerusa.com, E-Mail: info@kettlerusa.com For sales call 888.253.8853 For parts & service call 866.804.0440, E-Mail: parts@kettlerusa.com



Repairing Scratches in Palma and Bretange Poly Tables

Items needed to do repair-

- 1. Steel Wool
- 2. ArmorAll Spray
- 3. Box Knife (for deep scratches)



Examples of types of scratches:









Scratches after they have been rubbed down with steel wool and AmorAll applied.









Note: Deeper scratches may require the use of a box knife rubbed over the scratches with the grain in





Once area has been shaved spray with ArmorAll and wipe clean.



For Your Safety

- This product may only be used for its intended purpose as furniture for residential properties.
- · Check all components regularly for correct function, damage and loose connections especially at the start of the season and at 1-2 month intervals dependent on use.
- Damaged components may endanger your safety or shorten the life of the product. Replace all damaged parts immediately. Use only spare parts manufactured by Kettler. Should you wish to purchase spare parts, they can be ordered directly from: www.kettlerusa.com
- Kettler will not be responsible for damaged caused by improper use.



Attention

- Whilst assembling this product keep out of the reach of children. (Choking hazard contains small parts)
- · Ensure that your working area is free of possible sources of danger, for example don't leave any tools lying around.
- Always dispose of packaging material in such a way that it may not cause any danger. There is always a risk of suffocation if children play with plastic bags!
- We reserve the right to make changes for technical reasons.



KFTTI FR USA 1355 London Bridge Road Virginia Beach, VA 23453





Warranty For Home Use

This product is covered by a 3 year warranty against manufacturing faults. This warranty applies to domestic use only. It does not cover commercial use, mis-use or accidental damage.

To validate your warranty, register at www.kettlerusa.com and quote the product code from the front of this booklet.