SNOWFLAKE



SNOWFLAKE

Material

Stainless Steel

Stock Finishes
PLS SEE COLOUR
KEY CHART - Click for Link

20 Years

Guarantee

Installation Horizontal

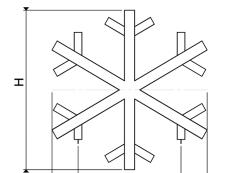
PRODUCT CODE Height Pipe Width Sections Wall Water Fuel **Heat Outputs** Wall to pipe Nett Weight Content (mm) (mm) Centers Centers Distance Type W (mm) n C1 A (mm) D (mm) Watts BTU (kg) (It) SNW 0600060006 600 600 6 360 65-80 85-100 5.5 3.6 С 333 1137

Please add finishing code at the end of the product code

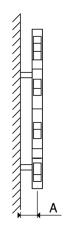
Code example : SNW 0600060006 STP

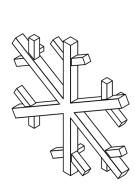
Fuel type i.e

C: Central Heating E: Electrical Heating D: Dual Heating (C+E)



C1 W





n = number of sections

Max. working pressure

Max. working temperature

95 °C

Connections

½"

Pipe centers

C1 360mm