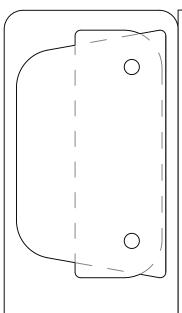
Extra Tall Retractable Gate Template 1 Codes: #2727, 2728, 2756 Print at home - Scale 100% **CAUTION:** Check printed template against gate to confirm correct sizing and hole positions before installing.

	↑ Top	↑ Middle	↑ Middle
Template 1 Top Perma Child Safety next generation safety	1. Print at 100% scale 2. Cut out templates 3. Join each section with tape Template 1 Middle (Top) CAUTION: Check printed template against gate to confirm correct sizing and hole positions before installing.	Template 1 Middle (Bottom)	Template 1 Bottom
GATE SIDE			0
			FLOOR
Middle J	Middle	Bottom 🗸	



Extra Tall Retractable Gate Template 2 Codes: #2727, 2728, 2756 Print at home - Scale 100%

CAUTION: Check printed template against gate to confirm correct sizing and hole positions before installing.



OUTSIDE INSIDE





Perma. Child Safety




CATCH SIDE

Template 2 Top


Middle

Top





OUTSIDE MOUNTING



Template 2 Middle (Top)

Middle







- 2. Cut out templates
- 3. Join each section with tape

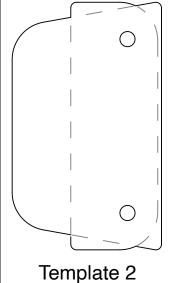


INSTALLATION VIDEO



CAUTION:

Check printed template against gate to confirm correct sizing and hole positions before installing.



Template 2 Middle (Bottom)

Bottom

Bottom

