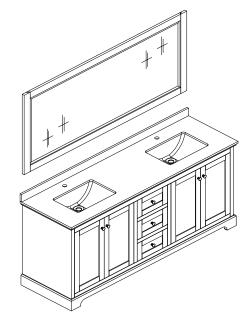


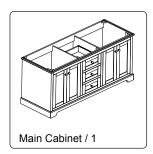
- Prior to installation please check received items against the "Packing List". Please report any missing items to your retailer immediately.
- Protect all surfaces from sharp objects, high heat sources, direct prolonged sunlight and chemical hazards.
- Professional installation recommended.
- Backsplash comes in two pieces.

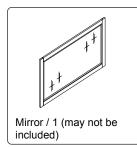


PACKING LIST

(Not all components may be included, depending upon your purchase)

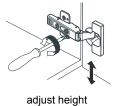








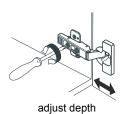
HOW TO ADJUST HINGES (if required)







adjust laterally



REQUIRED TOOLS NOT IN BOX



Tape measure



Pencil



Electric Drill



Phillips Screwdriver

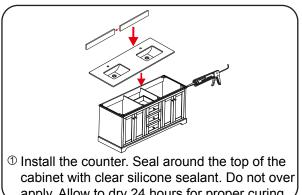


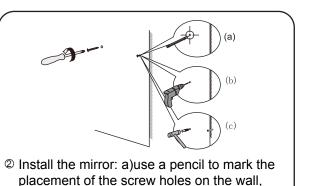
Spirit Level



Silicone sealant

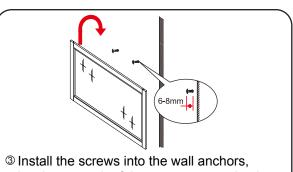
INSTALLATION INSTRUCTIONS





b)drill holes, c)insert the plastic wall anchors.

apply. Allow to dry 24 hours for proper curing.



leaving enough of the screw exposed to hang the mirror - approx 1/4" - 1/2".

