GOURMET LINE

DUOMO HUMMER

OWNER'S GUIDE

Do not discard. Contains important information about your product.





SAFETY INFORMATION

FAILURE TO OBSERVE DANGER NOTICES, WARNINGS AND CAUTIONS CONTAINED IN THIS OWNER'S MANUAL COULD RESULT IN SERIOUS BODILY INJURY, DEATH, OR IN A FIRE OR EXPLOSION CAUSING PROPERTY DAMAGE.



Read all safety information contained in this Owner's and Installer's Guide before operating your grill:



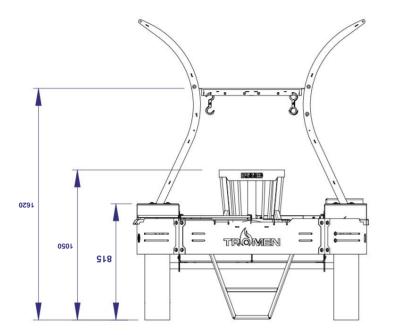
- △- Do not use it inside the house! This grill should only be used outdoors. If used indoors, gases and fumes will accumulate causing serious bodily injury or death.
- △- Do not leave babies, children or pets unattended near a hot grill.
- △- Do not try to move the hot grill. Wait for the grill to cool down before moving it.
- △- Never add lighter fluid or any type of flammable fuel, or charcoal impregnated with it to hot or warm charcoal.
- △- You must proceed with care when operating your grill. It will be hot while it is cooking and should never be left unattended while in use.
- △- Do not remove the ashes until the charcoal is completely burned, completely extinguished and the grill is cool.
- △- Always keep grill on a safe or level surface away from combustible materials.
- △- Do not dispose of hot coals where they could be stepped on or present a fire hazard. Waiting for them to cool down is advisable.
- △- Using abrasive cleaners on the cooking grates or the grill itself will damage the surface finish.
- △- The grill should be thoroughly cleaned on a regular basis.

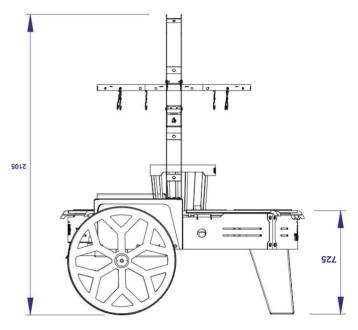
Safety Tips for Food Handling:

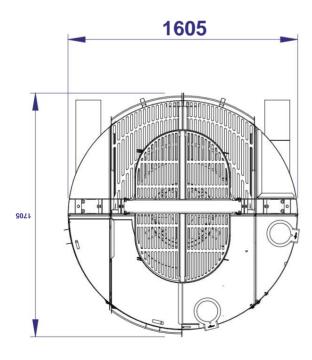
- △- Wash your hands well with hot soapy water before starting to prepare any dish and after handling fresh meat, poultry or fish.
- △- Do not thaw meat, fish or poultry at room temperature or on the kitchen counter. Thaw food in the refrigerator.
- △- Never put cooked food in the same container as raw food.
- △- Wash all containers and kitchen utensils that have been in contact with raw meat or fish with water and detergent and rinse them.

OVERALL DIMENSIONS

When installing and using your **DUOMO HUMMER** take into account the following dimensions:








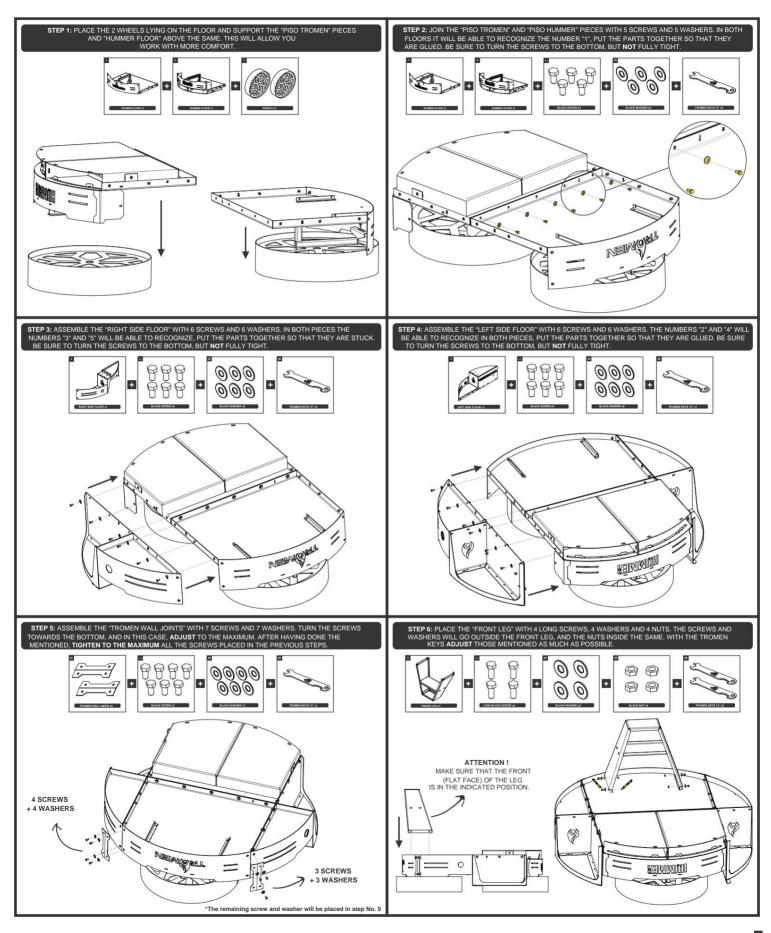
^{*}Dimensions expressed in millimeters.


PARTS - DUOMO HUMMER

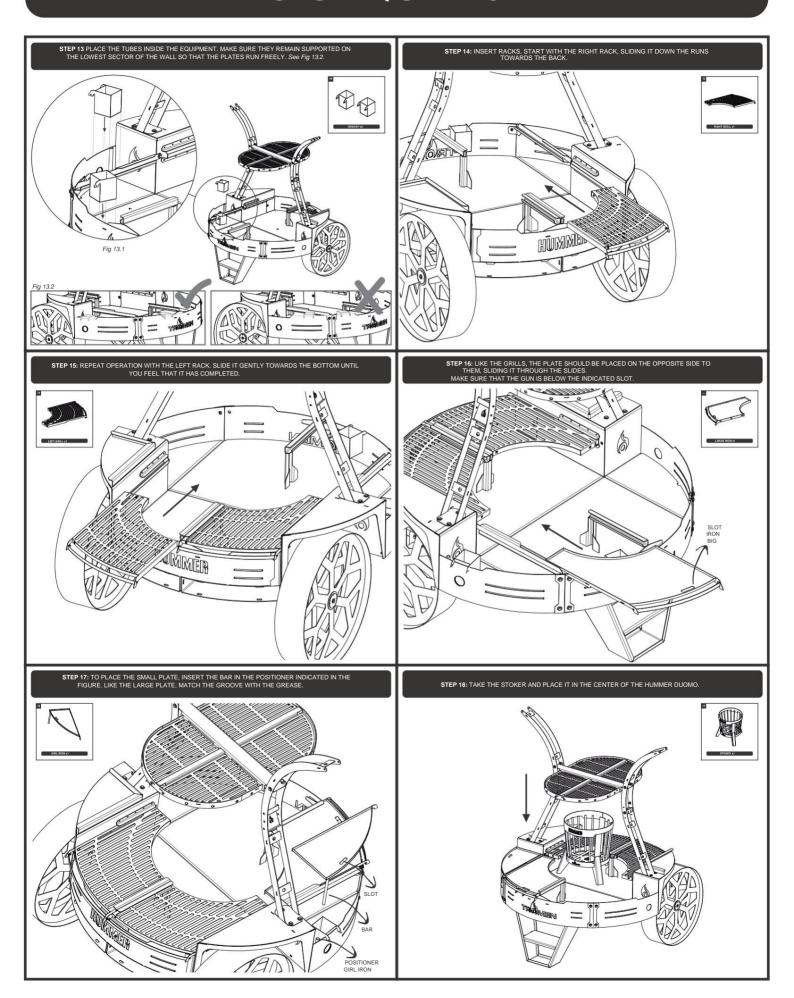
The **HUMMER DUOMO** is composed of the following parts:

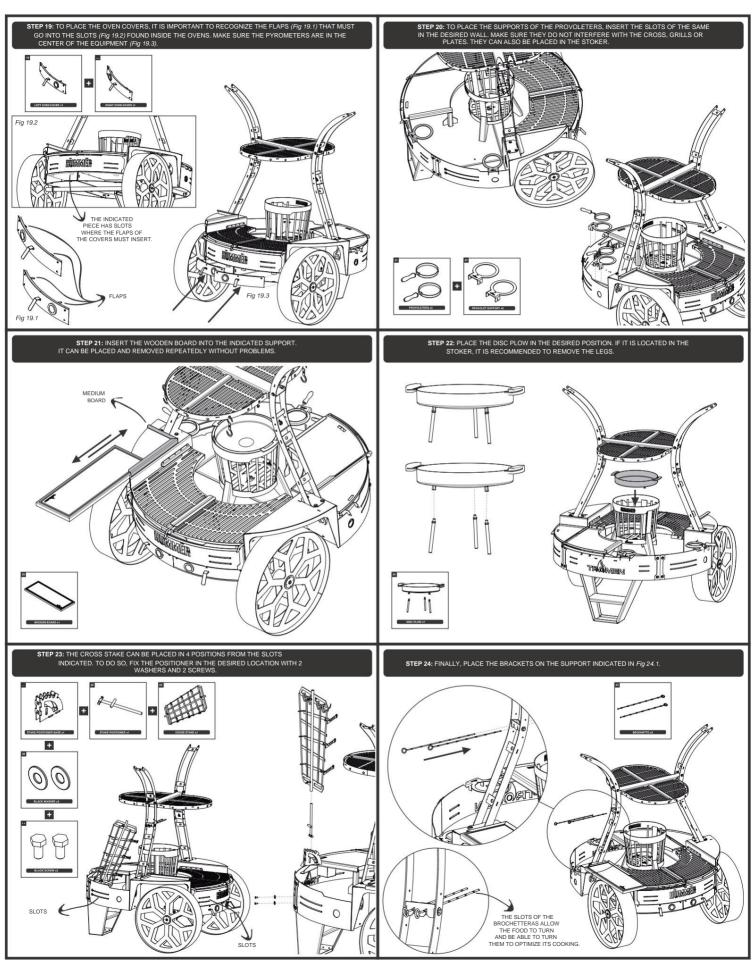


*At least **3 people** are required to assemble the equipment. To assemble the **DUOMO HUMMER**, carefully follow the steps below:



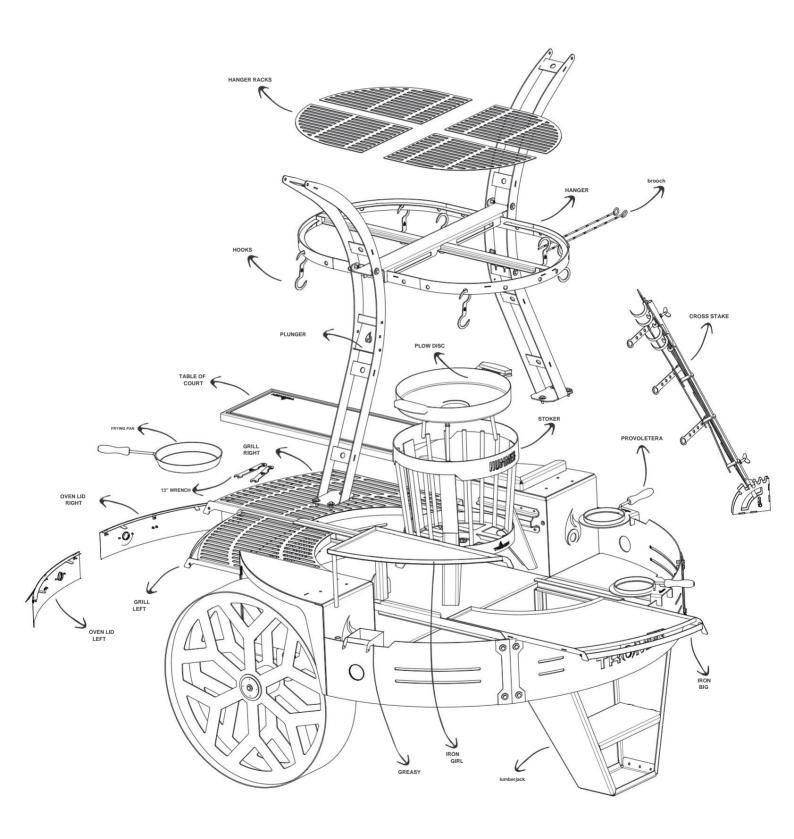






*The packaging includes extra screws, washers and nuts, so it is correct that when finishing assembling the equipment there are supplies left over.

EXPLODED



WARRANTY

TO VALIDATE THE WARRANTY, YOU MUST REGISTER ELECTRONICALLY THROUGH OUR WEBSITE www.tromen.com WITHIN 10 DAYS AFTER THE PURCHASE OF THE EQUIPMENT.

OTHERWISE, IT WILL BE VOID.

WARRANTY

TROMEN® hereby guarantees to the BUYER ORIGINAL of this TROMEN® gas grill that it will be free of defects in both materials and manufacturing, as long as it is assembled and operated according to the instructions that accompany it, from the date of purchase and according to the following:

Glazed parts 1 year

All other parts: The product is designed to oxidize over time, so the protection (lacquer) that the parts have will be lost when first turned on.

This limited warranty does not cover paint failures if the equipment is stored outdoors, since said event will prematurely degrade the applied surface finish.

TROMEN® may require proof of date of purchase. THEREFORE YOU SHOULD KEEP YOUR PURCHASE RECEIPT OR INVOICE AND THE EQUIPMENT REGISTRATION LABEL.

This guarantee is limited to the replacement or repair of parts that are defective under normal use and service and which, when examined, indicate to the full satisfaction of TROMEN® that they are indeed defective. If TROMEN® confirms the defect and approves the claim, it will replace or repair such part free of charge.

The change of the components or the product will be made through the point of sale where the equipment was purchased, which will coordinate its withdrawal with the client.

In case of requiring field inspections for the products within a period of 60 days from the date of purchase, these will be free of charge for the customer as long as the failure is caused by manufacturing problems; Otherwise all the expenses incurred will be borne by the user.

This limited warranty does not cover failure or operational difficulties due to accident, abuse, misuse, alteration, misuse, vandalism, improper installation, improper maintenance or service, or failure to perform normal maintenance.

and routine. This limited warranty does not cover deterioration or damage due to inclement conditions such as hail, explosion of chemical substances either by direct contact or by the same contained in the atmosphere.

There are no express warranties other than those stated herein and any implied warranties of merchantability and fitness for use are limited in duration to the time covered by this express written Limited Warranty.

TROMEN® is not responsible for any special, indirect, consequential, property damage, personal, etc. or any other incidental damage.

TROMEN® does not authorize any person or company to assume on its behalf any obligation or liability in connection with the sale, installation, use, removal, return or replacement of its equipment, and no such representation shall be binding on TROMEN®.

REPORT ANY DEFECTS TO:

serviciotecnico@tromen.com





The team must perform a curing process for the painted parts.

When using it for the first time, leave it on for about 15 minutes one time. Then, it

will not be necessary to repeat the mentioned action.

This product was designed to be used outdoors, which is why its rustic appearance is due. Keep in mind that over time its surface will look oxidized in search of that rusticity.

This will not affect the operation of the equipment.



Do not burn plastics derived from petroleum.



Do not get wet, contact with moisture causes damage to the pieces.



Choose a dry place for storage, protecting it from rain and dust.

COMPONENTS CHECKLIST		
DENOMINATION	AMOUNT	CHECK
RIGHT SIDE FLOOR	1	/
LEFT SIDE FLOOR	1	✓
WHEELS	2	✓
PLATES SIDE SUPPORT	1	✓
HANGER RACKS PROVOLETERA	4	✓
FRYING PAN	2	✓
TROMEN FLOOR	1	✓
DISC PLOW WITH FOOT WOOD	1	✓
PLANK	1	
CROSS STAKE	1	/
GIRL IRON	1	✓
GREASY	1	✓
HUMMER FLOOR	2	✓
HANGER	1	✓
AXLE WHEELS	1	✓
STOKER	1	✓
CAGE STAND	1	✓
FRONT LEG	2	/
WHEEL EXTERNAL FIXING STOP	1	✓
TROMEN WALL UNION	2	/
LEFT OVEN COVER	2	✓
RIGHT OVEN COVER PROVOLET	1	/
SUPPORT	1	/
DUOMO HANGER HOOK	2	✓
BROOCH	6	✓
STAKE POSITIONER	2	✓
STAKE HOOKS	1	✓
CHAINS	4	/
BLACK WASHER	3	/
BLACK SCREW	55	✓
BLACK NUT	55	✓
TROMEN KEYS 13"	12	✓
POKER	2	✓
SHOVEL	1	✓
LEFT GRILL	1	✓
RIGHT GRILL	1	✓
LARGE GRIDDLE	1	✓
	1	



GOURMET LINE

DUOMO HUMMER

OWNER'S GUIDE Don't throw away. It contains important information about your product.





SECURITY INFORMATION

NOT TO FOLLOW THESE DANGER WARNINGS AND PRECAUTIONS WITHIN THIS OWNER'S MANUAL MIGHT RESULT IN SERIOUS

BODY INJURIES, DEATH OR IN FIRE OR EXPLOSION THAT MAY

CAUSE PROPERTY DAMAGES



Read all the safety information within this owner's guide and settler before starting the grill:



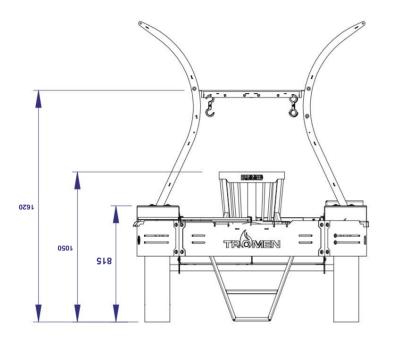
- △ Don't use it inside the house. This grill must be used only outdoors. If it is used indoors. Gases and smoke will add up, which may lead to serious body injuries or even death.
- △ Don't leave babies, kids or babies unsupervised near the hot grill.
- △ Don't try to move the grill when it is hot. Wait for the grill to cool down before you move it.
- Never add starting liquid or any kind of flammable liquid or vegetable coal soaked in the hot or warm liquid.
- You must proceed carefully when using the grill. It will be hot while you are cooking and you must never leave it unsupervised while using it.
- △ Don't remove the ashes until the coal is fully burnt, off and the grill is cold.
- △ Keep the grill on a safe surface or in a place far away from inflammable fuels.
- △ Do not throw hot coal away where it could be stepped on or it could imply fire risk.
 It is recommended to wait until it cools down.
- △ Using cleaning products on the cooking grates or on the grill itself will damage the grill's endings.
- △ The grill will have to be fully cleaned on a regular basis.

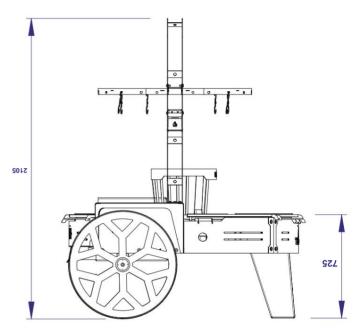
Safety recommendations when handling meals:

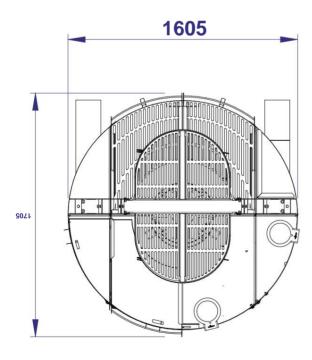
- △ Wash your hands with hot water and soap before you start preparing any dish and after you have touched meat, birds and fresh fish.
- △ Do not defrost meat, fish or birds at room temperature or on the cooking table.
 Defrost the meals in the fridge.
- ▲ Do not put cooked meals in the same bowl in which you have put raw food.
- Wash with water and detergent and the containers and kitchen utensils that have been in contact with meat and raw fish, wash them.

OVERALL DIMENSIONS

When installing and using the **DUOMO HUMMER** bear these dimensions in mind.








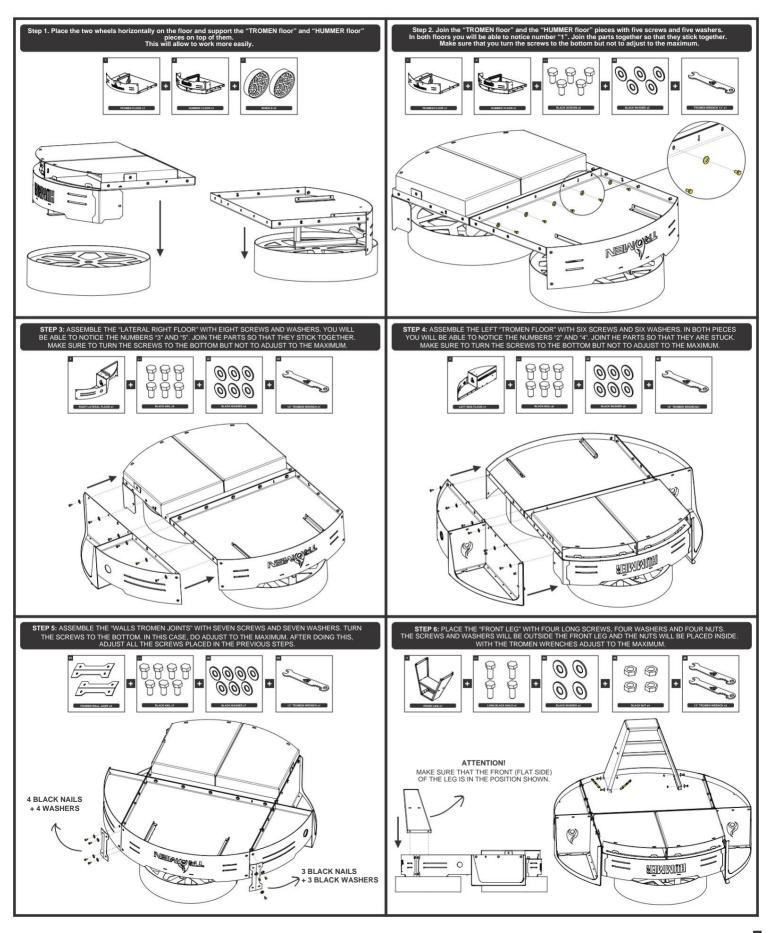
^{*}Dimensions measured in millimeters.


DUOMO HUMMER - PIECES

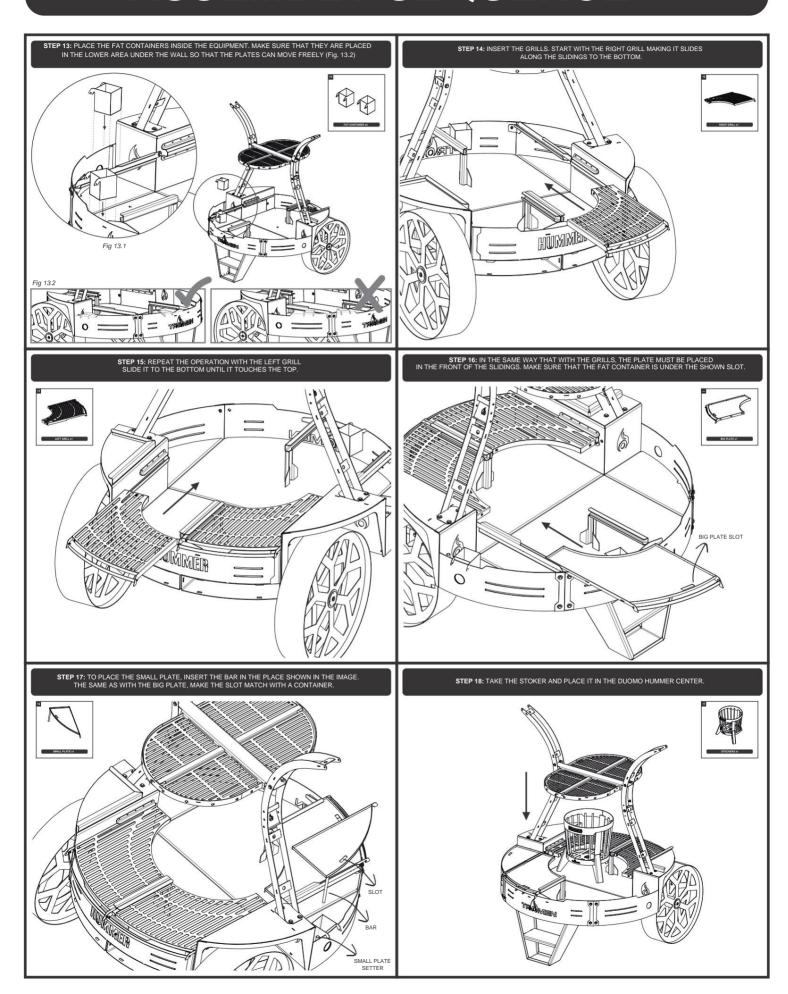
The **DUOMO HUMMER** is made up of the following pieces.

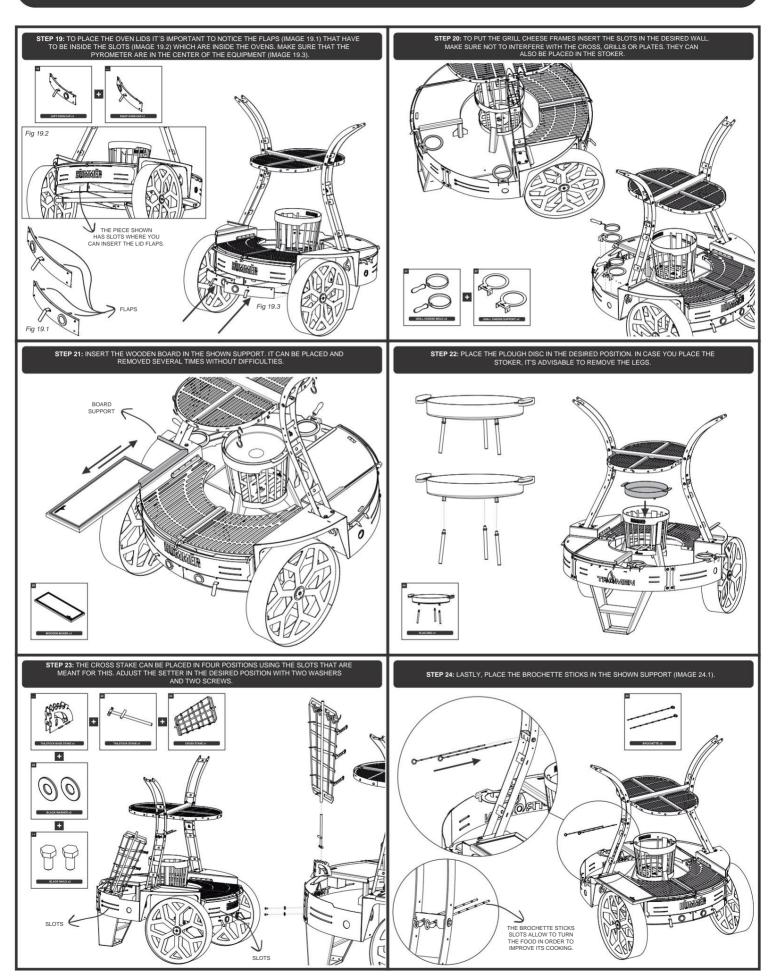


*Three people are required to assemble this equipment. Follow the instructions carefully in order to assemble the DUOMO HUMMER

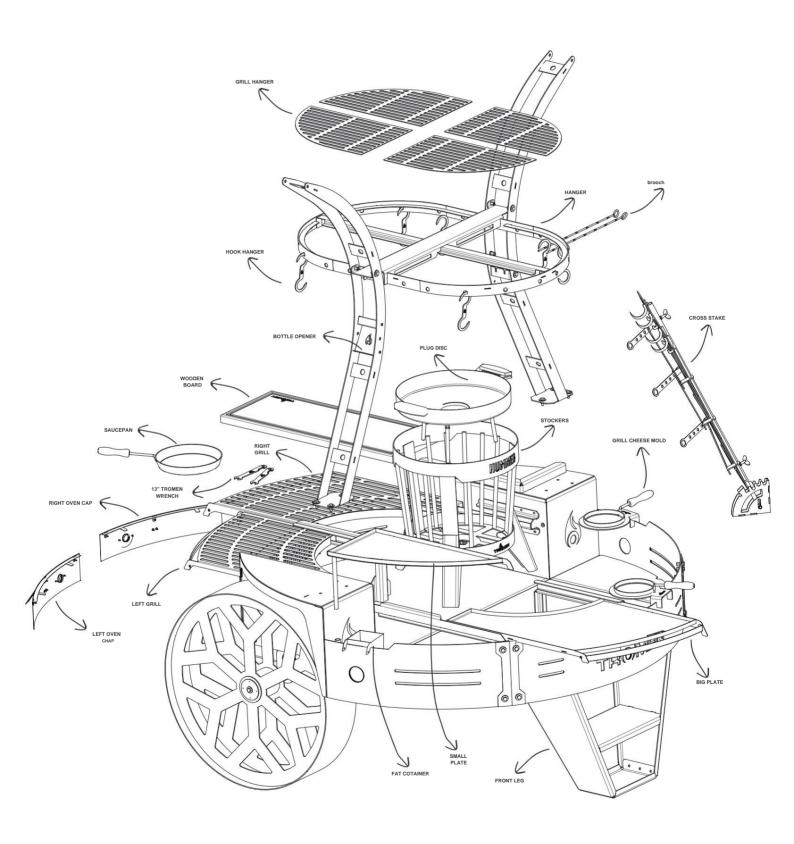








DISMANTLING



WARRANTY

TO VALIDATE THIS WARRANT, YOU WILL HAVE TO REGISTER ONLINE ON OUR WEBSITE WWW.TROMEN.COM
WITHIN THE 10 DAYS AFTER THE EQUIPMENT WAS PURCHASED. OTHERWISE, THIS WARRANT WON'T BE VALID.

REPORT ANY FLAW TO: SERVICIOTECNICO@TROMEN.COM.

WARRANTY

This guarantees the original purchaser of this TROMEN coal grill that this equipment will be free of fault both in its goods as well as in its manufacturing as long as it is assembled and operated following the instructions presented here since the purchase moment and sticking to the following:

Enameled Pieces 1 year

All the other parts: This product is thought to get rusty as time passes by. For this reason the protection (lacquer) that the pieces have will be lost with the first start.

This limited warranty does not cover flaws in the equipment paint if this product is kept outdoors since this will help the early deterioration of the surface cover applied. TROMEN could request prove of reliable purchase date. DUE TO THIS, YOU SHOULD KEEP YOUR PURCHASE RECEIPT AND THE REGISTRATION LABEL OF THE EQUIPMENT.

This warrant is restricted to the replacement of parts that may turn faulty under usage and normal service, and which, under full TROMEN's satisfaction, are found faulty. Once TROMEN verifies the fault and approves the claim, the piece will be replaced free of charge. The components or the equipment replacement will be done in the place where the product was purchased. The reception of the equipment will be agreed between the seller and the purchaser.

In case field supervisions are required for products within the 60 days from the purchase date, this service will be free of charge for the purchaser provided there are manufacturing faults. On the contrary, the expenses will be covered by the purchaser.

This limited warranty does not cover failures or operating troubles due to accidents, overuse, mishandling, alteration, wrong use, vandalism, inadequate installation, maintenance or incorrect service or due to lack of normal and regular maintenance. This limited warrant does not cover the decline or damages due to weather conditions such as hail, hurricanes, earthquakes, floods or to the fading due to exposure to chemical substances either directly or because of conditions in the environment.

There is no other express warrant other than the one found here and any other implicit commerce warrants or usability are limited in duration to the time stated in written by this limited warrant.

TROMEN does not take responsibility for any special indirect damage, emerging, product damages caused by the purchaser or third parties or any other incidental damage.

TROMEN does not authorize any person or company to take over any obligation and responsibility related to the purchase, installation, usage, withdrawal, refund or replacement of the equipment in TROMEN's name. No representation will be linked to this company.

REPORT ANY DEFECTS TO:

serviciotecnico@tromen.com





The equipment's painted pieces must be treated.

When it is started, let it on for fifteen
minutes only once. Then,
this procedure won't be repeated again.

This product was thought to be used outdoors and this is why the equipment looks rustic.

Bear in mind that as time passes by, the surface will look rusty, which won't affect the equipment's operation.



Do not burn plastic derived from oil.



Do not wet, in contact with humidity the pieces can be damaged.



Choose a dry place for the equipment's storage keeping it away from dust and rain.

COMPONENTS CHECKLIST			
YAM	QUANTITY	CHECK	
RIGHT LATERAL FLOOR	1	✓	
LEFT SIDE FLOOR	1	✓	
WHEELS	2	✓	
SIDE SUPPORT PLATES	1	✓	
HANGER GRILLS	4	✓	
GRILL CHEESE FRAME	2	✓	
SAUCEPAN	1	✓	
TROMEN FLOOR	1	✓	
PLOUGH DISC WITH LEGS	1	✓	
WOODEN BOARD	1	✓	
CROSS STAKE	1	✓	
SMALL PLATE	1	✓	
FAT CONTAINER	2	✓	
HUMMER FLOOR	1	✓	
HANGER	1	✓	
WHEELS AXES	1	✓	
STOKER	1	✓	
STOP CAGE	2	✓	
FRONT LEG	1	✓	
EXTERIOR FIXATION TOP WHEEL	2	✓	
TROMEN WALL JOINT	2	✓	
LEFT OVEN CAP	1	✓	
RIGHT OVEN CAP	1	✓	
GRILL CHEESE FRAME	2	✓	
DUOMO HANGER HOOK	6	✓	
brooch	2	✓	
STAKE SETTLER	1	✓	
HOOKS STAKE	4	/	
CHAINS	3	✓	
BLACK WASHER	55	✓	
BLACK NAILS	55	✓	
BLACK NUT	12	✓	
TROMEN WRENCH 13"	2	✓	
POKER	1	✓	
SHOVEL	1	✓	
LEFT GRILL	1	✓	
RIGHT GRILL	1	✓	
BIG PLATE	1	✓	

