850mm OFFBOARD UNDERMOUNT RANGEHOOD

SL906EML850






Rangehood type	Undermount
Control	Touch control
Speed settings	4
Ducting diameter	150mm
Extraction type	Offboard motor
Motor**	SEM1 / SEM11, SEM2XS316/ SEM21, SEM5XS316 / SEM51
Extraction	1200m³/h
Filter	25mm stainless steel baffle
Lighting	10W LED strip
Induction Countdown Control	Yes
Electrical requirement	10A
Dimensions (mm)	W850 x D290 x H350
Weight	16kg
Cut-out dimensions (mm)	W830 x D265
Warranty	3 years (6 years when Sirius ducting is used)







AIRFLOW

1200m³/h





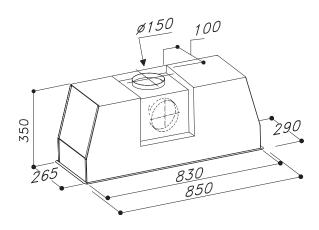
LIGHTING



EUROPEAN-MADE MOTOR

HANDCRAFTED IN ITALY

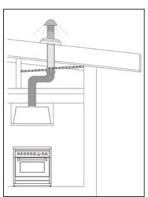




*Product dimension includes trim

Note: Need to allow 5mm extra for ease of installation

**Outdoor offboard motors have a marine grade finish as standard for added resistance to coastal weather elements.





Roof ducted

Eave or Wall ducted

- Can be used with SEM1/SEM11, SEM2/SEM21, and SEM5/SEM51.
- Use semi-rigid or rigid ducting, not fully flexible foil ducting.
- Fewer bends means a quieter and more powerful extraction.
- Extra 3 years warranty when Sirius ducting is used (total 6 years).
- See **support page** on Sirius website for installation videos and FAQs.

WARNING: technical specifications and product sizes can be varied by the manufacturer, without notice. Cut outs for appliances should only be by physical product measurements. The above information is indicative only.

Distributed by Arisit Pty Ltd

Ph: 1300 762 219 Fax: 03 9768 0838 08/2021