### 850mm ONBOARD UNDERMOUNT RANGEHOOD with 'SMART-SWITCH' FUNCTION - TWIN MOTOR

SL926-DLTM 850





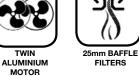


Rangehood type	Undermount
Control	Button
Speed settings	4
Ducting diameter	200mm
Extraction type	Onboard motor
Motor	Twin aluminium motor
Extraction	Variable - see page 2
Filter	25mm stainless steel baffle
Lighting	6W LED strip - Dynamic and dimmable
Induction Countdown Control	Yes
Electrical requirement	10A
Dimensions (with cowl) (mm)	W850 x D290 x H472
Cut-out dimensions (mm)	W835 x D265
Warranty	3 years (6 years when Sirius ducting is used)















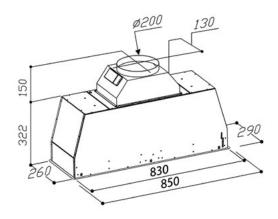
LEVEL





COUNTDOWN CONTROL

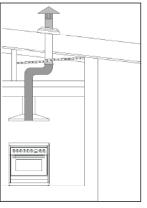
HANDCRAFTED

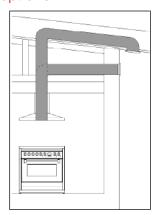


40-50 Mark Anthony Drive, Dandenong South VIC 3175

\*Product dimension includes trim

#### **Ducting options**





Roof ducted

Eave or Wall ducted

- Use semi-rigid or rigid ducting, not fully flexible foil ducting.
- Fewer bends means a quieter and more powerful extraction.

Fax: 03 9768 0838

- Extra 3 years warranty when Sirius ducting is used (total 6 years).
- See **support page** on Sirius website for installation videos and FAQs.

WARNING: technical specifications and product sizes can be varied by the manufacturer, without notice. Cut outs for appliances should only be by physical product measurements. The above information is indicative only.

## **BI-POWER** mode

The new **Smart-Switch BI-POWER** feature is designed to offer the user a rangehood with the option for significant energy saving and noise reduction, specifically for cooking that does not require high-powered extraction performances.

Activating the **Smart-Switch BI-POWER** increases the airflow of the hood for when a more powerful extraction is required.





#### SL926 DLTM850: ECO mode

Speed	Airflow	Noise
1	407 m³/h	42dbA
2	705 m³/h	46dbA
3	1091 m³/h	53dbA
4	1523 m³/h	60dbA

#### SL926 DLTM850: POWER mode

Speed	Airflow	Noise
1	607 m³/h	46dbA
2	902 m³/h	49dbA
3	1364 m³/h	56dbA
4	1930 m³/h	66dbA

#### **Motor Power Consumption: per motor**

Speed	ECO mode	Power mode
1	60 W	105 W
2	65 W	130 W
3	75 W	165 W
4	130 W	260 W



# **SIRIUS APP**

The **Sirius Smart-Switch** rangehood is compatible with the Sirius app, allowing the user to control the rangehood with their mobile phone and Wi-Fi. The app is available for download from the Apple App store or the Google Play store.

#### **FEATURES**

Fan speed control and BI-POWER mode:

Allows you to control the rangehood fan speed, and to switch between 'ECO' and 'BI-POWER' modes.

· Custom auto shut-off timer:

Extend your automatic shut-off timer to a time that suits your cooking needs (up to 2 hours).

• Clean filter indicator:

Alerts you to how many hours left of rangehood use you have before it is time to clean the baffle filters in your dishwasher.

Lighting adjustment:

Adjust the brightness and warmth (Kelvin) of the LED light.





