1120mm ONBOARD UNDERMOUNT RANGEHOOD

- TWIN MOTOR

SL906DLTM120





| Rangehood type | Undermount |
|-----------------------------|---|
| Control | Button |
| Speed settings | 4 |
| Ducting diameter | 200mm |
| Extraction type | Onboard motor |
| Green Energy Motor | Twin aluminium motor |
| Extraction | 2000m³/h |
| Filter | 25mm stainless steel baffle |
| Dynamic Lighting | Adjustable and dimmable lighting |
| Induction Countdown Control | Yes |
| Electrical requirement | 10A |
| Noise level | 57dBA |
| Dimensions (mm) | W1120 x D290 x H350 |
| Cut-out dimensions (mm) | W1094 x D265 |
| Warranty | 3 years (6 years when Sirius ducting is used) |







25mm BAFFLE FILTERS



2000m3/h AIRFLOW



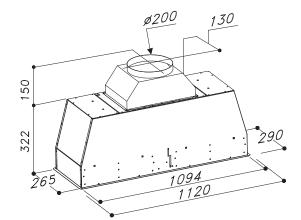
INDUCTIOI SAFE



DYNAMIC LIGHTING

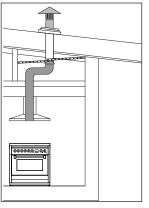


HANDCRAFTED IN ITALY

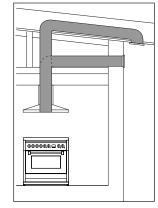


*Product dimension includes trim

Ducting options







Eave or Wall ducted

- Use semi-rigid or rigid ducting, not fully flexible foil ducting.
- Fewer bends means a quieter and more powerful extraction.
- Bonus 3 years warranty when Sirius ducting is used (total 6 years).
- See <u>support page</u> on Sirius website for installation videos and FAQs.

WARNING: technical specifications and product sizes can be varied by the manufacturer, without notice. Cut outs for appliances should only be by physical product measurements. The above information is indicative only.

Distributed by Arisit Pty Ltd