



Rangehood type	Alfresco/Undermount/Island
Control	Button
Speed settings	4
Ducting diameter	200mm or 2 x150mm
Extraction type	Onboard motor
Motor	Twin aluminium motor
Extraction	2000m³/h
Filter	25mm stainless steel baffle
Lighting	8 x 2.5W LED lights
Induction Countdown Control	Yes
Electrical requirement	10A
Dimensions (mm)	W1200 x D540 x H335
Warranty	3 years (6 years when Sirius ducting is used)



TWIN ONBOARD MOTOR



25mm STAINLESS STEEL FILTERS



INDUCTION SAFE



2000m<sup>3</sup>/h AIRFLOW

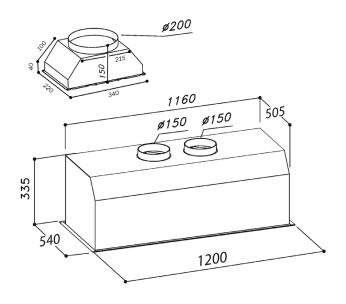


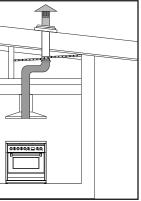
8 x 2.5W LED LIGHTS



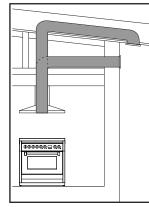
HANDCRAFTED IN ITALY

## **Ducting options**





Roof ducted



Eave or Wall ducted

- Use semi-rigid or rigid ducting, not fully flexible foil ducting.
- Fewer bends means a quieter and more powerful extraction.
- Extra 3 years warranty when Sirius ducting is used (total 6 years).
- See <u>support page</u> on Sirius website for installation videos and FAQs.

WARNING: technical specifications and product sizes can be varied by the manufacturer, without notice. Cut outs for appliances should only be by physical product measurements. The above information is indicative only.

## Distributed by Arisit Pty Ltd

Ph: 1300 762 219

Fax: 03 9768 0838

Website: www.arisit.com