

Unpack all the items taking the counters out of the Body sections (parts B and C). Slide the legs (parts A) onto the Bottom Body section (part C) making sure the thicker edge is at the bottom of the legs. Stand the part assembled frame on the legs. Then slide the Top Body section (part B) into the legs making sure the Big Game Hunters logo is at the top. The bottom bar (part D) slidesinto the slots near the bottom of the legs and clicks into place with a metal catch. This stops the counters from falling through.

Playing the Game

Take it in turns to drop one of your coloured counters into one of the columns through the slots at the top - but be careful, you could set your opponent up to win if you are not thinking ahead! Think

about blocking your opponent from making a line while building up counters in a winning line at the same time. The killer tactic is is to build up more than one winning line, this will force your opponent to block one line leaving the other free - allowing you to complete a line and win.

The first player to get four of their counters in an uninterrupted row either diagonally, horizontally or vertically is the winner! When you are ready to play again simply pull the bottom bar to release the counters.

Take a photo and share it with us using #littleplayexpert or #bigplayexpert and be part of our growing network of play experts! Thousands of people every day are showing us that they are truly expert at play and playing in so many different ways - are you?





00.1



@theplayexperts our niece and daughter enjoying a game at a family wedding

000

107 likes



loving the hi tower challenge @theplayexperts - harder than it looks!



O Q A 51 likes The concentration on their faces! #littleplayexpert @theplayexperts

#nevertooold #foreveryoung

You may or may not be aware that we design and make many different kinds of garden games and play equipment. Big Game Hunters has been designing and creating games for children and families since 1997 - so by now we really do know what we are doing. Here are just a few that are great for the whole family as well as just the kids... Wooden Skittles

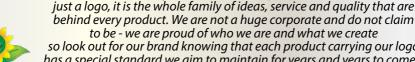
♡ Q ↑

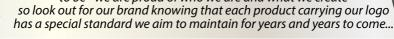
94 likes



The logo to look out for...

There are many more products we have created - just look out for our Big Game Hunters logo or flower emblem to be sure you have an official product. The brand is not

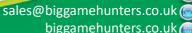




Look after your game!

This game can be played indoors or outdoors but should be stored indoors in a cool dry. place when not in use. Because these games are made of wood, they should not be played in the rain or left outside in the rain. If they do get damp or +441865 392439 🕝 wet, make sure you dry it out well before storing.

Please retain for future reference



@thePlayExperts

Garden Games Limited Chadwick Farm • Garford Oxfordshire • OX13 5PD • England