HandSafetyTools.com

The Proper Way

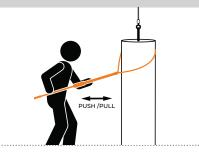
TO KEEP YOUR

HANDS OFF IT

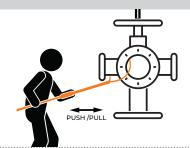
WHEN USING A **SNAREIT**

Sometimes the position or shape of a piece of equipment makes it difficult to securely maneuver it. The Snarelt $^{\text{TM}}$ no touch hand safety tool enables users to quickly tighten or loosen a cable around an item to move, set, or place it. It serves as an extension of a user's body enabling safe distancing while maintaining ergonomically correct control.

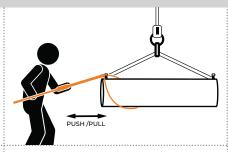
USE THE SNAREIT HAND SAFETY TOOL TO:



Capture and control a suspended vertical object around its circumference



Control a suspended load by threading the cable through a secure attachment point



Capture and control a suspended horizontal object around its circumference

How to Use

TO SNARE AN OBJECT



Press the trigger and push the handle to ensure the metal rod is all the way in and the loop is all the way exposed



Detach the metal ball from the magnetic attachment point



Wrap the cable around the object to be secured or through an anchor point



Re-insert the metal ball into the magnetic attachment point



Pull back on the end hand grip until the cable is securely tightened around the object

TO UN-SNARE AN OBJECT



Press the trigger and push forward on the end handle grip to loosen the cable from around the object



If needed, unhook the metal ball from the attachment point to remove the cable from the object that was snared







