Dreame Robot

Smart Home integration---Amazon Alexa FAQs

Setup	3
roubleshooting	
	-

dreame

Setup

1. How do I connect the Dreame Robot Vacuum to Alexa via Skill "Dreame" ?

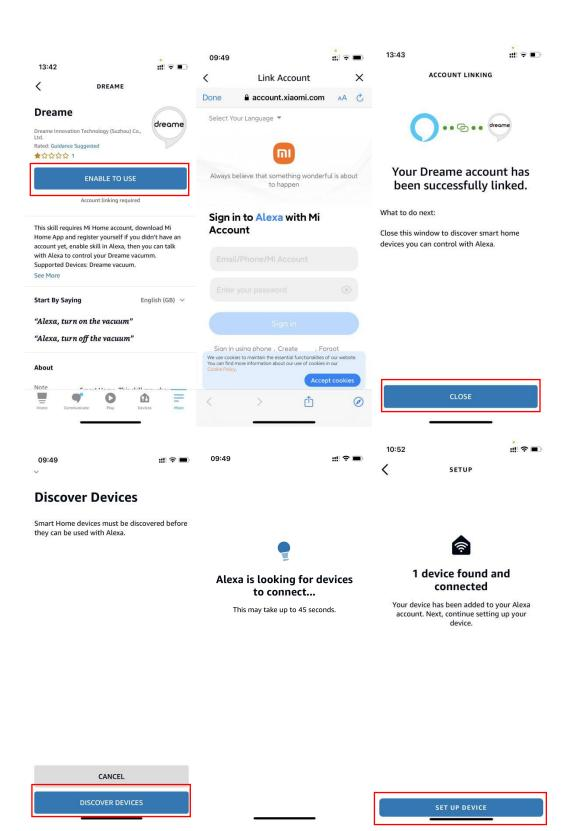
A: "Dreame" is a skill that allows users to bind their Mi ID to Amazon Alexa. After account linked, users will be able to control Dreame devices via Alexa.

Note: Firstly, make sure your robot vacuum is added and online on Mi Home App.

09:48 7		14:53
		K SEARCH
Add a Device		Search
Lists & Notes		dreame
Reminders		496 Results Sort: Relevance v
S Alarms & Timers		Dream Time "alexa, start dream time"
Routines		Lifestyle ★★★☆☆ 34
Skills & Games See More		Sweet Dreams "Alexa, open sweet dreams" Health & Fitness ***********************************
Settings		breame "Alexa, turn off the vacuum" Smart Home ★☆☆☆☆ 1
PHelp & Feedback		Sleep Sounds: Beautiful Dream "Alexa, open Beautiful Dream" Music & Audio ****** \$86
Home Communicate Play	Devices More	Home Communicate Play Devices Home

1. Go to "Skills & Games" then search for "Dreame".

2. Link your Mi Home App to Alexa to discover devices in your Mi Home account that Alexa can control.



3. If Alexa does not show "discover devices" option or failed to find connected devices, you can discover manually.



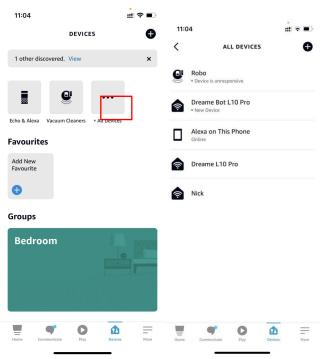
09:48 7		11:00			11:00		
		<	SETUP	0	<	SETUP ?	
Add a Device		Which devi ike to set i	ice would yo up?	bu		your device to Alexa	
E Lists & Notes	-	Air Qualit			to the manufa	re you set up your device according acturer's instructions.	
Reminders			•			need a skill to connect to Alexa. I store to see if you need a skill to	
Alarms & Timers		Clock			Some devices	need a Zigbee hub or an Echo with	
Routines			er		a built-in hub to connect to Alexa. Check your device's instructions to see if it needs a hub. Connect your hub here.		
Skills & Games	l	Tumble D	Iryer				
See More 🗸		Fan					
Settings		Tracker					
Activity		-					
Help & Feedback		Washing	machine				
	-	Other				r devices, Alexa may connect additional s in your home. You can learn about or delete vice settings.	
T • • • •	_	.		a =	C	DISCOVER DEVICES	
Home Communicate Play Dev	ces More	Home Communica	ste Play D	wices More			

4. Go to devices list and check if the robot vacuum appears and now you can use your Alexa to start and stop cleaning.

Note: At present, Alexa could only start and stop robot by skill "Dreame".

Supported voice command: "Alexa, turn on <device name>"

"Alexa, turn off <device name>"





2. How do I connect the Dreame Robot Vacuum to Alexa via Skill "Dreamehome" ?

A: "Dreamehome" is a skill that allows users to bind their Dreame home ID to Amazon Alexa. After account linked, users will be able to control Dreame devices via Alexa.

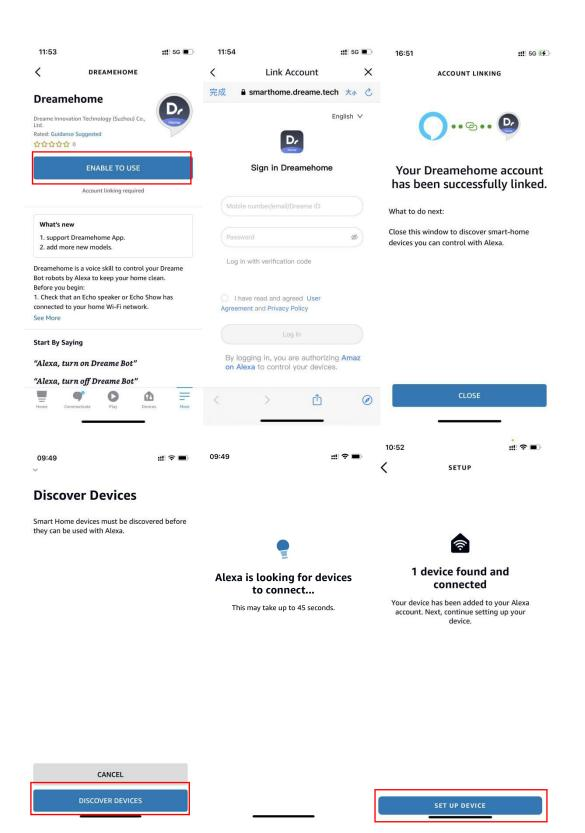
Note: Firstly, make sure your robotic vacuum is added and online on Dreamehome app (not Mi Home).

09:48 7	#! ? ■	11:53		::!! 5G 🔳
		<	SEARCH	
+ Add a Device		Searc	:h	
🗮 Lists & Notes		dreame	nome	
Reminders		1 Result		Sort: Relevance 🗸
Alarms & Timers		P	Dreamehome "Alexa, turn off Drea Smart Home	ame Bot"
Routines			公公公公公 0	
😨 Skills & Games				
See More 🗸				
Settings				
Activity				
Help & Feedback				
Home Communicate Play Devices	More	Home	Communicate Play	Devices More

1. Go to "Skills & Games" then search for "Dreamehome".

2. Link your Dreamehome app to Alexa to discover devices in your Dreamehome account that Alexa can control.





3. If Alexa does not show "discover devices" option or failed to find connected devices, you can discover manually.



09:48 7		11:00		11:00	
		SETU	р (?)	<	SETUP ?
+ Add a Device		/hich device wou ke to set up?	uld you		your device to Alexa
🗮 Lists & Notes	Г	Air Quality Monitor		to the manufa	cturer's instructions.
Reminders	L	<u></u>		Check the skill	need a skill to connect to Alexa. store to see if you need a skill to
Alarms & Timers	é	Clock		use your devic Some devices	e. need a Zigbee hub or an Echo with
🐼 Routines	Î	Dishwasher		a built-in hub	to connect to Alexa. Check your ctions to see if it needs a hub.
Skills & Games	Î	Tumble Dryer			
See More 🗸		Fan			
Settings		Tracker			
Help & Feedback	İ	Washing machine			
	í	Other	-		devices, Alexa may connect additional in your home. You can learn about or delete vice settings.
T • • • •	-	• • 0	ል =		DISCOVER DEVICES
Home Communicate Play Devi	ces More	łome Communicate Play	Devices More		

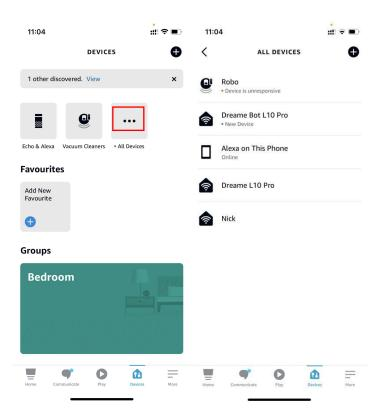
4. Go to devices list and check if the robotic vacuum appears and now you can use your Alexa to start and stop cleaning.

Note: At present, Alexa could only start and stop robot by skill "Dreamehome".

Supported voice command: "Alexa, turn on <device name>"

"Alexa, turn off <device name>"

dreame



Troubleshooting

1. Which skill to choose, "Dreame" or "Dreamehome"?

A: "Dreame" is the skill for Mi Home app and "Dreamehome" is the skill for Dreamehome app.

2. When linking to the account, why the login page cannot be displayed or a message is displayed to indicate that the login failed?

A: a. Make sure your device is in good Wi-Fi coverage.

b. If your device is in good Wi-Fi coverage, please try again.

3. Why can't Alexa find my devices after linking to the account?

A: a. Make sure you select the skill that corresponds to the app you are currently using.

-If you are using Mi Home, please select the "Dreame" skill.

-If you are using Dreamehome, please select "Dreamehome" skill.

- b. Make sure your Mi Home or "Dreamehome" is connected to your device.
- c. Make sure your device is currently online.

dreame

4. Why does the robot not perform the cleaning task after the voice command is delivered?

A: a. Make sure your robot is currently online.

b. Make sure your robot works normally.

c. Make sure your robot is not in the firmware upgrading process (Otherwise, please try again after completing the firmware upgrade).

d. Make sure that the commands you delivered are currently supported by the robot, see "Which voice commands are currently supported for Alexa?" for details.

5. Which voice commands are currently supported for Alexa?

A: Alexa supports only the start and end commands currently , examples of which are as follows:

a. " Alexa, turn on <device name>"

b. " Alexa, turn off <device name>"

6. Why can't I change the account linked to Alexa?

A: Please clear the cache of Alexa or re-install Alexa App.