

COMMERCIAL-GRADE

Center-Basket Troffer | PRO+ Premium

1x4 | 2x2 | 2x4





Applications









Office Spaces

Schools

Commercial Spaces

General Lighting

Product Overview

The LPVT Luxmark-series is the perfect solution for all your office lighting needs. With its modern architectural grade design, integrated switches, and seamless light distribution, the Luxmark is sure to impress.

Backed by a 7-year warranty and tested to meet the highest standards of quality, the Luxmark is engineered for easy installation and maintenance. It comes with all the necessary hardware and instructions, and it can be installed in minutes.

The Luxmark has been tested by independent laboratories in accordance to IESNA LM79 and LM80. LED color temperature is warranted to shift no more than 180K over the standard warranty period. Furthermore, the range of Correlated Color Temperature follows the guidelines of the American National Standard for Specifications for the Chromaticity of Solid State Lighting (SSL) Products, ANSI C78.377-2017.

Product Warranty*



7-Year Warranty



75,000 Hrs

* Standard warranty. Extended warranty available.

Main Features

- Polycarbonate Frame For Durability And Safety
- Steel Housing With Heat-Resistant Frosted Lens For Long-Lasting Performance In Demanding Environments.
- Choose From 4-Way Selectable Wattages And 0-10V Dimmability To Create The Perfect Lighting Atmosphere For Any Space.
- Available In 4-Way Selectable CCT Through Driver-Based Dip-Switches To Match Lighting To The Space.
- Easy Installation With Standard Lay-In Or Surface Mount Options.
- Architectural Design Is Suitable For Any Office Or Commercial Spaces.
- Microchi p Programmed Light-Engine For Consistent Color Temperature.
- High-Density LED Chips For Uniform Light Output.
- Backed By A 7-Year,75,000 Hour Warranty.
- ETL Damp Location Listed For Use In Damp Locations.
- DLC Premium Listed.





Project Details


Project Name:

Fixture Schedule:

Project Number:

Notes:

Highlights



Key Specifications

- Frame: Polycarbonate
- Housing: Cold-Rolled Steel
- Dimming Status: Continuous Dimming <10%
- Operating Temp: $32^{\circ}F 104^{\circ}F$
- IP: IP20 Indoor Damp Location
- Input Voltage: 120-277V
- **PF**: > 0.9 Non-Flicker
- Efficacy: 125LM/W
- Dimming: 0-10V
- **THD**: <15%
- CRI:>80

Certifications







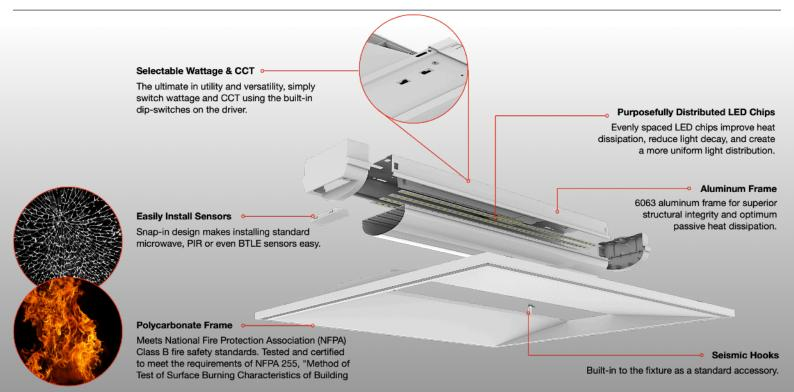




Model Specifications

Model Series	Dimensions	4-WATTselect	4-CCTselect	Max Lumen	LPW
LPVT22	2x2	20W	3000K * 3500K * 4000K * 5000K *	4375lm	125lm/W
LPVT14	1x4	35W 40W 45W 50W 1	3000K ** 3500K ** 4000K ** 5000K **	6250lm	125lm/W
LPVT24	2x4	35W 40W 45W 50W 35W 35W	3000K ** 3500K ** 4000K ** 5000K **	6250lm	125lm/W





Ordering Guide

Model Series	Size (FT)	WATTselect [W]	CCTselect (K)				
LPVT Center-Basket Troffer	22 2x2	-2035: 20W / 25W / 30W / 35W	CS CCTselect: 3000K/ 3500K/				
	14 1x4	-3550: 35W / 40W / 45W / 50W	4000K/ 5000K/				
	24 2x4						
Note: Default settings are displayed in GRAY. Spec selections and optional accessories are displayed in RED.							

Ontional Accessories

Please place dashes (-) in correct order.

Optional Accessories								
/EM08 EM08-MT/150	/BLS Bi-Level Sensor /NLC NLC Compliant	/ 325 SDT-HTI,	/325	/F14 1x4 /S14 1x4 /F22 2x2 /S22 2x2 /F24 2x4 /S24 2x4		2 /9	/SUSPN14 1x4 /SUSPN22 2x2 /SUSPN24 2x4	
Ordering number example: Choose your model specifications:								
LPVT22-2035CS/EM08/NLC		LPVT	22	-2035	CS	/EM08	/NLC	

Model Series

WATTselect

CCTselect

(1) EM

(2) Sensor



Sizing & Measurements

Model Series	LPVT14-3550CS	LPVT22-2035CS	LPVT24-3550CS
Width (in)	11.81	23.62	23.62
Length (in)	47.83	23.83	47.83
Depth (in)	2.83	2.83	2.83
Weight (lb)	4.41	3.31	6.61
Sizing (mm)	72	0 0 0 0 0 0 0 0 0 0 0 0 0 0 0 0 0 0 0	72
	1215	605	1215

DLC Model Guide

Product ID	Model No.					Voltage



Versatile Design



Front view



Exploded view



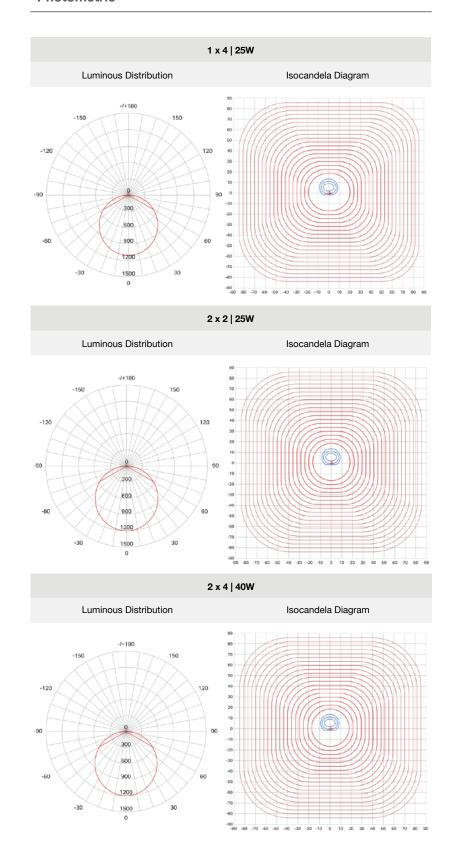
Backside

blueARCH → enABLED



SIG-qualified Bluetooth Mesh lighting control solution. Technology by SILVAIR.

Photometric





Compatible Accessories

Category		Mode	I No.		Sub-Assembly & Com	patible Controllers
480V Stepdown Transformer	Comment of the Commen	SDT-HTI/325				
EM Driver		EM08-MT/150				
Mount / Flange Kit		plano-M/F14	plano-M/F22	plano-M/F24		
Mount / Surface Kit		plano-M/S14	plano-M/S22	plano-M/S24		
Mount / Suspension Kit	M de la	SUSPN14	SUSPN22	SUSPN24		
Sensor / NLC Compliant		MSM-HTI/08/NLC			blue(A)RCH [™] Controls Technology by SILVAIR	(A)
Sensor / Bi-Level Sensor		MSM-HTI/08/BLS			RM-HT/05S Controller	