

TECHNICAL INFORMATION

Technical Information

DESCRIPTION Sofa for outdoor use.

STRUCTURE

Powder coated stainless steel.

Polyester or acrylic (cord Ø 7 mm).

SEAT SUPPORT

Elastic belts fixed to the structure.

CUSHIONS Standard or hydro draining.

WEIGHT

Structure Cushions (seat + back)

STORAGE COVER Available.

DIMENSION

L 182 × P 94 × H 79 cm

H seat 38 cm

W 71" 3/4 × D 37" 1/8 × H 31" 1/8 H seat 15"




Materials

METAL


Milk Rust Smoke

CORD














RECYCLED CORD













31 kg 17,5 kg

TECHNICAL INFORMATION

DESCRIPTION Sofa for outdoor use.

STRUCTURE

Powder coated stainless steel.

CORDS

Polyester or acrylic (cord Ø 7 mm).

SEAT SUPPORT

Elastic belts fixed to the structure.

CUSHIONS

Standard or hydro draining.

WEIGHT

Structure Cushions (seat + back)

STORAGE COVER

Available.

DIMENSION

 $L236 \times P94 \times H79 \text{ cm}$ H seat 38 cm

W 93" × D 37" 1/8 × H 31" 1/8 H seat 15"



Materials

METAL


Milk Rust Smoke


CORD













RECYCLED CORD













TECHNICAL INFORMATION

DESCRIPTION Sofa for outdoor use.

STRUCTURE

Powder coated stainless steel.

BACKREST Batyline.

SEAT SUPPORT

Elastic belts fixed to the structure.

CUSHIONS Standard or hydro draining.

WEIGHT

Structure 25 k Cushions (seat + back) 13 kg

STORAGE COVER Available.

DIMENSION

L 182 × P 94 × H 79 cm H seat 38 cm

W 71" $\frac{3}{4}$ × D 37" $\frac{1}{8}$ × H 31" $\frac{1}{8}$ H seat 15"




Materials METAL





Grey











Sky



31 kg 17,5 kg

TECHNICAL INFORMATION

DESCRIPTION Sofa for outdoor use.

STRUCTURE

Powder coated stainless steel.

BACKREST Batyline.

SEAT SUPPORT

Elastic belts fixed to the structure.

CUSHIONS Standard or hydro draining.

WEIGHT

Structure Cushions (seat + back)

STORAGE COVER

Available.

DIMENSION


 $L236 \times P94 \times H79 \text{ cm}$ H seat 38 cm

W 93" × D 37" 1/8 × H 31" 1/8 H seat 15"



Materials METAL







Sand


BATYLINE













TECHNICAL INFORMATION

DESCRIPTION Sofa for outdoor use.

STRUCTURE

Powder coated stainless steel.

BACKREST

Polyester padded belt.

SEAT SUPPORT

Elastic belts fixed to the structure.

CUSHIONS

Standard or hydro draining.

WEIGHT

Structure 25 kg Cushions (seat + back) 13 kg

STORAGE COVER

Available.

DIMENSION

L 182 × P 94 × H 79 cm H seat 38 cm

W 71" $\frac{3}{4}$ × D 37" $\frac{1}{8}$ × H 31" $\frac{1}{8}$ H seat 15"



Materials

METAL



Milk



PADDED BELT



Grey sand



Grey blue





Clay



31 kg 17,5 kg

TECHNICAL INFORMATION

Technical Information

DESCRIPTION Sofa for outdoor use.

STRUCTURE

Powder coated stainless steel.

BACKREST

Polyester padded belt.

SEAT SUPPORT

Elastic belts fixed to the structure.

CUSHIONS

Standard or hydro draining.

WEIGHT

Structure Cushions (seat + back)

STORAGE COVER

Available.

DIMENSION

 $L236 \times P94 \times H79 \text{ cm}$ H seat 38 cm

W 93" × D 37" 1/8 × H 31" 1/8 H seat 15"



Materials

METAL

Milk Smoke



PADDED BELT



Grey sand



Grey blue Stone





Clay