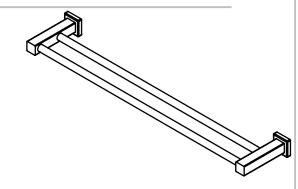


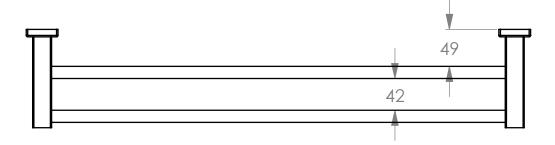
## BATHROOM BUTLER® 8500 Series DOUBLE RAIL -650mm


Finish: Ver 1.0

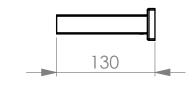
**POLISHED** GRADE 304 Stainless Steel **8582POLS** 

**BRUSHED** GRADE 304 Stainless Steel **8582BRSH** 









Dimensions given are in millimeters.
Bathroon Butler® reserves the right to alter and/or remove designs from time to time without prior notice.
This drawing is to be used for reference purposes only. E &O.E.

1300 133 320 / sales@bathe.net.au www.bathe.net.au



BATHROOM BUTLER®
BATHROOM ACCESSORIES