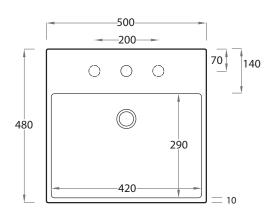
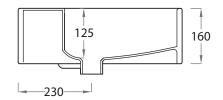


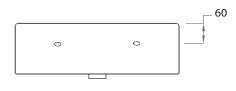


Quadro 50 Bench Basin Product Code: AC6100/A (NTH), AC6101/A (1TH)

The Quadro 50 Wall Basin has a slimline rim with a sturdy tap landing making this basin both functional and stylish.







240 —

Installation Note: It is recommended that the basin be installed using a flexible sealant, epoxy type glues must not be used. To do so may void product warranty.

Specifications

Colour / Finish	—	White / Gloss
Material		Ceramic
Bowl Capacity		10L to Overflow
Tap Holes	—	NTH and 1TH
Overflow:	—	Integral
Waste Outlet	—	32mm overflow plug and waste to be ordered
		separately
WxDxH	—	500 x 480 x 160mm
Warranty	—	10 years
Installation	_	This basin is not glazed at the rear, therefore, it is recommended that it be installed directly against

the wall behind.



Note: All dimensions are in millimetres and are subject to normal manufacturing variations. Parisi Bathware Pty Ltd reserves the right to vary specifications at any time without notice. March 2017