SPS8 Gas Multi-Use Surface Preparator

Parts Manual





| | INDEX | | | | | |
|-------|--|--|--|--|--|--|
| Page | Contents | | | | | |
| 2 | Index | | | | | |
| 3 | Machine Safety and Warning Labels | | | | | |
| 4-5 | Bearing & Drive System Assembly | | | | | |
| 6-7 | Front Assembly | | | | | |
| 8-9 | Handle Assembly (old style) | | | | | |
| 10-11 | Handle Assembly (new style) | | | | | |
| 12-13 | Engine & Pulley Assembly | | | | | |
| 14 | Water Controls Assembly | | | | | |
| 15 | Center Stand Brake Assembly | | | | | |
| 16-17 | Maintenance Log - Warranty Claims | | | | | |
| 18 | Limited Equipment Warranty | | | | | |
| 19 | Pro-Operation Inspection - Warranty Activation | | | | | |

MACHINE SAFETY AND WARNING LABELS

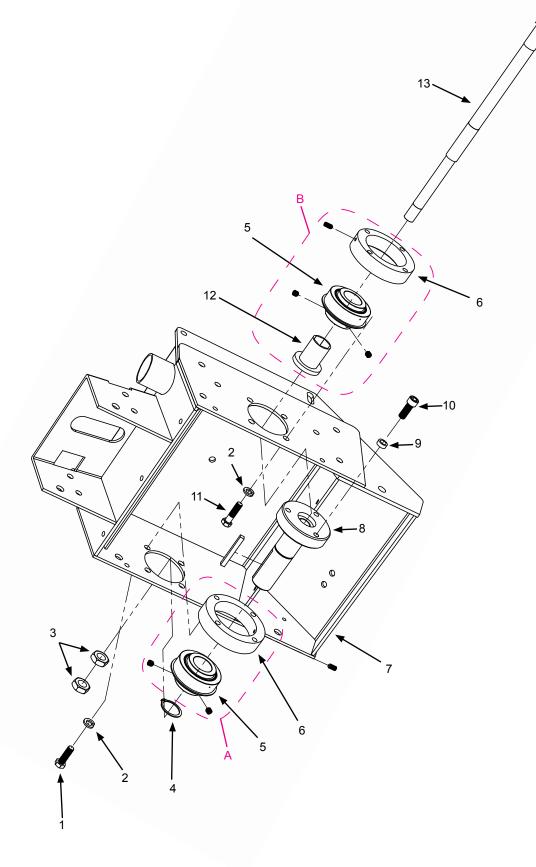






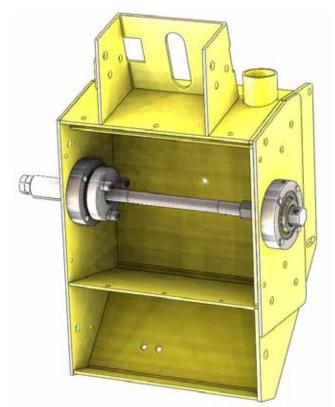


BEARING & DRIVE SYSTEM ASSEMBLY





BEARING & DRIVE SYSTEM ASSEMBLY



| Item | P/N | Qty | Description | | | |
|------|-------------------|-----|---|--|--|--|
| 1 | HX-CS.375-24x1.25 | 4 | 3/8-24x1.25" Hex Cap Screw | | | |
| 2 | SLW.375 | 8 | 3/8" Lock Washer | | | |
| 3 | LHJN.625-11 | 2 | 5/8-11 Left Hand Jam Nut | | | |
| 4 | 10873 | 1 | C-clip | | | |
| 5 | 65030-SM | 2 | Bearing | | | |
| 6 | 65031 | 2 | Bearing Retainer | | | |
| 7 | 1065001 | 1 | Main Frame SPS | | | |
| 8 | 65038A | 1 | Shaft Driver (Includes Spacers & Cap Screws | | | |
| 9 | 10113 | 3 | Spacer for Shaft Driver | | | |
| 10 | SHCS.375-24x1 | 3 | 3/8-24x1" Socket Head Cap Screw | | | |
| 11 | HX-CS.375-24x1.5 | 4 | 3/8-24x1.5" Hex Cap Screw | | | |
| 12 | 65033 | 1 | Hex Bushing | | | |
| 13 | 65037 | 1 | Drive Shaft | | | |

MAINTENANCE FREE BEARING ASSEMBLIES

| Item | P/N | Qty | Description |
|------|-----------|-----|-------------------------|
| А | 65031A-SM | 1 | Pulley Side Assembly |
| В | 65033A-SM | 1 | Sideplate Side Assembly |

SPS8D.WPK.H - SPS8 BASIC WEAR PARTS KIT:

Includes a set of 2 SM bearing assemblies in retainers, a wide drive belt, and air filter replacement.

GREASED BEARING ASSEMBLIES

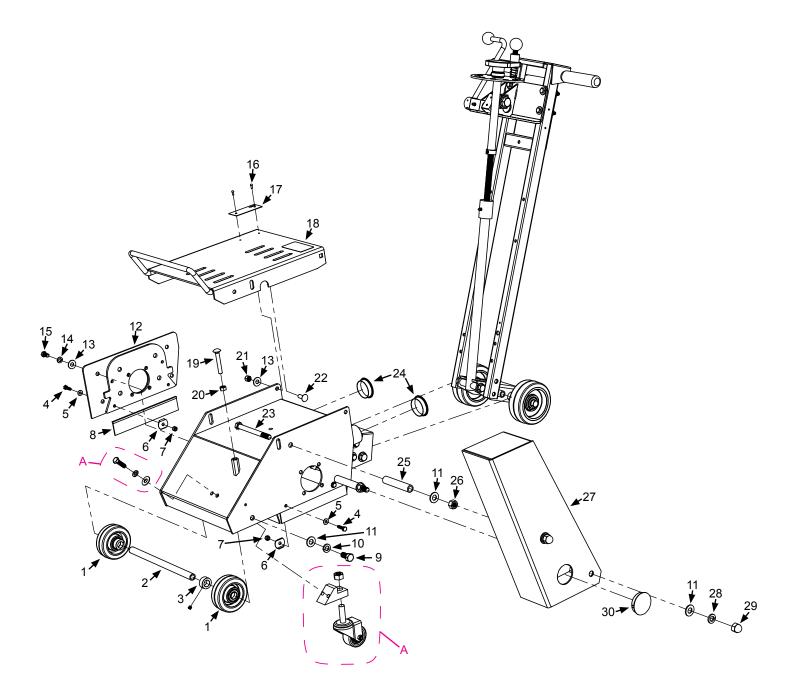
| Item | P/N | Qty | Description | |
|------|--------|-----|-------------------------|--|
| А | 65031A | 1 | Pulley Side Assembly | |
| В | 65033A | 1 | Sideplate Side Assembly | |

SPS8.WPK.H - SPS8 BASIC WEAR PARTS KIT: Includes a set of 2 bearing assemblies in retainers, a set of 2 drive belts, and air filter replacement.

VERSION 12/2017



FRONT ASSEMBLY



SPS8.WPKA - SPS8 ESSENTIAL WEAR PARTS KIT: Includes a set of 4 wheels, dust skirt with guards, vacuum cap, a set of handle grips, a hex drive shaft, a set of 2 left handed jam nuts, and a set of 3 cap screws for shaft driver (65028)

FRONT ASSEMBLY



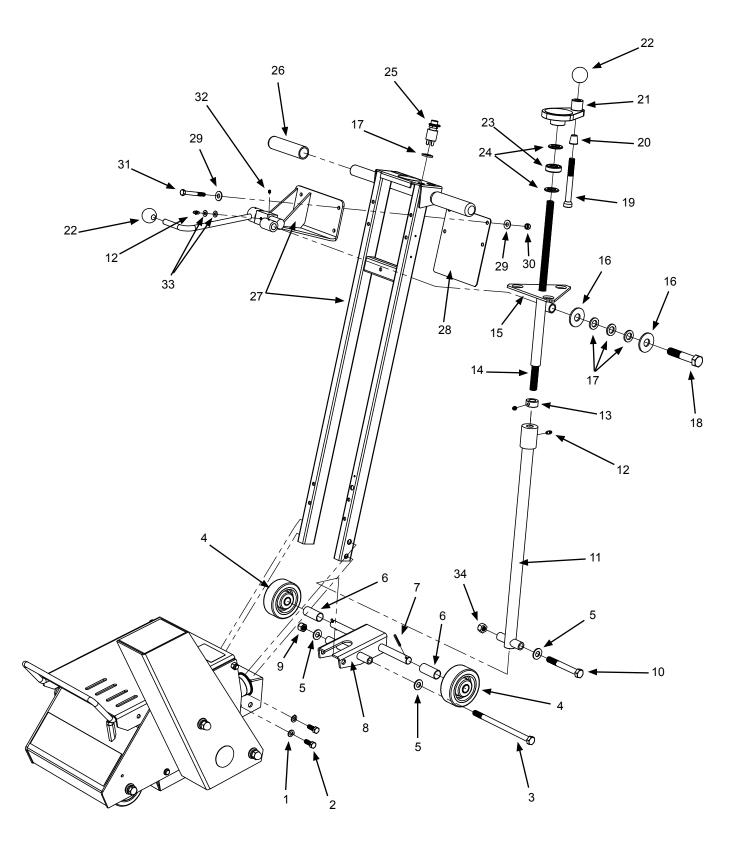


| Item | P/N | Qty | Description |
|------|------------------|-----|-----------------------------|
| 1 | 52001 | 2 | Front wheel (with bearings) |
| 2 | 65014 | 1 | Axle Shaft |
| 3 | 10428 | 2 | Locking Collar |
| 4 | HX-CS.25-20x1 | 10 | 1/4-20x1" Hex Cap Screw |
| 5 | FLW.25 | 10 | 1/4" Flat Washer |
| 6 | FNW.25-1.0 | 10 | 1/4" Fender Washer |
| 7 | NHN.25-20 | 10 | 1/4-20 Nylock Nut |
| 8 | 65036.A | 1 | Brush Strip (Set of 4) |
| 9 | HX-CS.50-20x1 | 2 | 1/2-20x1" Hex Cap Screw |
| 10 | SLW.50 | 2 | 1/2" Lock Washer |
| 11 | FLW.50 | 6 | 1/2" Flat Washer |
| 12 | 1065010 | 1 | Sideplate |
| 13 | FLW.375 | 8 | 3/8" Flat Washer |
| 14 | SLW.375 | 4 | 3/8" Lock Washer |
| 15 | HX-CS.375-24x.75 | 4 | 3/8-24x3/4" Hex Cap Screw |

| Item | P/N | Qty | Description | | |
|------|---------------|-----|---------------------------------|--|--|
| 16 | 10129 | 2 | Drive Screw | | |
| 17 | 80001 | 1 | Serial Plate | | |
| 18 | 65002 | 1 | Engine Mount | | |
| 19 | CB.375-16x3 | 1 | 3/8-16x3" Carriage Bolt | | |
| 20 | HN.375-16 | 1 | 3/8-16 Hex Nut | | |
| 21 | NHN.375-16 | 4 | 3/8-16 Nylock Nut | | |
| 22 | CB.375-16x1 | 4 | 3/8-16x1" Carriage Bolt | | |
| 23 | HX-CS.50-13x5 | 2 | 1/2-13x5" Hex Cap Screw | | |
| 24 | 65021 | 2 | Cap Plug | | |
| 25 | 65016 | 2 | Spacer | | |
| 26 | HN.50-13 | 2 | 1/2-13 Hex Nut | | |
| 27 | 65003 | 1 | Belt Guard | | |
| 28 | SLW.50 | 2 | 1/2" Lock Washer | | |
| 29 | AHN.50-13 | 2 | 1/2-13 Acorn Nut | | |
| 30 | 65022 | 1 | Hole plug | | |
| Α | 52004A | 1 | OPTIONAL- Front Caster Assembly | | |



HANDLE ASSEMBLY



HANDLE ASSEMBLY





| Item | P/N | Qty | Description |
|------|----------------|-----|-------------------------|
| 1 | SLW.375 | 4 | Lock Washer |
| 2 | HX-CS.375-16x1 | 4 | 3/8-16x1" Hex Cap Screw |
| 3 | HX-CS.50-13x8 | 1 | 1/2-13x8" Hex Cap Screw |
| 4 | 52001 | 2 | Wheel |
| 5 | FLW.50 | 3 | 1/2" Flat Washer |
| 6 | 65005 | 2 | Wheel Spacer |
| 7 | 110360 | 2 | Cotter Pin |
| 8 | 65004 | 1 | Rear Fork |
| 9 | NHN.50-13 | 1 | 1/2-13 Nylock Nut |
| 10 | HX-CS.50-20x4 | 1 | 1/2-20x4" Hex Cap Screw |
| 11 | 65006 | 1 | Lower Linkage |
| 12 | 10808 | 2 | Grease Fitting |
| 13 | 110096 | 1 | Locking Collar |
| 14 | 168041-2 | 1 | Threaded Rod |
| 15 | 65007 | 1 | Upper Linkage |
| 16 | FLW.625 | 2 | 5/8" Flat Washer |
| 17 | 179035 | 3 | Rubber Bushing |

| Item | P/N | Qty | Description | |
|------|------------------|-----|---------------------------------|--|
| 18 | 110359 | 1 | 5/8-11x3.25" Hex Cap Screw | |
| 19 | SHCS.50-13x4 | 1 | 1/2-13x4" Socket Head Cap Screw | |
| 20 | 150550 | 1 | Brass Sleeve | |
| 21 | 65019 | 1 | Handwheel | |
| 22 | 14023 | 2 | Ball Knob | |
| 23 | 85005 | 1 | Thrust Bearing | |
| 24 | 10073 | 2 | Structural Washer | |
| 25 | 1050010 | 1 | Kill Switch | |
| 26 | 10608 | 2 | Hand Grip | |
| 27 | 65009 | 1 | Handlebar with Cam Lever | |
| 28 | 65009.25.1 | 1 | Handlebar Back Plate | |
| 29 | FLW.312 | 8 | Flat Washer | |
| 30 | NHN.312-18 | 4 | Nylock Nut | |
| 31 | HX-CS.312-18x2.5 | 4 | 5/16-18x2.5" Hex Cap Screw | |
| 32 | SHSS10-32x.25 | 1 | #10-32x1/4" Set Screw | |
| 33 | FLW10 | 2 | #10 Flat Washer | |
| 34 | NHN.50-20 | 1 | 1/2-20 Nylock Nut | |

VERSION 12/2017

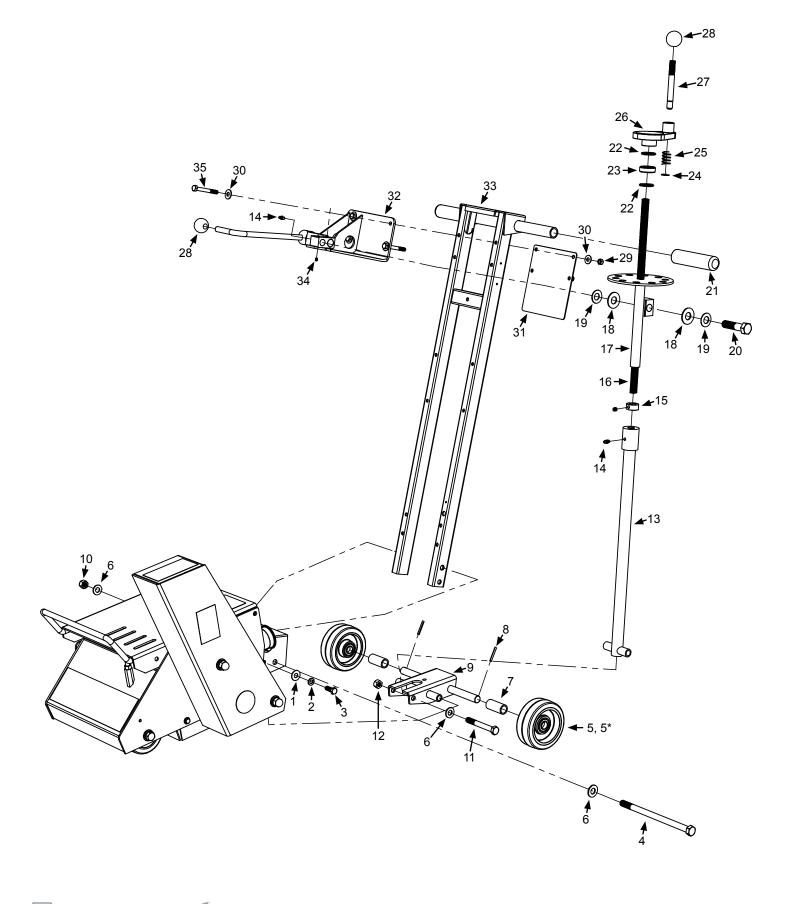
SMITH Manufacturing

1-954-941-9744 www.SmithMfg.com



10

HANDLE ASSEMBLY



HANDLE ASSEMBLY



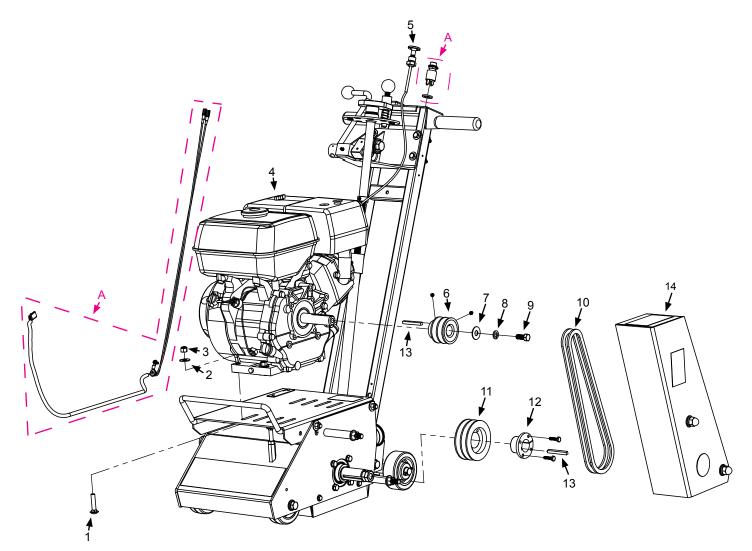


| Item | P/N | Qty | Description | Item | P/N | Qty | Description |
|------|----------------|-----|--------------------------------------|------|------------------|-----|----------------------------|
| 1 | FLW.375 | 4 | 3/8" Flat Washer | 18 | 1065041 | 2 | Bronze Washer |
| 2 | SLW.375 | 4 | 3/8" Lock Washer | 19 | 1065040 | 2 | Belleville Washer |
| 3 | HX-CS.375-16x1 | 4 | 3/8-16x1" Hex Cap Screw | 20 | HX-CS.625-11x2.5 | 1 | 5/8-11x2.5" Hex Cap Screw |
| 4 | HX-CS.50-13x8 | 1 | 1/2-13x8" Hex Cap Screw | 21 | 10608 | 2 | Foam Grip |
| 5 | 52001 | 2 | Wheel | 22 | 10073 | 2 | Structural Washer |
| 5* | 52002 | 2 | OPTIONAL 5" Wheel for CF2128 cutters | 23 | 85005 | 1 | Thrust Bearing |
| 6 | FLW.50 | 3 | 1/2" Flat Washer | 24 | V.SC30M179 | 1 | E-Clip |
| 7 | 65005 | 2 | Wheel Spacer | 25 | V.SC30M185 | 1 | Spring |
| 8 | 110360 | 2 | Cotter Pin | 26 | 65019 | 1 | Handwheel |
| 9 | 65004-1 | 1 | Rear Fork | 27 | 110346.A | 1 | Locator Pin |
| 10 | NHN.50-13 | 1 | 1/2-13 Nylock Nut | 28 | 14023 | 2 | Ball Knob |
| 11 | HX-CS.50-20x4 | 1 | 1/2-20x4" Hex Cap Screw | 29 | NHN.312-18 | 4 | 5/16-18 Nylock Nut |
| 12 | NHN.50-20 | 1 | 1/2-20 Nylock Nut | 30 | FLW.312 | 8 | 5/16" Flat Washer |
| 13 | 1065006 | 1 | Lower Linkage | 31 | 65009.25.1 | 1 | Handlebar Back Plate |
| 14 | 10808 | 2 | Grease Fitting | 32 | 65009.25.E | 1 | Cam Lever Assembly |
| 15 | 110096 | 1 | Locking Collar | 33 | 65009.1 | 1 | Handlebar |
| 16 | 168041-2 | 1 | Threaded Rod | 34 | SHSS10-32x.25 | 1 | #10-32x1/4" Set Screw |
| 17 | 1065007.E | 1 | Upper Linkage | 35 | HX-CS.312-18x2.5 | 4 | 5/16-18x2.5" Hex Cap Screw |
| | | | | 36 | 65019.1 | 1 | 1/8" x 1.25" Roll Pin |





ENGINE & PULLEY ASSEMBLY

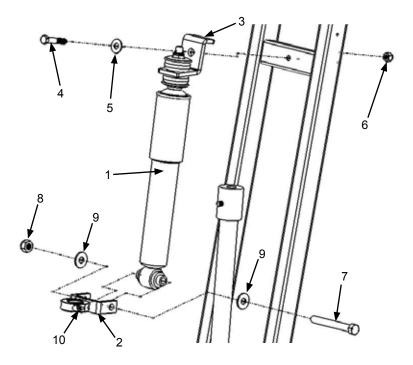


| Item | P/N | Qty | Description | | |
|------|----------------|-----|----------------------------|--|--|
| 1 | CB.375-16x1.75 | 4 | 3/8-16x1.75" Carriage Bolt | | |
| 2 | FLW.375 | 4 | 3/8" Flat Washer | | |
| 3 | NHN.375-16 | 4 | 3/8-16 Nylock Nut | | |
| 4 | RS-E-15027 | 1 | 9HP Honda Motor | | |
| 5 | 1036110 | 1 | Throttle Cable Assembly | | |
| 6 | 10553 | 1 | Engine Pulley | | |
| 7 | FNW.437-1.25 | 1 | 7/16" Fender Washer | | |
| 8 | SLW.437 | 1 | 7/16" Lock Washer | | |
| 9 | HX-CS.437-20x1 | 1 | 7/16-20x1" Hex Cap Screw | | |
| 10 | 81007 | 2 | Drive Belt | | |
| 11 | 65018 | 1 | Drive Pulley | | |
| 12 | 10505 | 1 | Bushing for Drive Pulley | | |
| 13 | 10307 | 2 | Кеу | | |
| 14 | 65003 | 1 | Belt Guard | | |
| А | 1065011A | 1 | Kill Switch Connector Kit | | |

12

DAMPER KIT (SPS.DLX.ACC) STANDARD ON NEW UNITS





| Item | P/N | Qty | Description |
|------|-------------------|-------------------------------|---------------------------------|
| 1 | 168090 | 1 | Shock Absorber |
| 2 | SPS.SHCKATCH.A | 1 | Lower Attachment Link |
| 3 | 1065056 | 1 | Upper Attachment Link |
| 4 | HX-CS.312-18x1.75 | 1 5/16-18x1.75" Hex Cap Screw | |
| 5 | FLW.312 | 1 | 5/16" Flat Washer |
| 6 | NHN.312-18 | 1 | 5/16-18 Nylock Nut |
| 7 | HX-CS.375-16x3.5 | 1 | 3/8-16x3.5" Hex Cap Screw |
| 8 | NHN.375-16 | 1 | 3/8-16 Nylock Nut |
| 9 | FLW.375 | 2 3/8" Flat Washer | |
| 10 | SHCS.25-28x1 | 2 | 1/4-28x1" Socket Head Cap Screw |

VERSION 12/2017

13



WATER CONTROLS ASSEMBLY (OPTIONAL)

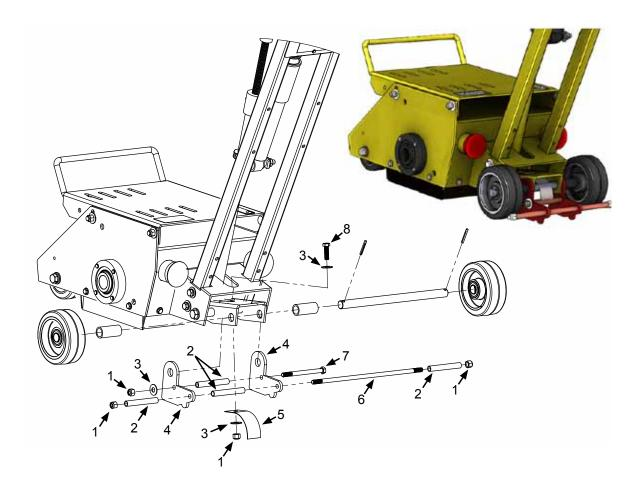


| Item | P/N | Qty | Description |
|------|-----------------|-----|---------------------------|
| 1 | NHN.25-20 | 1 | 1/4-20 Nylock Nut |
| 2 | FLW.25 | 2 | 1/4" Flat Washer |
| 3 | HX-CS.25-20x2.5 | 1 | 1/4-20x2.5" Hex Cap Screw |
| 4 | WT65084 | 1 | Garden Hose Connect |
| 5 | WT65083 | 1 | Ball Valve |

| Item | P/N | Qty | Description | |
|------|---------|-----|------------------|--|
| 6 | WT65082 | 1 | Hose Fitting | |
| 7 | WT65085 | 1 | Mounting Bracket | |
| 8 | WT65088 | 2 | Hose Clamp | |
| 9 | WT65089 | 1 | Clear PVC Hose | |
| 10 | WT65081 | 1 | Elbow Fitting | |



CENTER STAND BRAKE ASSEMBLY (OPTIONAL)



| Item | P/N | Qty | Description | |
|------|-------------------|-----|---------------------------|--|
| 1 | NHN.375-16 | 4 | 3/8-16 Nylock Nut | |
| 2 | SPS.CSB.2 | 4 | Cross Tube | |
| 3 | FLW.375 | 3 | 3/8" Flat Washer | |
| 4 | SPS.CSB.1 | 2 | Kick Stand Plate | |
| 5 | SPS.CSB.3 | 1 | Spring Lift Plate | |
| 6 | SPS.CSB.4 | 1 | Threaded Rod | |
| 7 | HX-CS.375-16x4.5 | 1 | 3/8-16x4.5" Hex Cap Screw | |
| 8 | HX-CS.375-16x1.25 | 1 | 3/8-16x1" Hex Cap Screw | |

15



MAINTENANCE LOG

| |
|------|
| |
| |
| |
| |
| |



17

MAINTENANCE LOG

| | |
|------|--|
| | |
| | |
| | |
| | |
| | |
| | |
| | |
| | |
| | |
| | |
| | |
| | |
| | |
| | |
| | |
| | |
| | |
| | |
| | |

WARRANTY CLAIMS

The manufacturer reserves the right to change or improve the machine design without assuming any obligation to update any products previously manufactured before this manual. It is the customer's responsibility to complete the warranty card and mail it to the seller within 10 days from the date of purchase. If a failure occurs during the warranty period, the customer must contact the seller to determine the appropriate action. Any and all transportation charges are to be borne by the purchaser.

VERSION 12/2017



Limited Equipment Warranty

All statements, technical information and recommendations contained in SMITH's literature are based on tests believed to be reliable, but the accuracy or completeness thereof is not guaranteed and the following is made in lieu of all warranties, expressed or implied. SMITH warrants all equipment or part referenced in this document which is manufactured by SMITH and bearing its name to be free from defects in material and workmanship on the date of sale to the original purchaser under normal use and maintenance as herein provided. This warranty does not apply to components manufactured by others such as, but not limited to, bearings and engines; such components that may or may not have their own warranties.

With the exception of any special, extended, or limited warranty published by SMITH, SMITH will, for a period of three months (90 days) from the date of sale or up to five hundred (500) hours of use by buyer, whichever shall occur first; repair or replace any part of the equipment determined by SMITH to be defective. This warranty applies only when the equipment or part is installed, operated and maintained in accordance with SMITH's written recommendations.

SMITH's sole obligation for any breach of warranty or breach of contract for defects, deliberate or accidental omissions, shall be limited to repairing, replacing or allowing credit for, at SMITH's option, any part which, under normal and proper use and maintenance, proves defective in material or workmanship within warranty period, provided, however, that notice of any such defect or omission and satisfactory proof thereof is promptly given by buyer to SMITH, and thereafter, such defective part is returned to SMITH with transportation charges prepaid, and SMITH's examination proves such part to have been defective. This warranty does not obligate SMITH to bear any transportation charges or personnel time in connection with the replacement or repair of defective parts. This warranty does not obligate SMITH to bear any expense for travel time or of personnel in connection with any service calls. SMITH will not, in any event, be liable to the user for any consequential damages arising out of this sale for the loss of use, lost profits or revenue, interest, lost goodwill or work stoppage. SMITH shall not be liable for any injury, loss or damage, direct or consequential, arising out of the use or the inability to use the product or for environmental claims. It being understood that SMITH has no means of controlling the products final use; therefore, it shall be buyer's responsibility to determine suitability of product for intended use and buyer assumes all risks and liabilities whatsoever, in connection therewith. In no event shall SMITH be liable for consequential or special damages. Used products are sold on an "as is" basis, and there is no implied warranty of merchantability or or of fitness for a particular purpose, unless made in writing by an officer at SMITH's office.

This warranty does not cover, and SMITH shall not be liable for general wear and tear, or any malfunction, damage or wear caused by faulty installation, misapplication, abrasion, corrosion, inadequate or improper maintenance, negligence, accident, tampering, or substitution of non-SMITH component parts. Nor shall SMITH be liable for malfunction, damage or wear caused by the incompatibility of SMITH equipment with structures, accessories, equipment or materials not supplied by SMITH. This warranty does not apply in respect to damages to any product or accessory or attachment thereof caused by overloading or other misuse, neglect or accident, nor does this warranty apply to any product or accessory or attachment thereof, which has been repaired or altered in any way which, in the sole judgment of SMITH, affects the performance, stability or general purpose for which it was manufactured. In the manufacture of buyer's equipment, parts may be omitted or equivalent functioning equipment and components may be substituted for the original specified equipment upon the sole judgment and discretion of SMITH.

This warranty is conditioned upon the prepaid return of the equipment claimed to be defective to an authorized SMITH Reseller for verification of the claimed defect. If the claimed defect is verified, SMITH will repair or replace free of charge any defective parts and return of merchandise back to the customer freight collect. If inspection of the equipment does not disclose any defect in material or workmanship, repairs will be made at a reasonable charge, which charges may include the costs of parts, labor and transportation.

THIS WARRANTY IS EXCLUSIVE AND IS IN LIEU OF ANY OTHER WARRANTIES, EXPRESS OR IMPLIED, INCLUDING BUT NOT LIMITED TO WARRANTY OF MERCHANTABILITY OR WARRANTY OF FITNESS FOR A PARTICULAR PURPOSE.

SMITH's sole obligation and buyer's sole remedy for any breach of warranty shall be as set forth above. The buyer agrees that no other remedy (including, but not limited to, incidental or consequential damages for lost profits, lost sales, injury to person or property, or any other incidental or consequential loss) shall be available. Any action for breach of warranty must be brought within two (2) years of the date of sale.

SMITH MAKES NO WARRANTY, AND DISCLAIMS ALL IMPLIED WARRANTIES OF MERCHANTABILITY AND FITNESS FOR A PARTICULAR PURPOSE, IN CONNECTION WITH ACCESSORIES, EQUIPMENT, MATERIALS OR COMPONENTS SOLD BUT NOT MANUFACTURED BY SMITH.

These items sold, but not manufactured by SMITH (such as electric motors, switches, hose, etc.), are subject to the warranty, if any, of their manufacturer. SMITH will provide purchaser with reasonable assistance in making any claim for breach of these warranties. In no event will SMITH be liable for indirect, incidental, special or consequential damages resulting from SMITH supplying equipment hereunder, or the furnishing, performance, or use of any products or other goods sold hereto, whether due to a breach of contract, breach of warranty, the negligence of SMITH, or otherwise.

ADDITIONAL WARRANTY COVERAGE - SMITH does provide extended warranty and wear warranty for products.

Corrections - typographical or clerical errors contained herein are subject to correction by SMITH.

Assignment - buyer shall not assign or transfer this warranty without SMITH's written consent.

Entire agreement and applicable law - the rights and obligations of SMITH and buyer shall be governed by the laws of the state of Florida, U.S.A. In force on date hereof. The provisions hereof are intended by buyer and SMITH as a final expression of their agreement, and are intended also, as a complete and exclusive statement of all terms apply cable to buyer's order. No waiver, modification, or addition to any of the terms hereof shall be binding on SMITH, unless made in writing by an officer at SMITH's office as stated herein. In the event of conflict between buyer's purchase order and the terms hereof, the latter shall control. If any provisions herein are to any extent invalid or unenforceable, the remainder of the warranty shall not be effected thereby and shall be valid and enforceable to the fullest extent permitted by law.

Legal action - buyer shall be responsible for all costs of collection of outstanding indebtedness, including but not limited to attorney's fees and court costs to seller. Buyer shall reimburse seller for any and all litigation expenses seller incurs as a result of an unsuccessful buyer claim. The jurisdiction and venue of the court for any litigation, state or federal, brought by the buyer and/or seller shall be located in venue determined by seller.

Fair labor standards - seller's products are produced in the United States and in conformity with all applicable provisions of the fair labor standards act of 1938 as amended and any regulations and orders of the United States Department of Labor issued thereunder.

All written and visual data contained in this document reflects the most current product information available at the time of this publication. SMITH reserves the right to make changes at any time without notice.

TO ORDER, contact your SMITH distributor or call 1-800-653-9311 to identify the nearest distributor.

SMITH Manufacturing Co, Inc. 1610 South Dixie Highway Pompano Beach, FL 33060 www.smithmfg.com







PRE-OPERATION INSPECTION - WARRANTY ACTIVATION PRODUCT REGISTRATION

1610 South Dixie Highway - Pompano Beach, FL 33060 • Ph: 954-941-9744 • Fax: 954-545-0348 • Email: info@smithmfg.com • www.SMITHMFG.com

Thank you for purchasing a SMITH. Please complete this form upon receipt of your equipment and prior to use on the job. A pre-operation inspection is required to activate your warranty. *All sections must be completed*. Should you have any questions, please add them to the comments section below. Fax the completed form to (954) 545-0348.

NOTE: All power equipment is warranted directly from the motor/engine manufacturers direct and <u>not</u> from SMITH Manufacturing. Prior to starting your equipment, please find the name of your engine/motor repair center for warranty and service:

- Honda: http://engines.honda.com/dealer-locator/
- Subaru: http://robinamerica.com/dealerusacan.aspx
- Leeson: http://www.leeson.com/leeson/servicecenter.do?invoke=viewServiceCenterLocator
- US Motors: http://www.usmotors.com/Contact-Information.aspx
- Kohler: http://www.kohlerengines.com/contact/contact.htm

IMPORTANT: Gas Engine owners: Never tip engine forward which will lock the recoil pull cord until the fuel and oil returns back into their respective fuel chambers and the carburetor is free before it can be started.





SMITH Manufacturing

1610 South Dixie Highway Pompano Beach, FL 33060

Toll Free: 800.653.9311 Phone: 954.941.9744 Fax: 954.545.0348

Email: info@SmithMfg.com www.SmithMfg.com