30" Industrial Style Induction Range

800 Series - Stainless Steel HIS8055U





HIS8055U Stainless Steel

The 30" 4 element industrial-style induction range delivers power and performance in a commercial-inspired design.

Features & Benefits

Convection Pro combines a third heating element with a back fan for even browning and time savings by using multiple racks at one time.

Frameless, edge-to-edge surface glass cooktop for a sleek, streamlined look.

Dampened hinges softly guide the QuietClose® door shut so the oven door never slams.

Heavy-duty metal knobs have a premium look and feel.

Easy to view, ergonomic tilted display.

Induction cooking is faster and more efficient than gas or electric.

Integrated temperature probe cooks meat to your desired doneness without any guesswork.

General Properties	
Cooking modes	Bake, Convection Bake, Broil, Convection Broil, Convection Roast, Pizza, Proof, Convection Multi- Rack, Sabbath Mode
Cleaning type	Catalytic cleaning
Type of surface	Ceramic Glass
Knob material	Metal
Interior light	1
Kitchen timer	Yes
Oven Performance	
Bake / broil element watts	1,700 / 2,900 W
Convection element watts	2,700 W
Burner Performance	
Total induction elements	
iotal induction elements	4
Power of back left element watts	1,400 W (2,200 w/ boost)
Power of back left	1,400 W
Power of back left element watts Power of front left	1,400 W (2,200 w/ boost) 2,300 W
Power of back left element watts Power of front left element watts Power of front right	1,400 W (2,200 w/ boost) 2,300 W (3,700 w/ boost) 2,300 W
Power of back left element watts Power of front left element watts Power of front right element watts Power of back right	1,400 W (2,200 w/ boost) 2,300 W (3,700 w/ boost) 2,300 W (3,700 w/ boost) 1,850 W
Power of back left element watts Power of front left element watts Power of front right element watts Power of back right element watts	1,400 W (2,200 w/ boost) 2,300 W (3,700 w/ boost) 2,300 W (3,700 w/ boost) 1,850 W
Power of back left element watts Power of front left element watts Power of front right element watts Power of back right element watts Technical Details	1,400 W (2,200 w/ boost) 2,300 W (3,700 w/ boost) 2,300 W (3,700 w/ boost) 1,850 W (3,000 w/ boost)
Power of back left element watts Power of front left element watts Power of front right element watts Power of back right element watts Technical Details Watts	1,400 W (2,200 w/ boost) 2,300 W (3,700 w/ boost) 2,300 W (3,700 w/ boost) 1,850 W (3,000 w/ boost)
Power of back left element watts Power of front left element watts Power of front right element watts Power of back right element watts Technical Details Watts Circuit breaker	1,400 W (2,200 w/ boost) 2,300 W (3,700 w/ boost) 2,300 W (3,700 w/ boost) 1,850 W (3,000 w/ boost) 8,000 W
Power of back left element watts Power of front left element watts Power of front right element watts Power of back right element watts Technical Details Watts Circuit breaker Volts	1,400 W (2,200 w/ boost) 2,300 W (3,700 w/ boost) 2,300 W (3,700 w/ boost) 1,850 W (3,000 w/ boost) 8,000 W 40 A 208V / 240V

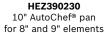
Dimensions & Weight	
Overall appliance dimensions (HxWxD)	36" x 29 15/16" x 24 15/16" (26 1/2" with bull nose)
Required cutout size (HxWxD)	36" x 30" x 25"
Adjustable range height	35 9/16" Min. 36 13/16" Max.
Oven cavity size	3.9 cu. ft.
Overall oven interior dimensions (HxWxD)	17 3/8" x 24 1/3" x 18 3/8"
Usable oven interior dimensions (HxWxD)	17 5/16" x 22 13/16" x 17 1/8"
Net weight	212 lbs

Accessories-Included

Use and care manual, installation guide, temperature probe, 2 standard racks

Accessories-Optional







HEZ9TK30UC 30" Toe Kick Stainless Steel



HEZ9YZ04UCSide Panel Extension Kit
Stainless Steel



HEZ9LLUC Metal Pedestal Feet Stainless Steel



Accessories: To purchase Bosch accessories, cleaners & parts please visit www.bosch-home.com/us/store or call 1-800-944-2904 (Mon to Fri 5 am to 6 pm PST, Sat 6 am to 3 pm PST).

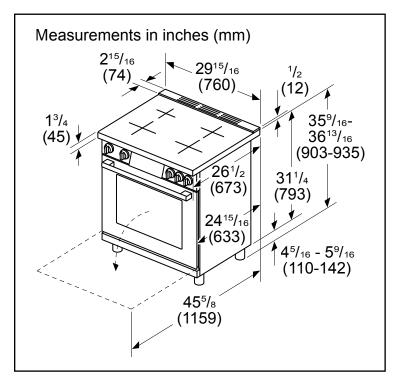
Notes: All height, width and depth dimensions are shown in inches. BSH reserves the absolute and unrestricted right to change product materials and specifications, at any time, without notice. Consult the product's installation instructions for final dimensional data and other details prior to making cutout.

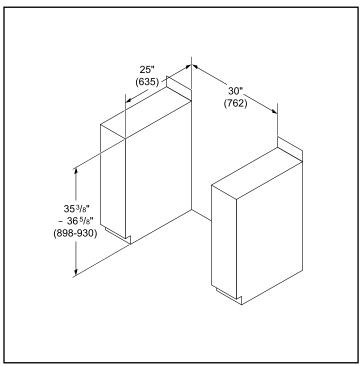
30" Industrial Style Induction Range

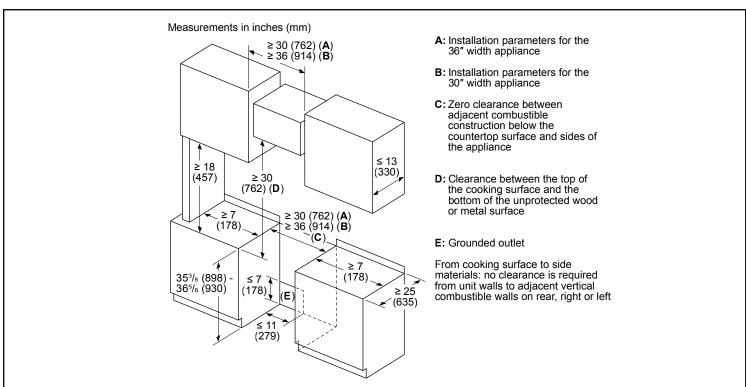
800 Series - Stainless Steel HIS8055U



Installation Details







Accessories: To purchase Bosch accessories, cleaners & parts please visit www.bosch-home.com/us/store or call 1-800-944-2904 (Mon to Fri 5 am to 6 pm PST, Sat 6 am to 3 pm PST).

Notes: All height, width and depth dimensions are shown in inches. BSH reserves the absolute and unrestricted right to change product materials and specifications, at any time, without notice. Consult the product's installation instructions for final dimensional data and other details prior to making cutout.

Warranties: Please see Use & Care manual or Bosch website for statement of limited warranty.