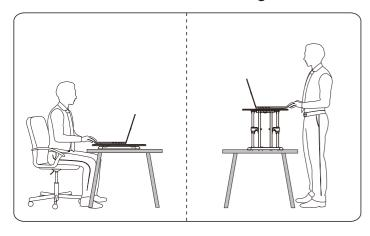
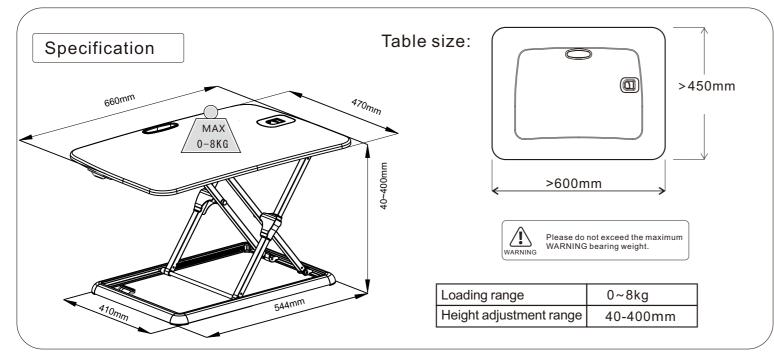
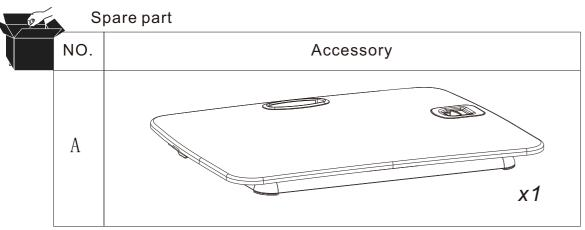
## Item No.: **SPR-211M***x*

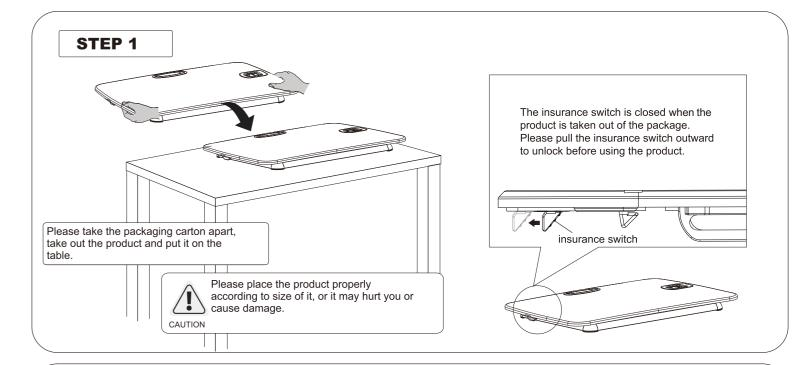
## Installation guide





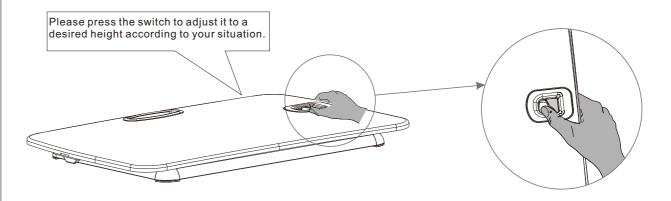




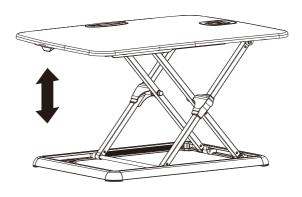




Please do not put hands near the supporting bars, to avoid any hurt while the desk is lifting up WARNING and down.

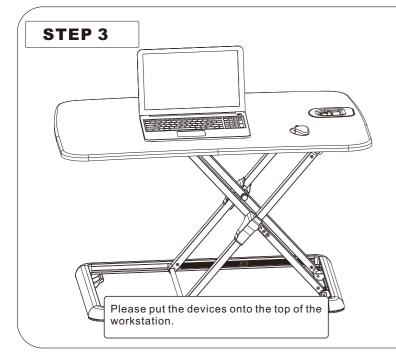


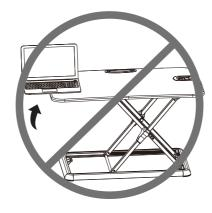
When lifting the workstation, press the switch by your thumb and up the table with holding both sides of table edges, then it will get next height ,locked asthmatically when you hearing the voice. When lowering the workstation, press the switch by your thumb and the loading will let it lower from current height, locked it automatically when hearing the voice.





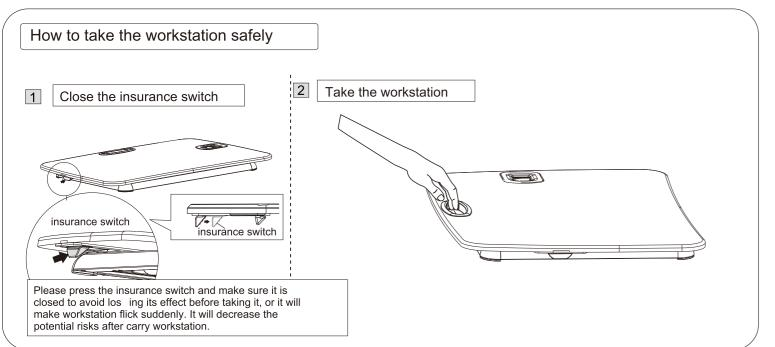








Please make sure all installed equipments are on the table, and not exceed the edge, or it may CAUTION hurt you or cause damage.



## **⚠ WARNING**

## Hands Pinching

Do not place your hand near the strut. Strut's angle will change during the desktop lifts and it may hurt you.







Please make sure all installed equipments are on the table, and not sticking out of the edge, or it may harm or cause damage.





Please leave enough length of cable for height adjustment function, or it may hurt you or cause damage.

Produced in ChRL for: DMTrade Mikołaj Tomaszewski Wiśniowa 36; 64-000 Kościan, Poland NIP: PL 6981681757 sklep@dmtrade.pl Tel.: +48 661082052 / +48 785082052