
Melissa & Doug CREATE YOUR OWN TURKEY



DIRECTIONS: Color the parts of the turkey. Cut out each part carefully. Then, use a glue stick or double-sided tape to put the turkey together. Hang it up to decorate!

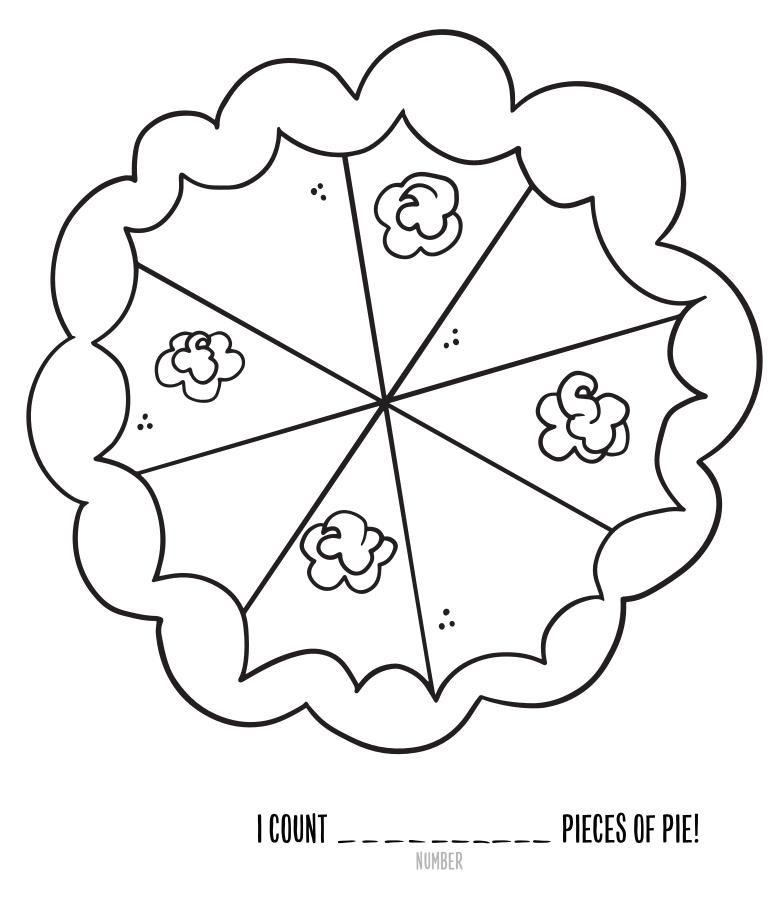




PIECES OF PIE



DIRECTIONS: How many pieces of pie do you count? Write the NUMBER on the line below.



Melissa & Doug WHAT ARE YOU GRATEFUL FOR?

DIRECTIONS: There are so many things to be grateful for!

For more printables:











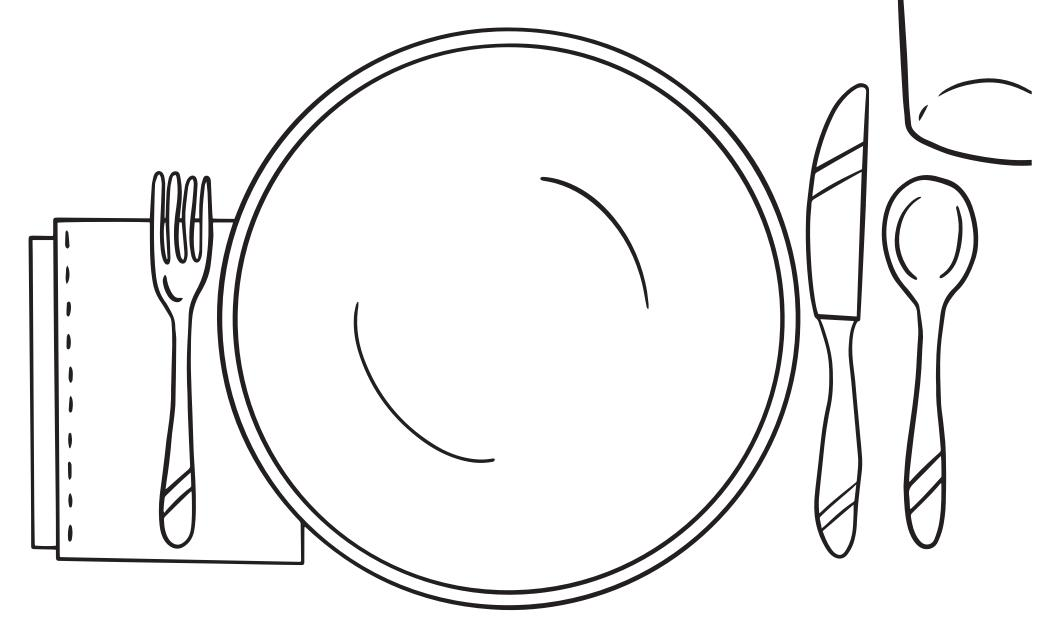
WRITE IN YOUR OWN!



WHAT'S ON YOUR PLATE?



DIRECTIONS: Thanksgiving dinner means yummy food! Draw your favorite Thanksgiving food on the plate.



Melissa & Dougo "I'M GRATEFUL FOR YOU" CARD



DIRECTIONS: Cut out the card on the dotted lines, fold it in half, color it, write on it, and decorate it. Give to someone you're grateful for!

