SINGLE ROOM ENERGY-SAVING VENTILATION TWINFRESH COMFO RA1-50 V.3/COMFO RA1-85 V.3



TWINFRESH COMFO RA1-50 V.3 Power from

4.5 W

Air flow up to

50 m³/h

Sound pressure level from

13 dBA

Power from

4.74 W

Air flow up to

85 m³/h

Sound pressure level from

19 dBA



The TwinFresh Comfo user-friendly ventilator ensures fresh and clean air with a comfort level of humidity in your house.

TWINFRESH COMFO RA1-50 V.3/COMFO RA1-85 V.3



UNIVERSAL

Many units can be connected to one network.



EFFICIENT

The ventilator can operate in a passive supply mode: the air shutters are open providing a natural air flow.

USER-FRIENDLY

The design of the unit allows easy maintenance of the ventilator.



The humidity threshold in the room can be controlled by choosing one of three modes on the remote control.



Night mode
The ventilator switches to the first speed in the dark time of the day.



Easy mounting of the mounting plate by means of magnets.

EASY CONTROL





The TwinFresh Comfo series ventilators are equipped with a remote control.

Operation modes:

Night mode

The integrated light sensor sends a signal to switch the ventilator to low speed mode.

- Speed switching (*) (*)
- Passive air supply

In this mode the shutters are open, but the fan does not operate.

In this mode all ventilators will operate in supply mode irrespective of the maximum air supply setting.


Ventilation

All the ventilators in the network operate in permanent air extract or air supply mode. To ensure balanced ventilation at the stage of installation it is advisable to set one half of the ventilators to air supply mode and the other part of the ventilators to air extract

- Ventilation with heat recovery
- Humidity control mode selection (4) (44) (454) (454) (454) (454)









Maximum ease of installation mount into the wall, plug in and



Normal operation of the unit at temperatures down to -20 °C (-30 °C with a hood for a cold



Connecting a large number of units to the network using control cables.



Automatic blocking off draughts by means of louver shutters when the unit is switched off.



Ventilation of premises with the area of about 40 m² (the area is approximate and depends on the ventilation standards in your country).



High efficiency - up to 90 %.



Built-in humidity sensor for automation of unit operation.



Control via remote control or buttons on the unit casing.



Noise from 13 to 34 dBA.

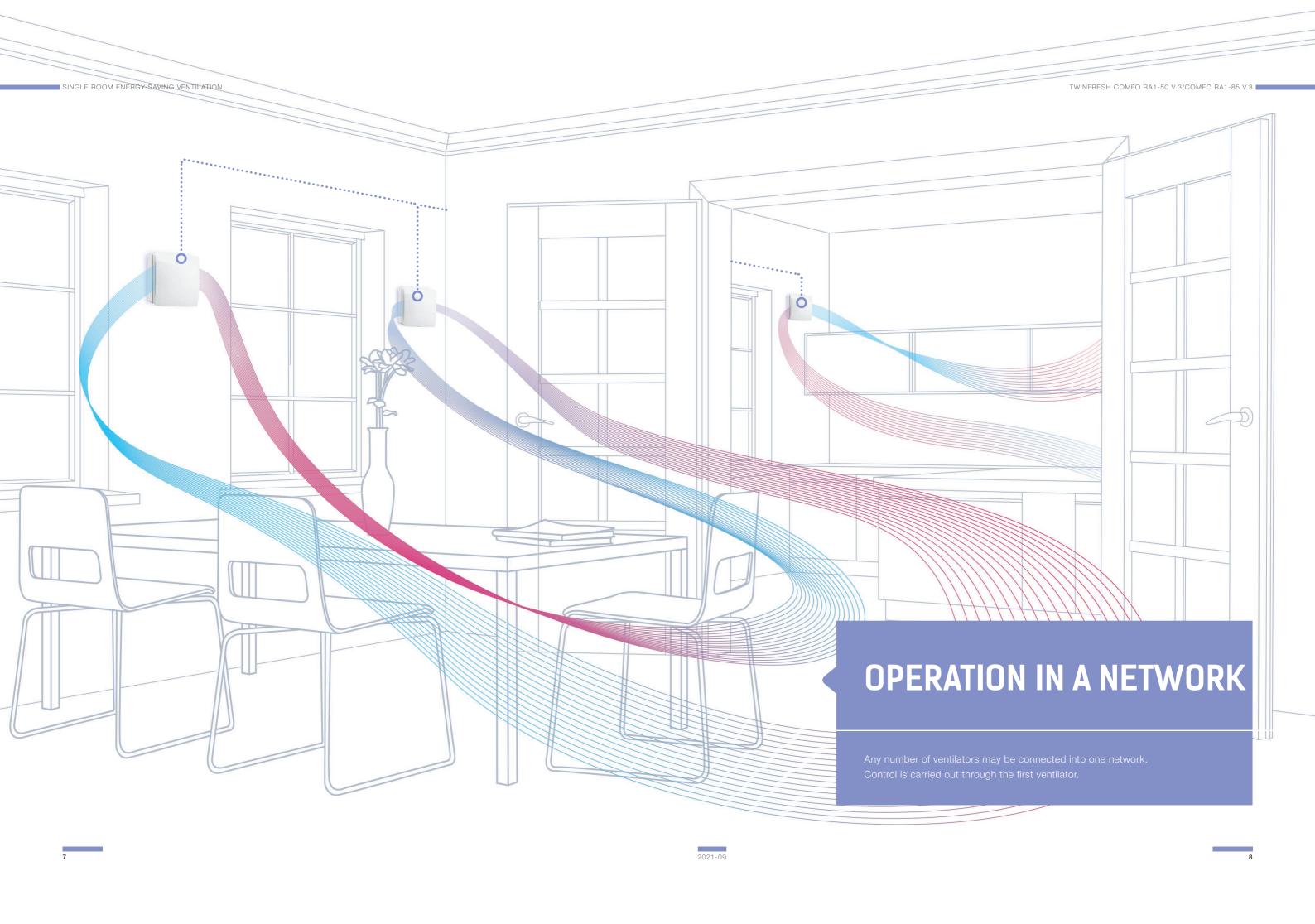


Higher degree of supply air purification can be achieved with an F7 filter.



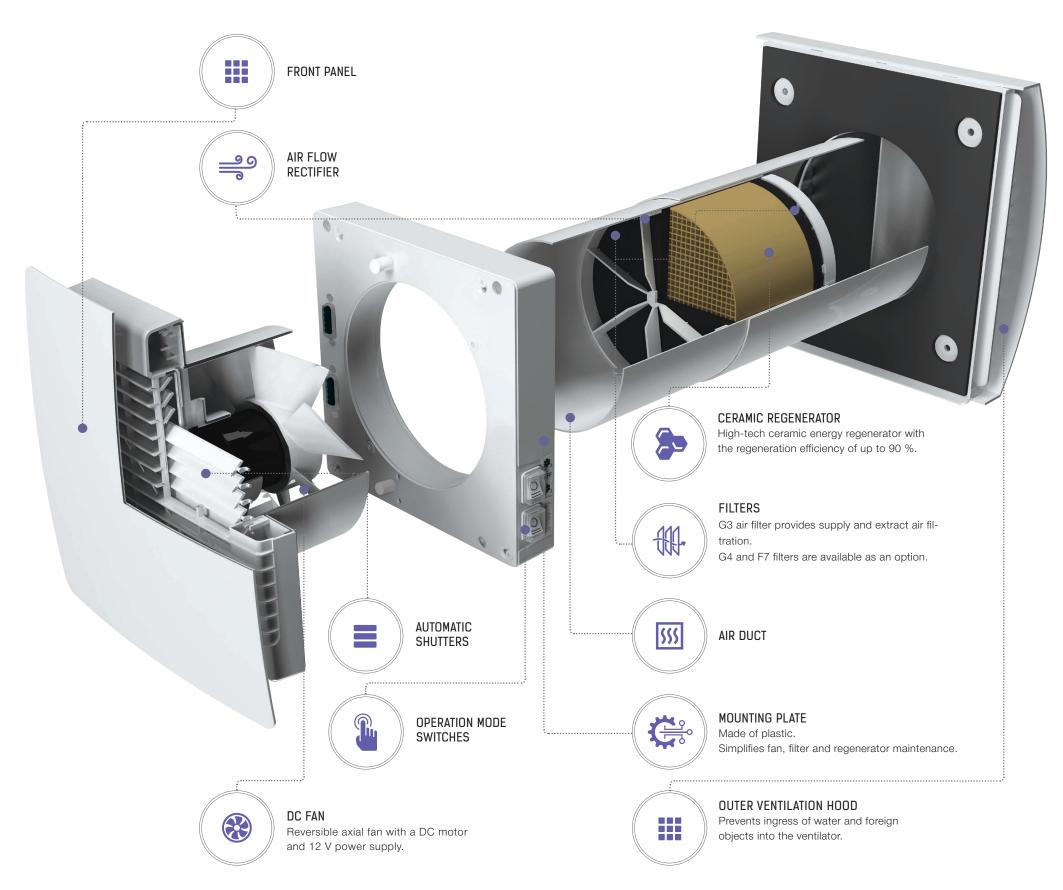
Electrical fuse on the board for increased electrical safety.





SINGLE ROOM ENERGY-SAVING VENTILATION





SINGLE ROOM ENERGY-SAVING VENTILATION


TECHNICAL DATA

Model	Tw	vinFresh Co RA1-50 V.3		TwinFresh Comfo RA1-85 V.3				
Speed	I	II	III	I	II	III		
Unit voltage [V/50 (60) Hz]	10	0-240 / 50	-60	10	100-240 / 50-60			
Power [W]	4.5	5	7	4.74	6.56	9.65		
Current [A]	0.024	0.026	0.039	0.034	0.050	0.071		
Air flow in ventilation mode [m³/h (l/s)]		35 (10)	50 (14)	36 (10)	59 (16)	85 (24)		
Air flow in energy recovery mode [m³/h (l/s)]		18 (5)	25 (7)	18 (5)	30 (8)	43 (12)		
SFP [W/l/s]	1.62	1.03	1.01	0.59	0.8	0.82		
Filter		G3 (G4, F7 optional)						
Transported air temperature [°C]	-20*+40							
Sound pressure level at 1 m distance [dBA]	22	29	32	29	35	44		
Sound pressure level at 3 m distance [dBA]	13	20	23	19	25	34		
Outdoor sound pressure attenuation in accordance with DIN EN 20140 [dBA]		40						
Heat recovery efficiency in accordance with DIBt LÜ-A 20 [%]	≤ 88 ≤ 90							
Protection class	IP24							

^{* -30 °}C when the EH-13 hood is applied.

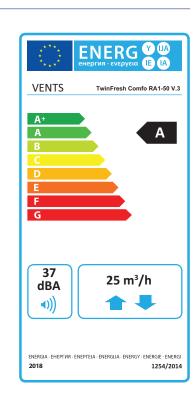
OVERALL DIMENSIONS

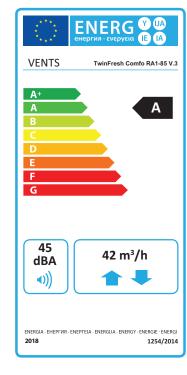




ECODESIGN

-82	Model			TwinFresh Comfo RA1-50 V.3					TwinFresh Comfo RA1-85 V.3				
Type of ventilation unit Type of drive installed Three-speed Type of heat recovery system Regenerative Thermal efficiency of heat recovery [%] Maximum air flow rate [m³/h] Power [W] 7 9.65 Sound power level [dBA] 36.7 45 Reference air flow rate [m³/s] Reference pressure difference [Pa] 0 0 0 Specific power input (SPI) [W/(m³/h)] Control typology Local automatic control Maximum internal leakage rate [%] Mixing rate of bidirectional units [%] Classification of the airflow sensitivity to pressure variations, according to EN 13141-8 [%] Classification of the indoor/outdoor air tightness, according to EN 13141-8 [%] Annual electricity consumption (AEC) [kWh electricity/a] Annual heating saved (AHS)	energy consumption (SEC)	Cold	t	Ave	rage	War	m	Co	old	Ave	rage	War	m
Type of drive installed Type of heat recovery system Regenerative Thermal efficiency of heat recovery [%] Maximum air flow rate [m³/h] Power [W] Reference [Pa] Reference air flow rate [m³/s] Reference pressure difference [Pa] O Specific power input (SPI) [W/(m³/h)] Control typology Local automatic control Maximum internal leakage rate [%] Mixing rate of bidirectional units [%] Classification of the airflow sensitivity to pressure variations, according to EN 13141-8 [%] Classification of the indoor/outdoor air tightness, according to EN 13141-8 [m³/h] Internet address Annual electricity consumption (AEC) [kWh electricity/a] Cold Average Warm Cold Average Annual heating saved (AHS)	² .a)]	-82 A	A+	-39	Α	-15	Е	-78	A+	-38	А	-15	E
Type of heat recovery system Regenerative Thermal efficiency of heat recovery [%] Maximum air flow rate [m³/h] Power [W] 7 9.65 Sound power level [dBA] Reference air flow rate [m³/s] Reference air flow rate [m³/s] Reference pressure difference [Pa] 0 0 Specific power input (SPI) [W/(m³/h]) Control typology Local automatic control Maximum internal leakage rate [%] Maximum external leakage rate [%] Maximum external leakage rate [%] Classification of the airflow sensitivity to pressure variations, according to EN 13141-8 [%] Classification of the indoor/out-door air tightness, according to EN 13141-8 [m³/h] Internet address Annual electricity consumption (AEC) [kWh electricity/a] Annual heating saved (AHS) Regenerative 80 69 42 42 42 42 42 42 42 42 42 4	ventilation unit	·				Bio	dire	ction	al				
Maximum air flow rate [m³/h] 25	drive installed	Three-speed											
Maximum air flow rate [m³/h] 25	neat recovery system					Re	ger	erativ	/e				
Power [W] 7 9.65				80	0			69					
Sound power level [dBA] 36.7 45	m air flow rate [m³/h]			2	5					42			
Reference air flow rate [m³/s] 0.004 0,008 Reference pressure difference [Pa] 0 0 Specific power input (SPI) 0.286 0.222 Control typology Local automatic control Maximum internal leakage rate [%] 2.7 Maximum external leakage rate [%] 0 Mixing rate of bidirectional units [%] 1 Classification of the airflow sensitivity to pressure variations, according to EN 13141-8 [%] 0.4 Classification of the indoor/out-door air tightness, according to EN 13141-8 [m³/h] 1 Internet address http://www.ventilation-system.com Annual electricity consumption (AEC) [kWh electricity/a] 206 206 206 161 161 Annual heating saved (AHS)	V]			7	,					9.65	5		
Reference pressure difference [Pa] 0 0 Specific power input (SPI) 0.286 0.222 Control typology Local automatic control Maximum internal leakage rate [%] 2.7 Maximum external leakage rate [%] 0 Mixing rate of bidirectional units [%] 1 Classification of the airflow sensitivity to pressure variations, according to EN 13141-8 [%] 0.4 Classification of the indoor/outdoor air tightness, according to EN 13141-8 [m³/h] 1 Internet address http://www.ventilation-system.com Annual electricity consumption (AEC) [kWh electricity/a] 206 206 206 161 161 Annual heating saved (AHS)	ower level [dBA]			36	.7					45			
Specific power input (SPI) [W/(m³/h)] Control typology Local automatic control Maximum internal leakage rate [%] Maximum external leakage rate [%] Mixing rate of bidirectional units [%] Classification of the airflow sensitivity to pressure variations, according to EN 13141-8 [%] Classification of the indoor/outdoor air tightness, according to EN 13141-8 [m³/h] Internet address Annual electricity consumption (AEC) [kWh electricity/a] Annual heating saved (AHS) D.222 Local automatic control 0.4 0.4 1 Cold Average Warm Cold Average Warm Cold Average Warm Cold Average Warm Cold Average Average Warm Cold Average Average Warm Cold Average	ce air flow rate [m³/s]			0.0	04			0,008					
Control typology Local automatic control Maximum internal leakage rate [%] Maximum external leakage rate [%] Mixing rate of bidirectional units [%] Classification of the airflow sensitivity to pressure variations, according to EN 13141-8 [%] Classification of the indoor/outdoor air tightness, according to EN 13141-8 [m³/h] Internet address Annual electricity consumption (AEC) [kWh electricity/a] Annual heating saved (AHS) Local automatic control 2.7 Description: Cold Average Warm Cold Average Warm Cold Average Warm Cold Average Warm Cold Average Warm Cold Average Warm Cold Average Average Warm Cold Average Average Warm Cold Average Average Warm Cold Average	ce pressure difference [Pa]	0					0						
Maximum internal leakage rate [%] Maximum external leakage rate [%] Mixing rate of bidirectional units [%] Classification of the airflow sensitivity to pressure variations, according to EN 13141-8 [%] Classification of the indoor/out-door air tightness, according to EN 13141-8 [m³/h] Internet address Annual electricity consumption (AEC) [kWh electricity/a] Cold Average Warm Cold Average Annual heating saved (AHS)		0.286					0.222						
Maximum external leakage rate [%] Mixing rate of bidirectional units [%] Classification of the airflow sensitivity to pressure variations, according to EN 13141-8 [%] Classification of the indoor/out-door air tightness, according to EN 13141-8 [m³/h] Internet address Annual electricity consumption (AEC) [kWh electricity/a] Cold Average Warm Cold Average Annual heating saved (AHS)	rypology	Local automatic control											
[%] Mixing rate of bidirectional units [%] Classification of the airflow sensitivity to pressure variations, according to EN 13141-8 [%] Classification of the indoor/out-door air tightness, according to EN 13141-8 [m³/h] Internet address Annual electricity consumption (AEC) [kWh electricity/a] Annual heating saved (AHS) Text of the indoor/out-door air tightness, according to the indoor air tightness, acc	m internal leakage rate [%]	2.7											
Mixing rate of bidirectional units [%] Classification of the airflow sensitivity to pressure variations, according to EN 13141-8 [%] Classification of the indoor/out-door air tightness, according to EN 13141-8 [m³/h] Internet address Annual electricity consumption (AEC) [kWh electricity/a] Annual heating saved (AHS) 1 0.4 0.4 Average Cold Average Warm Cold Average Warm Cold Average Warm Cold Average Average Cold Average Warm Cold Average	m external leakage rate							0					
Classification of the airflow sensitivity to pressure variations, according to EN 13141-8 [%] Classification of the indoor/out-door air tightness, according to EN 13141-8 [m³/h] Internet address Annual electricity consumption (AEC) [kWh electricity/a] Annual heating saved (AHS) O.4 O.4 Average Warm Cold Average Warm Cold Average Average Warm Cold Average Average Average Average Average	ate of bidirectional units	1											
Classification of the indoor/out-door air tightness, according to EN 13141-8 [m³/h] Internet address Annual electricity consumption (AEC) [kWh electricity/a] Annual heating saved (AHS) Cold Average Warm Cold Average Warm Cold Average Warm Cold Average Average Average Warm Cold Average	y to pressure variations,	0.4											
Annual electricity consumption (AEC) [kWh electricity/a] Cold Average Warm Cold Average 206 206 206 161 161 Annual heating saved (AHS)	eation of the indoor/out- tightness, according to	-											
Annual electricity consumption (AEC) [kWh electricity/a] 206 206 206 161 161 Annual heating saved (AHS) Cold Average Warm Cold Average	address	http://www.ventilation-system.com											
(AEC) [kWh electricity/a] 206 206 206 161 161 Annual heating saved (AHS) Cold Average Warm Cold Average	electricity consumption	Cold	t	Ave	rage	War	m	Co	old	Ave	rage	War	m
Annual heating saved (AHS)		206	8	20	06	20	6	16	31	16	31	16	1
	neating saved (AHS)	Cold	d	Ave	rage	War	m	Co	old	Ave	rage	War	m
[kWh primary energy/a] 8695 4445 2010 8205 4194		8698	5	44	45	201	0	82	05	41	94	189	97





SINGLE ROOM ENERGY-SAVING VENTILATION

ACCESSORIES

	EH-14 white 160	MINITE	Plastic hood. Colour options: White Black Grey Terracotta Brown Beige							
	EH-14 chrome 160		Grey plastic outer hood with a brushed stainless steel cover							
	EH-17 white 160		Plastic hood. Colour options: White Black Grey Terracotta Brown Beige							
Hoods	EH-2 grey 160		Grey painted stainless steel outer hood for thin walls							
HO	EH-2 chrome 160		Polished stainless steel hood for thin walls							
	EH-13 white 160		White painted aluminium outer hood for cold climate							
	EH-13 chrome 160		Stainless steel ventilation hood for cold climate							
	MVVM 162 05		Hood for mounting from inside							

		ı	
Grilles	MVMO 150 bV1s An		Round metal grille
Gril	MVM 152 bVs N		Round stainless steel hood

Angular mounting	NP 60x204-0021		Kit for angular mounting with white colour grille	
Angular	NP 60x204-0082		Kit for angular mounting with stainless steel outer grille	
Mounting elements	3805		Round telescopic air duct 300-500 mm	
Mounting	3810		Round telescopic air duct 500-1000 mm	

mounting	TwinFresh R-50 pre-installation kit	ALIAN MARKATAN	Kit for pre-installation
Kits for 1	TwinFresh Comfo RA1-50 V.3 completion kit		Completion kit (for the TwinFresh Comfo RA1-50 V.3 model)

Ventilator	RC TwinFresh Comfo R-50		Remote control	
------------	----------------------------	--	----------------	--

	SF TwinFresh R50 G3	G3 filter kit (2 pcs.)
Filters	SFC 150x50 F7	F7 filter
	SFC 150x50 G4	G4 filter