
SPIRIT



COMMERCIAL STRENGTH 2023







Lat Pulldown

SP-3501

FEATURES

- Unilateral and bilateral motions for correcting muscle imbalances
- Horizontal grips with natural diverging path of motion
- Seat is angled forward slightly to encourage proper user positioning
- Built-in storage at top of tower for phone and water

PRODUCT DIMENSION	1522 x 1430 x 1852mm / 60" x 56" x 73"
WEIGHT STACK	110kg / 240lb (15lb x 16 pcs) The incremental weight : 7.5lb
PRODUCT WEIGHT	262kg / 578lb
CARTON DIMENSION	
CARTON A	1530 x 840 x 250mm
	1330 X 040 X 23011111
CARTON B	1530 x 840 x 250mm





Shoulder Press

SP-3502

- Horizontal and parallel grip options for users with shoulder limitations
- Unilateral and bilateral converging path of motion
- · Seat provides range of motion adjustment
- Built-in storage at top of tower for phone and water

PRODUCT DIMENSION	1530 x 1540 x 1592mm / 60" x 61" x 63"
WEIGHT STACK	110kg / 240lb (15lb x 16 pcs) The incremental weight : 7.5lb
PRODUCT WEIGHT	254kg / 560lb
CARTON DIMENSION	
CARTON A	1530 x 840 x 250mm
CARTON B	1530 x 840 x 250mm
CARTON C	1300 x 1220 x 430mm





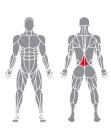
Back Extension

SP-3503

FEATURES

- Roller pad self-adjusts for ideal positioning across upper back
- · Adjustable range of motion to fit users' capabilities and preferences
- Foot bar allows for lower body stabilization during exercise
- Built-in storage at top of tower for phone and water

PRODUCT DIMENSION	1057 x 1298 x 1592mm / 42" x 51" x 63"
WEIGHT STACK	110kg / 240lb (15lb x 16 pcs) The incremental weight : 7.5lb
PRODUCT WEIGHT	231 kg / 509lb
CARTON DIMENSION	
CARTON A	1530 x 840 x 250mm
CARTON B	1530 x 840 x 310mm





Seated Chest Press

SP-3504

- Unilateral and bilateral motions for correcting muscle imbalances
- Unilateral and bilateral converging path of motion
- Back pad adjusts for proper range of motion
- Built-in storage at top of tower for phone and water

PRODUCT DIMENSION	1107 x 1405 x 1592mm / 44" x 55" x 63'	,	
WEIGHT STACK	110kg / 240lb (15lb x 16 pcs) The incremental weight : 7.5lb		
PRODUCT WEIGHT	245kg / 540lb		2
CARTON DIMENSION		W W	X
CARTON A	1530 x 840 x 250mm		$\langle \cdot \rangle$
CARTON B	1530 x 840 x 250mm		4
CARTON C	1100 x 1100 x 470mm		



Seated Leg Curl

SP-3505

FEATURES

- Adjustable roller and back pads provide proper positioning with the machine's axis of rotation
- · Angled user positioning helps with stabilization during exercise
- · Seat pad is sized to allow full hamstrings muscle contraction
- Built-in storage at top of tower for phone and water

PRODUCT DIMENSION	1156 x 1407 x 1592mm / 46" x 55" x 63"
WEIGHT STACK	110kg / 240lbs (15lb x 16 pcs) The incremental weight : 7.5lb
PRODUCT WEIGHT	257kg / 567lb
CARTON DIMENSION	
CARTON A	1530 x 840 x 250mm
CARTON B	1530 x 840 x 170mm
CARTON C	1240 x 1000 x 300mm





Seated Biceps Curl

SP-3506

- Angled arm pad helps to reduce shoulder involvement and maintain focus on Biceps
- Pivoting grip bar adjusts for varying forearm lengths and maintains alignment with axis of rotation
- Seat adjustment is used to align elbows with machines axis of rotation
- Built-in storage at top of tower for phone and water

PRODUCT DIMENSION	1379 x 894 x 1592mm / 54" x 35" x 63"
WEIGHT STACK	90kg / 195lb (15lb x 13 pcs) The incremental weight : 7.5lb
PRODUCT WEIGHT	195kg / 430lb
CARTON DIMENSION	
CARTON A	1530x840x250mm
CARTON B	1530x840x310mm





Seated Row

SP-3507

FEATURES

- Grips pivot and rotate to self-adjust and help maintain focus on back muscles
- · Adjustable seat and chest pad provide ideal positioning and proper pulling technique
- Unilateral and bilateral motions for correcting muscle imbalances
- Built-in storage at top of tower for phone and water

PRODUCT DIMENSION	1534 x 1064 x 1592mm / 60" x 42" x 63"
WEIGHT STACK	110kg / 240lb (15lb x 16 pcs) The incremental weight : 7.5lb
PRODUCT WEIGHT	245kg / 540lb
CARTON DIMENSION	
CARTON A	1530 x 840 x 250mm
CARTON B	1530 x 840 x 250mm
CARTON C	1520 x 1000 x 475mm





Seated Triceps Press

SP-3508

- Slight forward positioning allows for greater range of motion in shoulders
- Grips rotate in or out to allow for varying user shoulder widths
- Four bar linkage keeps grips level and wrist positioning neutral
- Built-in storage at top of tower for phone and water

PRODUCT DIMENSION	1227 x 1067 x 1592mm / 48" x 42" x 63"
WEIGHT STACK	110kg / 240lb (15lb x 16 pcs) The incremental weight : 7.5lb
PRODUCT WEIGHT	236kg / 520lb
CARTON DIMENSION	
CARTON A	1530 x 840 x 250mm
CARTON B	1530 x 840 x 250mm
CARTON C	1170 x 1070 x 270mm





Leg Press

SP-3509

FEATURES

- Large foot platform increases movement variety including calf exercises
- Forward hand grip assists with entry and exit from machine
- Angled sled provides for a smooth pressing motion
- Built-in storage at top of tower for phone and water

PRODUCT DIMENSION	1890 x 1105 x 1592mm / 74" x 44" x 63"
WEIGHT STACK	170kg / 375lb (15lb x 1pc + 20lb x 18pcs)
PRODUCT WEIGHT	340kg / 750lb
CARTON DIMENSION	
CARTON A	1530 x 840 x 250mm
CARTON B	1530 x 840 x 250mm
CARTON C	1900 x 1090 x 540mm





Leg Extension

SP-3510

FEATURES

- Back pad adjustments for proper alignment with machines axis of rotation
- Lower Tibia pad self-adjusts limiting the number of necessary adjustments
- Range of motion is adjustable for users with limited knee flexion
- Built-in storage at top of tower for phone and water

PRODUCT DIMENSION	1156 x 1407 x 1592mm / 46" x 55" x 63"
WEIGHT STACK	110kg / 240lb (15lb x 16 pcs) The incremental weight : 7.5lb
PRODUCT WEIGHT	244kg / 538lb
CARTON DIMENSION	
CARTON A	1530 x 840 x 250mm
CARTON B	1530 x 840 x 170mm
CARTON C	1240 x 1000 x 300mm



This model does not have incremental weight



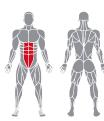
Abdominal

SP-3511

FEATURES

- Independently moving straps allow for oblique motions
- Multiple hand grip positions for adjustable range-of-motion
- Rounded back pad allows for some spinal extension during crunches
- Built-in storage at top of tower for phone and water

PRODUCT DIMENSION	1069 x 1143 x 1572mm / 42" x 45" x 62"
WEIGHT STACK	90kg / 195lb (15lb × 13 pcs) The incremental weight : 7.5lb
PRODUCT WEIGHT	207kg / 456lb
CARTON DIMENSION	
CARTON A	1530 x 840 x 250mm
CARTON B	1530 x 1030 x 415mm





Prone Leg Curl

SP-3514

- Prone positioning allows for training hamstrings across both hip and knee joints
- Pad angles stabilize hips to prevent them from rising during exercise
- · Adjustable range of motion to accommodate goals or knee limitations
- Built-in storage at top of tower for phone and water

PRODUCT DIMENSION	1561 x 1121 x 1592mm / 61" x 44" x 63"
WEIGHT STACK	110kg / 240lb (15lb x 16 pcs) The incremental weight : 7.5lb
PRODUCT WEIGHT	228kg / 503lb
CARTON DIMENSION	
CARTON A	1530 x 840 x 250mm
CARTON B	1530 x 840 x 410mm





Standing Calf

SP-3515

FEATURES

- Upright positioning allows for training calf muscles across both knee and ankle joints
- \cdot Shoulder pads are adjustable to accommodate users of varying heights
- · Non-slip foot plate provides stability and full range of motion in ankle joint
- Built-in storage at top of tower for phone and water

PRODUCT DIMENSION	1863 x 776 x 1622mm / 73" x 31" x 64"
WEIGHT STACK	110kg / 240lb (15lb x 16 pcs) The incremental weight : 7.5lb
PRODUCT WEIGHT	217kg / 478lb
CARTON DIMENSION	
CARTON A	1530 x 840 x 250mm
CARTON B	1530 x 870 x 320mm





Hip Abductor/Adductor

SP-3516

- Dual exercise machine saves floor space
- Large thigh pads and foot supports provide comfort and stability
- Transitioning between exercises is easy to do without exiting machine
- Built-in storage at top of tower for phone and water

PRODUCT DIMENSION	1578 x 829 x 1592mm / 62" x 33" x 63"
WEIGHT STACK	110kg / 240lb (15lb x 16 pcs) The incremental weight : 7.5lb
PRODUCT WEIGHT	250kg / 551lb
CARTON DIMENSION	
CARTON A	1530 x 840 x 250mm
CARTON B	1530 x 840 x 200mm
CARTON C	1450 x 595 x 480mm





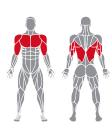
Assisted Chin/Dip

SP-3517

FEATURES

- · Machine uses a weight stack to offset the users own body weight for pull up and dip exercises
- Multiple steps for safe entry and exit and dip handles rotate to accommodate shoulder widths
- Foot bar can be adjusted out of the way to perform full body weight exercises
- Built-in storage at top of tower for phone and water

PRODUCT DIMENSION	1948 x 990 x 2491mm / 77" x 39" x 98"
WEIGHT STACK	110kg / 240lb (15lb x 16 pcs) The incremental weight : 7.5lb
PRODUCT WEIGHT	273kg / 602lb
CARTON DIMENSION	
CARTON A	1530 x 840 x 250mm
CARTON B	1530 x 900 x 200mm
CARTON C	2430 x 1170 x 280mm





Pec Fly/Rear Delt

SP-3519

FEATURES

• Dual exercise machine saves floor space

This model does not have incremental weight

- Multiple hand grips and range of motion adjustment for lots of exercise variety
- Seat adjustment and two sets of rear Deltoid handles accommodate users of all sizes
- Built-in storage at top of tower for phone and water

PRODUCT DIMENSION	1229 x 830 x 2069mm / 48" x 33" x 81"
WEIGHT STACK	110kg / 240lb (15lb x 16 pcs)
PRODUCT WEIGHT	256kg / 564lb
CARTON DIMENSION	
CARTON A	1530 x 840 x 250mm
CARTON B	1720 x 840 x 520mm
CARTON C	1940 x 1140 x 210mm





Glute

SP-3520

FEATURES

- Standing during Glute training is ideal compared to kneeling on floor
- Angled motion places emphasis on Glutes and Hamstrings
- Chest pad is adjustable for user to decide what position is best for support
- Built-in storage at top of tower for phone and water

PRODUCT DIMENSION	2230 x 1025 x 1524mm / 88" x 40" x 60"
WEIGHT STACK	110kg / 240lb (15lb x 16 pcs) The incremental weight : 7.5lb
PRODUCT WEIGHT	272kg / 600lb
CARTON DIMENSION	
CARTON A	1530 x 840 x 250mm
CARTON B	1530 x 840 x 540mm
CARTON C	1410 x 1030 x 280mm



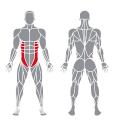


Rotary Torso

SP-3521

- ${\boldsymbol \cdot}$ Adjustable range of motion and chest pads for security of upper body while rotating
- Large thigh pads and foot supports provide stability of lower body
- Seat adjustment aligns user upper chest with machines chest pad
- Built-in storage at top of tower for phone and water

PRODUCT DIMENSION	1384 x 996 x 2010mm / 54" x 39" x 79"
WEIGHT STACK	110kg / 240lb (15lb x 16 pcs) The incremental weight : 7.5lb
PRODUCT WEIGHT	261kg / 575lb
CARTON DIMENSION	
CARTON A	1530 x 840 x 250mm
CARTON B	2070 x 970 x 420mm





Fixed Lat Pulldown

SP-3522

FEATURES

- Traditional Lat Pulldown with adjustable chain-links for positioning of bar height
- Storage hooks for bar when not is use
- Angled thigh pads make it easy to grip bar while standing then sit and secure thighs
- Built-in storage at top of tower for phone and water

PRODUCT DIMENSION	1200 x 1410 x 2070mm / 47" x 56" x 81"
WEIGHT STACK	110kg / 240lb (15lb x 16 pcs) The incremental weight : 7.5lb
PRODUCT WEIGHT	258kg / 569lb
CARTON DIMENSION	
CARTON A	1530 x 840 x 250mm
CARTON B	2120 x 1180 x 280mm
CARTON C	1540 x 860 x 260mm





Low Row

SP-3523

- Traditional row exercise challenging stabilization ability and all muscles of the back
- Declined angle of pad helps with stabilization during heavy lifts
- Low position of pulling handle helps keep elbows down, along sides of body
- Built-in storage at top of tower for phone and water

PRODUCT DIMENSION	1810 x 1150 x 1592mm / 71" x 45" x 63"
WEIGHT STACK	110kg / 240lb (15lb x 16 pcs) The incremental weight : 7.5lb
PRODUCT WEIGHT	263kg / 580lb
CARTON DIMENSION	
CARTON A	1530 x 840 x 250mm
CARTON B	1790 x 840 x 350mm





Lateral Raise

SP-3525

- Swiveling handles and counterbalanced arms to assist users of all levels
- Unilateral and bilateral motions for correcting muscle imbalances
- Full back pad provides support and comfort
- Built-in storage at top of tower for phone and water

PRODUCT DIMENSION	1172 x 1289 x 1518mm / 46" x 51" x 60"
WEIGHT STACK	90kg / 195lb (15lb x 13 pcs) The incremental weight : 7.5lb
PRODUCT WEIGHT	229kg / 505lb
CARTON DIMENSION	
CARTON A	1530 x 840 x 250mm
CARTON B	1530 x 840 x 250mm
CARTON C	1300 x 1220 x 425mm





PLATE LOADED





Seated Row

SP-6503

FEATURES

- · Horizontal and vertical hand grips for training emphasis and variety
- Stabilizing handle in the middle to help when performing unilateral rows
- Chest pad is adjustable for user defined range of motion
- Angled seat and chest pad help with proper body positioning

PRODUCT DIMENSION	1576 x 1471 x 1195mm / 62" x 58" x 47"
MAX. USER WEIGHT	150kg / 330lb
PLATE ARM MAX. LOADING	125kg / 276lb
MACHINE MAX. LOADING	400kg / 882lb
PRODUCT WEIGHT	133kg / 293lb
CARTON DIMENSION	1260 x 1090 x 640mm / 50" x 43" x 25"



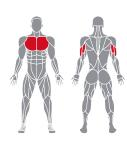


Chest Press

SP-6504

- Overhead pivot follows body's natural movement for pressing motion
- Unilateral and bilateral motions for correcting muscle imbalances
- Vertical grips aid users with limited shoulder flexibility
- 4-Bar linkage seat adjustment mechanism keeps seat in an ideal position

PRODUCT DIMENSION	1441 x 1421 x 1003mm / 56" x 56" x 39"
MAX. USER WEIGHT	150kg / 330lb
PLATE ARM MAX. LOADING	125kg / 276lb
MACHINE MAX. LOADING	400kg / 882lb
PRODUCT WEIGHT	125kg / 276lb
CARTON DIMENSION	1530 x 1190 x 400mm / 60" x 47" x 16"







SP-6505

FEATURES

- Backpad is is angled backwards slightly to prevent shoulder impingement when pressing overhead
- Unilateral and bilateral converging path of motion
- · Seat provides range of motion adjustment
- 4-Bar linkage seat adjustment mechanism keeps seat in an ideal position

PRODUCT DIMENSION	1874 x 1423 x 1900mm / 74" x 56" x 75"
MAX. USER WEIGHT	150kg / 330lb
PLATE ARM MAX. LOADING	125kg / 276lb
MACHINE MAX. LOADING	400kg / 882lb
PRODUCT WEIGHT	114kg / 251lb
CARTON DIMENSION	1400 x 1280 x 400mm / 55" x 50" x 16"





Lat Machine

SP-6506

- Unilateral and bilateral motions for correcting muscle imbalances
- Horizontal grips with natural diverging path of motion
- · Angled thigh hold down pads to accommodate all different thighs girths
- No seat adjustment speeds-up the set up; only adjust hold down pad if needed

PRODUCT DIMENSION	1649 x 1618 x 1237mm / 65" x 64" x 49"
MAX. USER WEIGHT	150kg / 330lb
PLATE ARM MAX. LOADING	125kg / 276lb
MACHINE MAX. LOADING	400kg / 882lb
PRODUCT WEIGHT	143kg / 315lb
CARTON DIMENSION	1820 x 1370 x 440mm / 72" x 54" x 17"





Leg Extension

SP-6507

FEATURES

- Lifting arm is counterbalanced to help reduce the initial starting resistance
- Back pad adjusts for proper alignment with machines axis of rotation
- Lower Tibia pad is adjustable for more comfortable positioning at ankles
- Integrated weight storage

PRODUCT DIMENSION	1685 x 1670 x 1100mm / 66" x 66" x 43"
MAX. USER WEIGHT	150kg / 330lb
PLATE ARM MAX. LOADING	125kg / 276lb
MACHINE MAX. LOADING	400kg / 882lb
PRODUCT WEIGHT	139kg / 306lb
CARTON DIMENSION	1210 x 840 x 580mm / 48" x 33" x 23"





Leg Press

SP-6509

- Traditional 45-degree leg press with linear bearings sliding mechanism
- Extra large foot plate for lots of feet placement options
- Adjustable back pad for varying hip positions and users of all sizes
- Four weight loading horns to handle very heavy workouts

PRODUCT DIMENSION	2297 x 821 x 1480mm / 90" x 32" x 58"
MAX. USER WEIGHT	150kg / 330lb
PLATE ARM MAX. LOADING	125kg / 276lb
MACHINE MAX. LOADING	650kg / 1433lb
PRODUCT WEIGHT	260kg / 573lb
CARTON DIMENSION CARTON A CARTON B	1720 x 1470 x 460mm / 68" x 58" x 18" 860 x 750 x 800mm / 34" x 30" x 31"





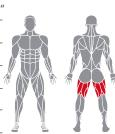
Prone Leg Curl

SP-6511

FEATURES

- Prone positioning allows for training hamstrings across both hip and knee joints
- Pad angles stabilize hips to prevent them from rising during exercise
- Lifting arm is counterbalanced to help reduce the initial starting resistance
- Lower Tibia pad self-adjusts eliminating pad adjustments

PRODUCT DIMENSION	1662 x 1336 x 1156mm / 65" x 53" x 46"
MAX. USER WEIGHT	150kg / 330lb
PLATE ARM MAX. LOADING	125kg / 276lb
MACHINE MAX. LOADING	400kg / 882lb
PRODUCT WEIGHT	148kg / 326lb
CARTON DIMENSION	1230 x 1170 x 580mm / 48" x 46" x 23"



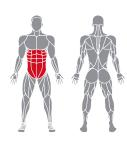


Abdominal

SP-6512

- Machine allows simultaneous upper and lower crunch motion
- Overhead hand grips provide a greater abdominal challenge
- Lower leg roller pads help control and lift lower body
- Back pad is used to help stabilize body position while exercising

PRODUCT DIMENSION	1032 x 1223 x 1596mm / 41" x 48" x 63"
MAX. USER WEIGHT	150kg / 330lb
PLATE ARM MAX. LOADING	125kg / 276lb
MACHINE MAX. LOADING	125kg / 276lb
PRODUCT WEIGHT	129kg / 284lb
CARTON DIMENSION	1120 x 1020 x 510mm / 44" x 40" x 20"





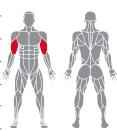


SP-6513

FEATURES

- Angled arm pad helps to reduce shoulder involvement and maintain focus on Biceps
- Pivoting grip bar adjusts for varying forearm lengths and maintains alignment with axis of rotation
- Seat adjustment is used to align elbows with machines axis of rotation
- 4-Bar linkage seat adjustment mechanism keeps seat in an ideal position

PRODUCT DIMENSION	1010 x 1335 x 946mm / 40" x 53" x 37"	
MAX. USER WEIGHT	150kg / 330lb	_
PLATE ARM MAX. LOADING	125kg / 276lb	_
MACHINE MAX. LOADING	125kg / 276lb	1
PRODUCT WEIGHT	100kg / 220lb	_
CARTON DIMENSION	1040 x 920 x 560mm / 41" x 36" x 22"	_



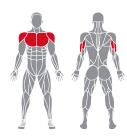


Chest

SP-6514

- · Reclined positioning for a pressing motion naturally helps with stabilization during heavy lifts
- Angled handles allow pressing in an anatomically neutral position
- Overhead pivot is biomechanically ideal for pressing motions
- Adjustable seat pad to align user with the handles

PRODUCT DIMENSION	1285 x 1780 x 1982mm / 51" x 70"x 78"
MAX. USER WEIGHT	150kg / 330lb
PLATE ARM MAX. LOADING	125kg / 276lb
MACHINE MAX. LOADING	400kg / 882lb
PRODUCT WEIGHT	194kg / 428lb
CARTON DIMENSION	2120 x 1320 x 480mm / 83" x 52" x 19"





Half Rack

SP-6515

FEATURES

- One of the most versatile racks in a gym; the Half Rack can be configured to safely facilitate numerous exercises and lifts
- J-hook design for both Bar Catches and Safety Spotter Arms ensure secure placement
- Open frame in front allows a bench to easily roll in or out
- Includes band pegs, landmine, Bumper Plate storage and pull-up bar

PRODUCT DIMENSION	1838 x 1630 x 2344mm / 72" x 64" x 92"
MAX. USER WEIGHT	150kg / 330lb
PLATE ARM MAX. LOADING	Barbell Arm: 125kg / 276lb Short Holder: 200kg / 441lb Long Holder: 450kg / 992lb
MACHINE MAX. LOADING	Short Holder: 400kg, Long Holder: 900kg
PRODUCT WEIGHT	272kg / 600lb
CARTON DIMENSION	2545 x 720 x 480mm / 100" x 28" x 19"



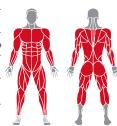


3D Smith Machine

SP-6516

- Bar moves vertically and horizontally at the same time to follow the movement of user
- Bar is not counterbalanced and rotates to allow user to perform many Olympic Lifts
- Open frame design allows a bench to easily roll through machine
- Pull-up bar and safety catches in the front and back of uses

PRODUCT DIMENSION	2053 x 2072 x 2318mm / 81" x 82" x 91"
MAX. USER WEIGHT	150kg / 330lb
PLATE ARM MAX. LOADING	Barbell Arm: 125kg / 276lb, Bar: 350kg / 772lb
MACHINE MAX. LOADING	Bar: 350kg
PRODUCT WEIGHT	375kg / 827lb
CARTON DIMENSION	2310 x 1280 x 410mm / 91" x 50" x 16"





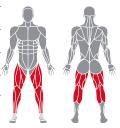
Pendulum Squat

SP-6518

FEATURES

- Curvilinear deign and an angled footplate create a squat motion that follows the natural movement of the human body
- Adjustable stops to limit the depth of the squat and insure a safe range-of-motion
- Lock mechanism to help users safely enter, exit and initiate exercise from standing
- Includes band pegs and weight plate storage and a counterweight to lower start resistance

PRODUCT DIMENSION	2300 x 1900 x 2000mm / 91" x 75" x 79
MAX. USER WEIGHT	150kg / 330lb
PLATE ARM MAX. LOADING	125kg / 276lb
MACHINE MAX. LOADING	400kg / 882lb
PRODUCT WEIGHT	336kg / 741lb
CARTON DIMENSION CARTON A CARTON B	2120 x 1320 x 490mm / 83" x 52" x 19" 1720 x 840 x 530mm / 68" x 33" x 21"





Glute

SP-6533

- The Glute takes a popular gym exercise and makes it easier to set up and perform
- User pivots hips and back while feet are stationary on the foot platform
- Padded hip strap for pressing upwards; simultaneously press feet into stationary foot platform and upper back into back pad

PRODUCT DIMENSION	$1850 \times 1260 \times 885$ mm / $73'' \times 50'' \times 35''$
MAX. USER WEIGHT	150kg / 330lb
PLATE ARM MAX. LOADING	125kg / 276lb
MACHINE MAX. LOADING	400kg / 882lb
PRODUCT WEIGHT	123kg / 271lb
CARTON DIMENSION	1530 x 1030 x 415mm



FREE WEIGHTS





Abdominal Bench

SP-7511

FEATURES

- · Multiple positions of adjustment to challenge every user
- Back pad and adjustable leg support provides stabilization
- Integrated handle and roller pads help with setup positioning and exit

PRODUCT DIMENSION	1674 x 790 x 853mm / 66" x 31" x 34"
MAX. USER WEIGHT	150kg / 330lb
MACHINE MAX. LOADING	300kg / 662lb
PRODUCT WEIGHT	62kg / 137lb
CARTON DIMENSION	1730 x 720 x 220mm / 68" x 28" x 9"



Flat-Incline Bench

SP-7512

- Bench adjusts from flat to 90-degrees
- Seat pad is fixed in a slight incline to align with the back pad adjustments
- Handle under seat pad and integrated wheels for easy transport

MAX. USER WEIGHT 150kg / 330lb
2001 / / / 011
MACHINE MAX. LOADING 300kg / 662lb
PRODUCT WEIGHT 56kg / 123lb
CARTON DIMENSION 1330 x 720 x 440mm / 52"x 28" x 17"



Arm Curl Bench

SP-7513

FEATURES

- Two sided use and two angles for lots of variety
- Large bar supports are configured in two heights to be used with or without pad
- Wear resistant guards protect frame powder coating

PRODUCT DIMENSION	1318 x 805 x 1064mm / 52" x 32" x 42"
MAX. USER WEIGHT	150kg / 330lb
MACHINE MAX. LOADING	150kg / 330lb
PRODUCT WEIGHT	83kg / 183lb
CARTON DIMENSION	1470 x 920 x 310mm / 58" x 36" x 12"



Olympic Flat Bench

SP-7514

- Multiple weight take-off points spaced for easy take-off and return
- Standard weight storage keeps weight plates close
- Wear resistant guards protect frame powder coating

PRODUCT DIMENSION	1995 x 1656 x 1261mm / 79" x 65" x 50"
MAX. USER WEIGHT	150kg / 330lb
PLATE ARM MAX. LOADING	125kg / 276lb
MACHINE MAX. LOADING	400kg / 882lb
PRODUCT WEIGHT	96kg / 212lb
CARTON DIMENSION	1720 x 840 x 520mm / 68" x 33" x 20"



Olympic Incline Bench

SP-7515

FEATURES

- · Adjustable seat and multiple take-off points for confident positioning
- Standard weight storage keeps weight plates close
- Wear resistant guards protect frame powder coating

PRODUCT DIMENSION	1547 x 1255 x 1527mm / 61" x 49" x 60"
MAX. USER WEIGHT	150kg / 330lb
PLATE ARM MAX. LOADING	125kg / 276lb
MACHINE MAX. LOADING	400kg / 882lb
PRODUCT WEIGHT	100kg / 220lb
CARTON DIMENSION	1720 x 840 x 520mm / 68" x 33" x 20"



Olympic Decline Bench

SP-7516

- Bench is angled at 15-degrees for effective muscle stimulation
- Multiple take-off positions provide adaptability for users with varying arm lengths
- Tibia adjuster allows for confident positioning

PRODUCT DIMENSION	1575 x 1255 x 1268mm / 62" x 49"x 50"
MAX. USER WEIGHT	150kg / 330lb
PLATE ARM MAX. LOADING	125kg / 276lb
MACHINE MAX. LOADING	400kg / 882lb
PRODUCT WEIGHT	114kg / 251lb
CARTON DIMENSION	1720 x 840 x 520mm / 68" x 33" x 20"



Olympic Military Bench

SP-7517

FEATURES

- Front and rear takeoffs connected with bottom stop bar
- Integrated spotters' platform with non-slip coating
- Wear resistant guards protect frame powder coating

PRODUCT DIMENSION	1100 x 1255 x 1753mm / 43" x 49" x 69"
MAX. USER WEIGHT	150kg / 330lb
PLATE ARM MAX. LOADING	125kg / 276lb
MACHINE MAX. LOADING	400kg / 882lb
PRODUCT WEIGHT	108kg / 238lb
CARTON DIMENSION	1920 x 1090 x 280mm / 76" x 43" x 11"



Olympic Squat Rack

SP-7518

- Four racking positions accommodate all users
- Fixed bar supports provide safety and sense of security when squatting
- Wear resistant guards protect frame powder coating

PRODUCT DIMENSION	1654 x 1384 x 1730mm / 65" x 54" x 68"
MAX. USER WEIGHT	150kg / 330lb
PLATE ARM MAX. LOADING	125kg / 276lb
MACHINE MAX. LOADING	400kg / 882lb
PRODUCT WEIGHT	110kg / 243lb
CARTON DIMENSION	1770 x 1420 x 360mm / 70" x 56" x 14"



Dual Flat-Incline Bench

SP-7519

FEATURES

- Back pad and seat pad both adjust in multiple positions to help secure user for heavy lifts
- Seat pad provides three positions of adjustment
- Pads-ratchet up easily to simplify set-up
- Lifting handle and wheel make it easy to roll bench to a new location

PRODUCT DIMENSION	1350 x 700 x 460mm / 53" x 28" x 18"
MAX. USER WEIGHT	150kg / 330lb
MACHINE MAX. LOADING	400kg / 882lb
PRODUCT WEIGHT	62kg / 137lb
CARTON DIMENSION	1460 x 720 x 450mm / 57" x 28" x 18"



Twin Tier Dumbbell Rack

SP-7521

- Heavy duty dumbbell rack with PU cups
- Stores 10 pairs of dumbbells safely without risk of damaging them
- Ergonomically designed for easy retrieval and resetting of dumbbells

PRODUCT DIMENSION	2121 x 592 x 721mm / 84" x 23" x 28"
MAX. USER WEIGHT	150kg / 330lb
PLATE ARM MAX. LOADING	50kg / 110lb
MACHINE MAX. LOADING	1000kg / 2205lb
PRODUCT WEIGHT	92kg / 203lb
CARTON DIMENSION CARTON A CARTON B	660 x 620 x 300mm / 26" x 24" x 12" 2320 x 260 x 295mm / 91" x 10" x 12"



Flat Bench

SP-7522

FEATURES

- Three-point contact provides excellent stability
- Strong but lightweight design can be easily moved
- Non-slip rubber feet give security and protect floors

PRODUCT DIMENSION	1265 x 790 x 462mm / 50" x 31" x 18"
MAX. USER WEIGHT	150kg / 330lb
MACHINE MAX. LOADING	300kg / 662lb
PRODUCT WEIGHT	34kg / 75lb
CARTON DIMENSION	1260 x 430 x 280mm / 50" x 17" x 11"



Plate Tree

SP-7523

- PVC foot covers provide protection to your floor and to the weight tree
- Strong PU covered weight pegs protects your weight plates from damage and provides the user with a smooth removal and replacement of the weights on the tree

PRODUCT DIMENSION	688 x 680 x 794mm / 27" x 27" x 31"
MAX. USER WEIGHT	150kg / 330lb
PLATE ARM MAX. LOADING	125kg / 276lb
MACHINE MAX. LOADING	750kg / 1653lb
PRODUCT WEIGHT	48kg / 106lb
CARTON DIMENSION	860 x 700 x 300mm / 34" x 28" x 12"



Barbell Rack

SP-7524

FEATURES

- Heavy duty vertical rack holds 10 barbells, 5 each side
- PU hook saddles reduces risk of barbell damage and noise
- Hooks are designed for secure storage and easy take-off and return

991 x 846 x 1316mm / 39" x 33" x 52"
150kg / 330lb
65kg / 143lb
1000kg / 1653lb
86kg / 75lb
1370 x 1030 x 180mm / 54" x 41" x 7"



Vertical Knee Raise

SP-7531

- Back and arm pads are angled to help with user stabilization during leg raises
- Forward handles are positioned to perform dip exercises
- Non-slip footsteps help with easy entry and exit for all exercises

PRODUCT DIMENSION	1036 x 714 x 1656mm / 41" x 28" x 65"
MAX. USER WEIGHT	150kg / 330lb
MACHINE MAX. LOADING	300kg / 662lb
PRODUCT WEIGHT	74kg / 163lb
CARTON DIMENSION	1720 x 1080 x 260mm / 68" x 43" x 10"



Plate Loaded Calf Raise

SP-7532

FEATURES

- Seated position helps focus on the Soleus muscles
- Seat moves with movement arm to maintain alignment
- Knee pads adjust for tibia length and range of motion

PRODUCT DIMENSION	1224 x 600 x 813mm / 48" x 24" x 32"
MAX. USER WEIGHT	150kg / 330lb
PLATE ARM MAX. LOADING	125kg / 276lb
MACHINE MAX. LOADING	400kg / 882lb
PRODUCT WEIGHT	57kg / 126lb
CARTON DIMENSION	1260 x 660 x 400mm / 50" x 26" x 16"



Back Extension Bench

SP-7533

- 45-degrees positioning is ideal for training posterior chain muscles
- Thigh pads are angled inwards to help with proper knee alignment
- · Lower leg pads support at the calf which eliminates knees discomfort

PRODUCT DIMENSION	1532 x 790 x 826mm / 60" x 31" x 33"
MAX. USER WEIGHT	150kg / 330lb
PLATE ARM MAX. LOADING	200kg / 441lb
PRODUCT WEIGHT	68kg / 150lb
CARTON DIMENSION	1350 x 730 x 290mm / 53" x 29" x 11"



Chin-Dip/Leg Raise

SP-7534

FEATURES

- Integrated pull-up bar with bar and neutral grips for individual preference
- Pads are angled for user stabilization during knee raises
- Forward handles are positioned to perform dip exercises

PRODUCT DIMENSION	1030 x 1060 x 2417mm / 41" x 42" x 95"
MAX. USER WEIGHT	150kg / 330lb
PLATE ARM MAX. LOADING	150kg / 300lb
PRODUCT WEIGHT	119kg / 262lb
CARTON DIMENSION	2320 x 1090 x 370mm / 91" x 43" x 15"



Stretcher

SP-7535

- Multi position handle grips for optimal use
- Ergonomically designed for easy starting position
- For all levels of ability
- Easy to follow instructional placard

PRODUCT DIMENSION	1300 x 753 x 1030mm / 52" x 30" x 41"
MAX. USER WEIGHT	150kg / 330lb
PLATE ARM MAX. LOADING	150kg / 300lb
PRODUCT WEIGHT	58kg / 128lb
CARTON DIMENSION	1120 x 1120 x 230mm / 44" x 44" x 9"



Vertical Dip/Chin

SP-7539

FEATURES

- Integrated pull-up bar with multiple grips for individual preference
- Back and arm pads are angled to help with user stabilization during leg raises
- Forward handles are positioned to perform dip exercises

PRODUCT DIMENSION	1580 x 1275 x 2405mm / 62" x 50" x 95"
MAX. USER WEIGHT	150kg / 330lb
PLATE ARM MAX. LOADING	; 150kg / 300lb
PRODUCT WEIGHT	130kg / 287lb
CARTON DIMENSION	2170 x 1220 x 306mm / 85" x 48" x 12"



Utility Bench

SP-7542


- Full-size back pad provides a lot of support during heavy lifts
- Strong but lightweight design can be easily moved
- Non-slip rubber feet give security and protect floors

PRODUCT DIMENSION	765 x 1656 x 1240mm / 30" x 65" x 49"
MAX. USER WEIGHT	150kg / 330lb
PLATE ARM MAX. LOADING	300kg / 662lb
PRODUCT WEIGHT	33kg / 73lb
CARTON DIMENSION	970 x 750 x 180mm / 38" x 30" x 7"



CABLE SERIES





SP-8512

FEATURES

- Functional trainers allow two exercisers or a trainer and client to train together
- 1:4 ratio provides the smallest changes in the resistance for rehabilitation and training at high speeds due to reduced momentum
- Multiple accessory handles and integrated storage helps keep handles nearby

PRODUCT DIMENSION	1557 x 1119 x 2336mm / 61" x 44" x 92"
WEIGHT STACK	(15lbs x 13 pcs) x 2
MAX. USER WEIGHT	150kg / 330lb
PRODUCT WEIGHT	441kg / 972lb
CARTON DIMENSION CARTON A CARTON B	2380 x 1040 x 250mm / 94" x 41" x 10" 2380 x 1040 x 250mm / 94" x 41" x 10"



Functional Trainer PAD

SP-8512PAD

- Optional training pad can be attached to machine at anytime
- Pad is very versatile and provides a reference point and stabilization, which allows a greater amount of resistance to be used while standing
- Teloscoping pad provides a range of motion adjustment

PRODUCT DIMENSION	1180 x 260 x 170mm / 46" x 10" x 7"
MAX. USER WEIGHT	150kg / 330lb
PRODUCT WEIGHT	45kg / 99lb
CARTON DIMENSION	1260 x 430 x 265mm / 50" x 17" x 10"



Cable Crossover

SP-8513

- Cable Crossovers are very versatile and can allow multiple users simultaneously
- 1:2 ratio provides smaller changes in the resistance and extended cable travel for movement exercises
- Multi-grip pull-up handles on overhead connecting tube

	1
WEIGHT STACK	(15lbs x 13 pcs) x 2
MAX. USER WEIGHT	150kg / 330lb
PRODUCT WEIGHT	302kg / 666lb
CARTON DIMENSION CARTON A CARTON B CARTON C	2430 x 750 x 290mm / 96" x 30" x 11" 2430 x 750 x 290mm / 96" x 30" x 11" 2760 x 390 x 200mm / 109" x 15" x 8"



Smith Machine

SP-8518

- Bar is counter balanced to 10kg / 22lb for very low starting resistanc
- Vertical design accommodates most exercise and provides easier set-up
- Adjustable bar stops are easy to adjust in small increments for safety and confidence

PRODUCT DIMENSION	1351 x 2052 x 2342mm / 53" x 81" x 92"
MAX. USER WEIGHT	150kg / 330lb
PRODUCT WEIGHT	284kg / 626lb
CARTON DIMENSION CARTON A CARTON B	2310 x 1280 x 180mm / 91" x 50" x 7" 2310 x 1280 x 180mm / 91" x 50" x 7"





4 Stack Multi-Jungle

SP-9564

FEATURES

- · Adjustable Hi/Lo Pulley
- Triceps Pressdown
- Low Row
- Lat Pulldown

PRODUCT DIMENSION	3472 x 2218 x 2352mm / 137" x 87" x 93"
WEIGHT STACK(Total)	408kg / 900lb
Adjustable Pulley Station	15lb + 10lb x 9pcs + 15lb x 5pcs
Tricep Station	15lb + 10lb x 9pcs + 15lb x 5pcs
Lat Pull Station	15lb + 15lb x 5pcs + 20lb x 9pcs
Low Row Station	15lb + 15lb x 5pcs + 20lb x 9pcs
MAX. USER WEIGHT	150kg / 330lb
PRODUCT WEIGHT	789kg / 1739lb
CARTON DIMENSION	
CARTON A	2540 x 1420 x 320mm / 100" x 56" x 13"
CARTON B	940 x 490 x 200mm / 37" x 19" x 8"
CARTON C	1220 x 840 x 240mm / 48" x 33" x 9"
CARTON D	1620 x 1120 x 240mm / 64" x 44" x 9"
CARTON E	1910 x 580 x 120mm / 75" x 23" x 5"

Optional The incremental weight 5lb on each tower.



FEATURES

• Adjustable Hi/Lo Pulley x 2

• Triceps Pressdown

- Low Row
- Lat Pulldown
- Pull Up Bar

PRODUCT DIMENSION 5557 x 3386 x 2352mm / 219" x 133" x 5	
WEIGHT STACK(Total)	490kg / 1080lb
Adjustable Pulley Station	15lb + 10lb x 9pcs + 15lb x 5pcs
Tricep Station	15lb + 10lb x 9pcs + 15lb x 5pcs
Lat Pull Station	15lb + 15lb x 5pcs + 20lb x 9pcs
Low Row Station	15lb + 15lb x 5pcs + 20lb x 9pcs

15lb + 10lb x 9pcs + 15lb x 5pcs

Cross Cable Pulley Station

MAX. USER WEIGHT	150kg / 330lb 1015kg / 2238lb	
PRODUCT WEIGHT		
CARTON DIMENSION		
CARTON A	2540 x 1420 x 320mm / 100" x 56" x 13"	
CARTON B	940 x 490 x 200mm / 37" x 19" x 8"	
CARTON C	1220 x 840 x 240mm / 48" x 33" x 9"	
CARTON D	1620 x 1120 x 240mm / 64" x 44" x 9"	
CARTON E	2740 x 170 x 370mm / 108" x 7" x 15"	
CARTON F	2410 x 1020 x 220mm / 95" x 40" x 7"	
CARTON G	1910 x 580 x 120mm / 75" x 23" x 5"	
CARTON H	2020 x 580 x 110mm / 80" x 23" x 4"	

Optional The incremental weight 5lb on each tower.



FEATURES

• Adjustable Hi/Lo Pulley x 2

• Triceps Pressdown x 2

• Low Row x 2

• Lat Pulldown x 2

• Pull Up Bar

6714 x 3386 x 2352mm / 264" x 133" x 93" PRODUCT DIMENSION 816kg / 1800lb WEIGHT STACK(Total) Adjustable Pulley Station 15lb + 10lb x 9pcs + 15lb x 5pcs x 2 sides Tricep Station 15lb + 10lb x 9pcs + 15lb x 5pcs x 2 sides 15lb + 15lb x 5pcs + 20lb x 9pcs x 2 sides Lat Pull Station 15lb + 15lb x 5pcs + 20lb x 9pcs x 2 sides Low Row Station

MAX. USER WEIGHT	150kg / 330lb	
PRODUCT WEIGHT	1609kg / 3547lb	
CARTON DIMENSION		
CARTON A	(2540 x 1420 x 320mm) x 2 / (100" x 56" x 13") x 2	
CARTON B	(940 x 490 x 200mm) x 2 / (37" x 19" x 8") x 2	
CARTON C	(1220 x 840 x 240mm) x 2 / (48" x 33" x 9") x 2	
CARTON D	(1620 x 1120 x 240mm) x 2 / (63" x 44" x 9") x 2	
CARTON E	2740 x 170 x 370mm / 108" x 7" x 15"	
CARTON G	(1910 x 580 x 120mm) x 2 / (75" x 23" x 5")x2	

Optional The incremental weight 5lb on each tower.



FOLLOW US TO STAY TUNED









Spirit Commercial Fitness



spirit commercial fitness.com

LIVE YOUR LIFE WITH SPIRIT



© 2023 ALL RIGHTS RESERVED.