## **Odour Neutraliser**





## Product Usage Guide

## **Professional**





WARNING DANGER

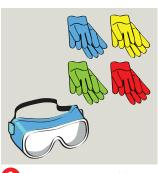
## **BA037-75**



**Health & Safety**Please refer to relevant
COSHH Safety Data Sheet





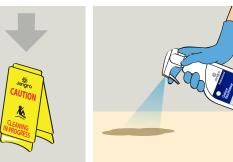








2 Place Safety



Spray the offending material to help neutralise the immediate odour.




Remove as much solid by dustpan and brush.



5 Blot urine/liquids with white paper towel.



6 Re-spray surface liberally.



7 Allow to overcome both malodour and its cause.



Remove Safety Signs.

