Cottage Garden

10" x 10" Finished

by Beverly McCullough

EXPRESSIONS HAND-DYES MATERIALS BY RILEY BLAKE DESIGNS

Snow White (Fabric 1) Salmon (Fabric 2) Light Teal (Fabric 3)

Expressions Hand-Dyes: Coral, Pink 2, Mandarin, Dijon, Pale Turquoise and Lemongrass (Fabric 4)

CONFETTI COTTON SOLIDS MATERIALS BY RILEY BLAKE DESIGNS

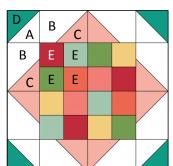
HST = HALF SQUARE TRIANGLE, SNF = STITCH AND FLIP

Riley White (Fabric 1) Apricot Blush (Fabric 2) Rain Forest (Fabric 3)

Confetti Cotton Solids: Lipstick, Jazzberry, Rouge, Honey, Seafoam and Basil (Fabric 4)



ADDITIONAL TOOLS NEEDED: BASIC SEWING SUPPLIES



CUTTING INSTRUCTIONS

Fabric 1:

- A (2) 3" squares
- B − (8) 2 ½" x 3 ½" rectangles

Fabric 2:

• C − (8) 2 ½" squares

Fabric 3:

• D – (2) 3" squares

Fabric 4:

• E – Cut (16) 2" squares total (Cut: (2) squares each from Coral/Lipstick and Mandarin/ Rouge, (3) squares each from Pink 2/Jazzberry, Dijon/Honey, Pale Turquoise/Seafoam and Lemongrass/Basil)

SEWING INSTRUCTIONS

- 1. Draw a diagonal line on the wrong side of (2) A squares.
- 2. Place (2) A squares with (2) D squares, right sides together. Sew a ¼" away from both sides of the drawn diagonal line on each set of squares. Cut along the drawn diagonal lines, making (4) A/D HST units. Trim HST units to 2 ½" x 2 ½" unfinished.









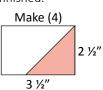


- 3. Draw a diagonal line on the wrong side of (8) C squares.
- 4. Place (1) C square onto the bottom right corner of (4) B - rectangles, right sides together. Reference diagrams for C square placement. Sew along the drawn diagonal lines. Trim excess corner fabric to a ¼". Press toward the corners. B/C SNF units should measure 3 ½" x 2 ½" unfinished.

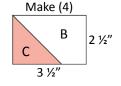




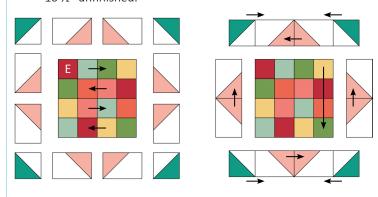


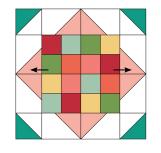


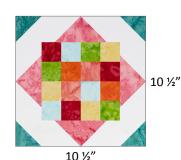
5. Repeat SNF techniques to make (4) mirror image B/C SNF units.



- 6. Arrange the HST units, SNF units and (16) E squares to form Block 1.
- 7. Sew the block together as shown. Arrows indicate pressing instructions. Once complete, Block 1 should measure 10 ½" x 10 ½" unfinished.







*Due to the hand-crafted nature of batiks, fabric may vary from images.

