

WHY CHOOSE US?

Choose Electa Mobility because we build superior electric-drive products. The first thing you'll notice when looking under the hood of our products is the simplicity in design. Instead of over-engineered component integrations, we use a straight-forward modular component design that reduces downtime and service costs. **We are a tier-1 provider.**

Choose us to join us in making history. We're the mobility division of Electa Motors, Inc., a Derek Automotive accelerator company. Derek Automotive is making history as the nation's first minority-owned electric vehicle manufacturer, and we're asking you to become a part of our growth story, by becoming a customer. Launched in 2019, we're already built our first SUV and electric van products, along with a line of eBikes, eScooters, and electric golf carts which are shown in the attached product brochures.

To learn more about us visit **electamotors.com**.

LEADING-EDGE TECHNOLOGY

Our company has a series of granted patents for a **parallel alternative charging system** (the **Proteus System**) that recharges the battery packs of our electric vehicles.

SUPERIOR SERVICE

Each customer is assigned to a service manager who coordinate's service technicians at your location or with a local service partner.

UPGRADES / CUSTOM UPFITTING

management systems on the market in a labeled and documented, easy

Our Proteus system is integrated with the best battery and battery

We are a tech company that make your wildest design wishes come true. We can modify and upfit your vehicles to suit your needs. **Just ask!**

FINANCING / LEASING

We have financing and leasing plans for consumers and businesses at very favorable rates and terms. Application is on our website, www.electamobility.club.

MINORITY-OWNED


SUPERIOR DESIGN

to learn and repair, modular design.

In addition to providing superior products and services we help corporations check a few other boxes while receiving outstanding value and service.













Electa | Derek Automotive Showroom Atlantic Station | 232 19th Street NW Suite 7130 Atlanta GA 30363



Blade

Classic Vespar styling is perfect for the most sophisticated urban commuter.

• \$6,999





Stylish

Classic Vespar styling is perfect for the most sophisticated urban commuter.

Tracking

We offer mobile app tracking & Scheduling.

Electric

Ride in style while doing your part to reduce your carbon footprint. Plus the fuel savings and quiet electric drive.

Power

This ebike is fast and powerful. Speeds up to 50 MPH keep you moving with traffic.

Model: Blade Motor: 4000W

Battery: (Lithium Ion) battery 72V 30AH Dimensions: (L) 5' 9" x (W) 2' 4" x (H) 3' 10"

Max speed: 62 mph Range: 60-70 miles Charging time: 4-6 hrs.

Weight: 209 lbs. (W/O Battery) 240 lbs. (W Battery)

Brakes: (F/R) Disk/Disk Wheels: (F/R) Aluminum Tire size: (F/R) 120/70/12 Seat Height 2' 8"







ZipLine L1 eBike

Zip from point A to point B, and all around town on this head-turning bike.

• \$3,460





Convenient

Quick recharging from standard 120 outlet.

Style & Fun

Same design as more expensive bikes. Multiple custom wrap options.

Electric Drivetrain

Quiet drive. Fuel savings. Reduce carbon footprint.

Powerful & Fast

Speeds up to 45 MPH. Perfect for around town transportation needs.

Model: ZipLine L1 eBike

Motor: 2000W

Battery: (Lead-Acid) 72V 32.2 AH (Upgradable to Lithium Ion)

Dimensions: (L) 5' 9" x (W)2' 6" x (H)3' 2"

Max speed: 35mph

(Battery upgrade increased max speed to 55 mph) Range: 40-50 miles (Range increases Battery upgrade)

Charging time: 3-5 hours

Weight: 175 lbs. (W/O Battery) 300 Lbs. (W Battery)

Brakes: (F/R) Disk/Disk Wheels: (F/R) Aluminum Tire size: (F/R) 120/70/12 Seat Height 2' 8"





eBiz Delivery Bike

Save on fuel and increase your profit margins with clean energy.

• \$6,360





Convenient

Bikes are much better for urban delivery.

Tracking

We offer mobile app tracking & Scheduling.

Electric

Quiet electric drive. Fuel savings. More profit.

Warm & Cold Case

Speeds up to 45 MPH. Perfect for around town transportation needs.

Model: eBiz Delivery Bike (With Balance Assist Feature)

Motor: 1500W

Battery: (Lead-Acid) 72V 32.2 AH (Upgradable to Lithium Ion)

Dimensions: (L) 6' 3" x (W)2' 4" x (H)4' 2"

Max speed: 35 mph

(Battery upgrade increased max speed to 40 mph)

Range: 30-40 miles (Range increases with Battery upgrade)

Charging time: 3-5 hours

Weight: 250 lbs. (W/O Battery) 325 Lbs. (W Battery)

Brakes: (F/R) Drum/Disk Wheels: (F/R) Aluminum

Tire size: (F/R) 3.50 x 10/ 3.00 x 8 (2 tires in rear)

Seat Height 2' 6"





Cruiser eBike

Why sacrifice style for convenience when you can have both?

\$3,850





Convenient

Quick recharging from standard 120 outlet.

Style & Fun

Classic style, storage under the seat, optional bluetooth speakers, and cup and phone folders.

Electric Drivetrain

Quiet drive. Fuel savings. Reduce your carbon footprint.

Powerful & Fast

Speeds up to 45 MPH. Perfect for around town transportation needs.

Model: Cruiser eBike Motor: 2000W

Battery: (Lead-Acid) 72V 32.2 AH (Upgradable to Lithium Ion)

Dimensions: (L) 6' 3" x (W)2' 4" x (H)4' 2"

Max speed: 35 mph

(Battery upgrade increased max speed to 45 mph)

Range: 30-40 miles (Range increases with Battery upgrade)

Charging time: 3-5 hours

Weight: 150 lbs. (W/O Battery) 225 Lbs. (W Battery)

Brakes: (F/R) Disk/Disk Wheels: (F/R) Aluminum Tire size: (F/R) 3.00 x 10 Seat Height 2' 5"







3 Wheel Sport

Comfort and style go hand in hand with this amazing bike.

• \$3,879



Model: 3 Wheel Sport

Motor: 500W (Upgradable to 1000W)

Battery: (Lead-Acid) 60V 20 AH (Upgradable to Lithium Ion)

Dimensions: (L) 5' 1" x (W)3' 6" x (H)5' 7"

Max speed: 25 mph (Battery upgrade increased max speed to 30 mph)

Range: 25-30- miles (Range increases with Battery upgrade)

Charging time: 3-5 hours

Weight: 220 lbs. (W/O Battery) 345 Lbs. (W Battery)

Brakes: (F/R) Disk/Disk Wheels: (F/R) Aluminum


Tire size: (F) 90/90-10 (R) 90/90-10 (2 tires in rear)

Seat Height 2' 5"









www.electamobility.club







Electa | Derek Automotive Showroom <u>Atlantic Station | 232 19th Street NW</u> <u>Suite 7130 Atlanta GA 30363</u>





GF1-8

DIMENSION(mm): 2800*1200*1800

RATED PASSENGERS: 4

MAX SPEED(km/h): 30KM/H

MINI TURNING RADIUS(m) ≤3M CLIMBING ABILITY: 20-30%

BRAKE DISTANCE(m):≤4M MAX MILEAGE(km): 45-50KM

MINI GROUND CLEARANCE(mm) ≥136 CURB WEIGHT(kg: 500

BATTERY LEAD ACID:60V83AH TRACTION MOTOR:60V 3KW AC

ASYNCHRONOUS MOTOR

Steering:Left

USA PLUG, 110/220V 50/60hz

Electa | Derek Automotive Showroom <u>Atlantic Station | 232 19th Street NW</u> Suite 7130 Atlanta GA 30363





GF1-4

DIMENSION(mm): 2800*1200*1800

RATED PASSENGERS: 4

MAX SPEED(km/h): 30KM/H

MINI TURNING RADIUS(m) ≤3M CLIMBING ABILITY: 20-30%

BRAKE DISTANCE(m):≤4M

MAX MILEAGE(km): 45-50KM

MINI GROUND CLEARANCE(mm) ≥136 CURB WEIGHT(kg: 500 BATTERY LEAD ACID:60V83AH TRACTION MOTOR:60V 3KW

AC ASYNCHRONOUS MOTOR

Steering:Left

USA PLUG, 110/220V 50/60hz

Electa | Derek Automotive Showroom Atlantic Station | 232 19th Street NW Suite 7130 Atlanta GA 30363





G2 CARGO DIMENSION(mm): 2800*1200*1800

RATED PASSENGERS: 4

MAX SPEED(km/h): 30KM/H

MINI TURNING RADIUS(m) ≤3M CLIMBING ABILITY: 20-30%

BRAKE DISTANCE(m):≤4M MAX MILEAGE(km): 45-50KM

MINI GROUND CLEARANCE(mm) ≥136 CURB WEIGHT(kg: 500

BATTERY LEAD ACID:60V83AH TRACTION MOTOR:60V 3KW

AC ASYNCHRONOUS MOTOR

Steering:Left

USA PLUG, 110/220V 50/60hz

Electa | Derek Automotive Showroom <u>Atlantic Station | 232 19th Street NW</u> Suite 7130 Atlanta GA 30363





GF1-6


PASSENGERS:6
MAX SPEED(km/h):30KM/H
MINI TURNING RADIUS(m) ≤3M CLIMBING ABILITY:2030% BRAKEDISTANCE(m) :≤4M
MAX MILEAGE(km):45-50KM
MINI GROUND CLEARANCE(mm) ≥136 CURB
WEIGHT(kg):550
BATTERY LEAD ACID60V83AH TRACTION MOTOR:60V
3.0kw AC ASYNCHRONOUS MOTOR

DIMENSION(mm):3500*1200*1800 RATED

Steering:Left USA PLUG, 110/220V 50/60hz

Electa | Derek Automotive Showroom <u>Atlantic Station | 232 19th Street NW</u> Suite 7130 Atlanta GA 30363





GF1-10

DIMENSION(mm):5100*1200*1800 RATED

PASSENGERS: 10

MAX SPEED(km/h):30km/h

MINI TURNING RADIUS(m) ≤5.6m CLIMBING

ABILITY:0.25 BRAKEDISTANCE(m) ≤5m

MAX MILEAGE(km)50-55KM

MINI GROUND CLEARANCE(mm):≥136 CURB

WEIGHT(kg):750

BATTERY LEAD ACID:72V100AH TRACTION MOTOR 72V

4kw AC ASYNCHRONOUS MOTOR

Steering:Left

USA PLUG, 110/220V 50/60hz

Electa | Derek Automotive Showroom Atlantic Station | 232 19th Street NW Suite 7130 Atlanta GA 30363





• \$19,520

electa

GC-14

DIMENSION(mm):5100*1500*2050mm RATED

PASSENGERS:14

MAX SPEED(km/h):30km/h

MINI TURNING RADIUS(m) ≤5.6m CLIMBING ABILITY:0.25

BRAKEDISTANCE(m) ≤5m

MAX MILEAGE(km)50-60KM

MINI GROUND CLEARANCE(mm):≥160 CURB

WEIGHT(kg):1100

BATTERY LEAD ACID:72V120AH TRACTION MOTOR 72V 5kw

AC ASYNCHRONOUS MOTOR

Steering:Left

USA PLUG, 110/220V 50/60hz

Electa | Derek Automotive Showroom <u>Atlantic Station | 232 19th Street NW</u> <u>Suite 7130 Atlanta GA 30363</u>